

## **Daily Clearing Analysis: Overview**

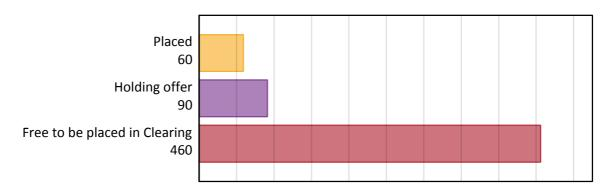
### B7 Nursing analysis at 00:05 on Tuesday 8 August 2017 (SQA results day)

#### AB.1 Nursing applicants by type and status from outside the EU, 2017 cycle

Nursing applicants at SQA results day. Applicants who applied to nursing but who are placed at, or holding offers solely to, non-B7 courses are not included.

Applicant type	Status	2017
Main scheme	Placed (Clearing)	0
	Placed (Adjustment)	0
	Placed (Firm)	50
	Placed (Insurance)	0
	Placed (Other)	10
	Holding offer	90
	Free to be placed in Clearing	460
Direct to Clearing	Placed (Direct to Clearing)	0
	Other (Direct to Clearing)	0
All applicants	Placed	60

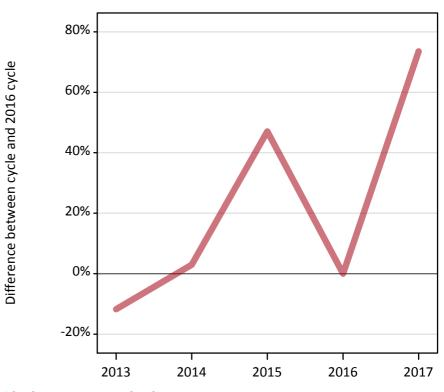
## AB.2 Summary of applicants who are placed or holding offers to nursing, or are free to be placed in Clearing, from outside the EU



#### AB.3 All placed applicants to nursing from outside the EU: SQA results day

All placed applicants to nursing: change relative to 2016 cycle totals

Placed



#### AB.4 All placed applicants to nursing from outside the EU: SQA results day

All placed applicants to nursing: applicants at SQA results day

Applicant type St	itatus	2013	2014	2015	2016	2017
All applicants P	Placed	30	40	50	30	60

#### AB.5 All placed applicants to nursing from outside the EU: SQA results day

All placed applicants to nursing: change relative to 2016 cycle totals

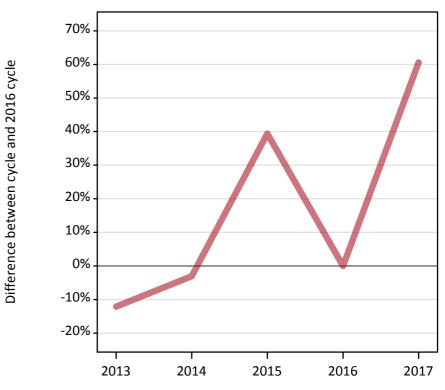
Applicant type	Status	2013	2014	2015	2016	2017
All applicants	Placed	-12%	3%	47%	0%	74%

Note: Percentage changes are not plotted for lines with, on average, fewer than 30 applicants per year. As a result, lines for some, or all, of the states may be missing.

#### AB.6 Placed main scheme applicants to nursing from outside the EU: SQA results day

Selected placed routes: change relative to 2016 cycle totals

Placed (Firm)
Placed (Insurance)



AB.7 Placed main scheme applicants to nursing from outside the EU: SQA results day All Main scheme placed routes (excluding Adjustment): applicants at SQA results day

Applicant type	Status	2013	2014	2015	2016	2017
Main scheme	Placed (Clearing)	0	0	0	0	0
	Placed (Firm)	30	30	50	30	50
	Placed (Insurance)	0	0	0	0	0
	Placed (Other)	0	0	0	0	10

### AB.8 Placed main scheme applicants to nursing from outside the EU: SQA results day

Selected placed routes: change relative to 2016 cycle totals

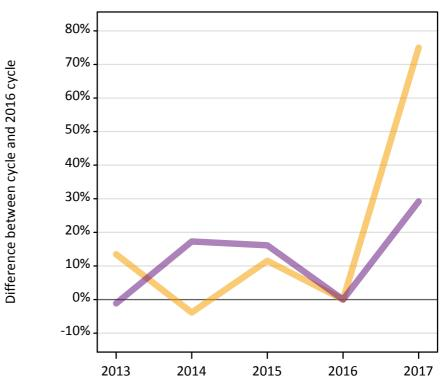
Applicant type	Status	2013	2014	2015	2016	2017
Main scheme	Placed (Firm)	-12%	-3%	39%	0%	61%
	Placed (Insurance)	0%	0%	0%	0%	0%

Note: Percentage changes are not plotted for lines with, on average, fewer than 30 applicants per year. As a result, lines for some, or all, of the states may be missing.

#### AB.9 Main scheme nursing applicants not currently placed from outside the EU: SQA results day

Applicants in unplaced states: change relative to 2016 cycle totals

Holding offer
Free to be placed in Clearing



**AB.10 Main scheme nursing applicants not currently placed from outside the EU: SQA results day** Applicants in unplaced states: applicants at SQA results day

Applicant type	Status	2013	2014	2015	2016	2017
Main scheme	Holding offer	60	50	60	50	90
	Free to be placed in Clearing	350	410	410	350	460

# **AB.11 Main scheme nursing applicants not currently placed from outside the EU: SQA results day** Applicants in unplaced states: change relative to 2016 cycle totals

Applicant type	Status	2013	2014	2015	2016	2017
Main scheme	Holding offer	13%	-4%	12%	0%	75%
	Free to be placed in Clearing	-1%	17%	16%	0%	29%

Note: Percentage changes are not plotted for lines with, on average, fewer than 30 applicants per year. As a result, lines for some, or all, of the states may be missing.