

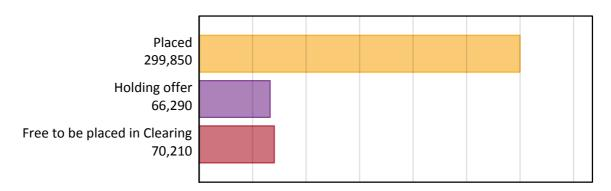
# **Daily Clearing Analysis: Overview**

# Analysis at 00:05 on Thursday 17 August 2017 (A level results day)

# A.1 Applicants by type and status from England, 2017 cycle

Applicant type	Status	2017
Main scheme	Placed (Clearing)	2,070
	Placed (Adjustment)	0
	Placed (Firm)	263,940
	Placed (Insurance)	22,360
	Placed (Other)	9,260
	Holding offer	66,290
	Free to be placed in Clearing	70,210
Direct to Clearing	Placed (Direct to Clearing)	2,230
	Other (Direct to Clearing)	6,080
All applicants	Placed	299,850

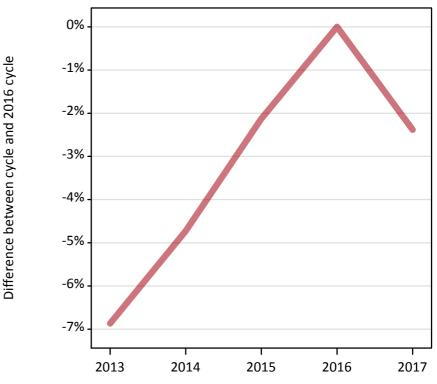
# A.2 Summary of applicants who are placed, holding offers or free to be placed in Clearing (England)



# A.3 All placed applicants from England: A level results day

All placed applicants: difference between cycle and 2016 cycle

Placed



# A.4 All placed applicants from England: A level results day

All placed applicants: applicants at A level results day

Applicant type	Status	2013	2014	2015	2016	2017
All applicants	Placed	286,070	292,650	300,630	307,170	299,850

# A.5 All placed applicants from England: A level results day

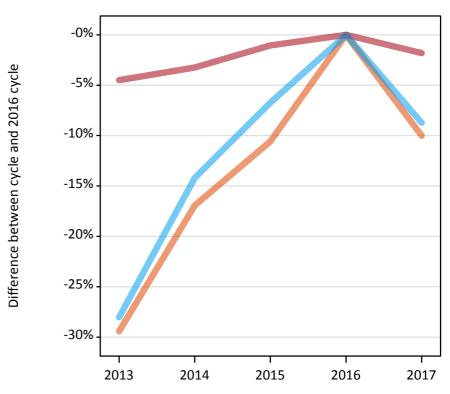
All placed applicants: difference between cycle and 2016 cycle

Applicant type	Status	2013	2014	2015	2016	2017
All applicants	Placed	-7%	-5%	-2%	0%	-2%

#### A.6 Placed main scheme applicants from England: A level results day

Selected placed routes: difference between cycle and 2016 cycle

Placed (Clearing)
Placed (Firm)
Placed (Insurance)



# A.7 Placed main scheme applicants from England: A level results day

All Main scheme placed routes (excluding Adjustment): applicants at A level results day

Applicant type	Status	2013	2014	2015	2016	2017
Main scheme	Placed (Clearing)	1,620	1,910	2,060	2,300	2,070
	Placed (Firm)	256,720	260,080	265,990	268,800	263,940
	Placed (Insurance)	17,630	21,020	22,840	24,490	22,360
	Placed (Other)	8,570	8,320	8,180	9,300	9,260

# A.8 Placed main scheme applicants from England: A level results day

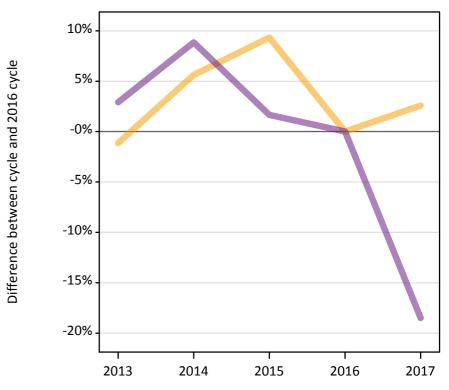
Selected placed routes: difference between cycle and 2016 cycle

Applicant type	Status	2013	2014	2015	2016	2017
Main scheme	Placed (Clearing)	-29%	-17%	-11%	0%	-10%
	Placed (Firm)	-4%	-3%	-1%	0%	-2%
	Placed (Insurance)	-28%	-14%	-7%	0%	-9%

#### A.12 Main scheme applicants not currently placed from England: A level results day

Applicants in unplaced states: difference between cycle and 2016 cycle

Holding offer
Free to be placed in Clearing



# A.13 Main scheme applicants not currently placed from England: A level results day

Applicants in unplaced states: applicants at A level results day

Applicant type	Status	2013	2014	2015	2016	2017
Main scheme	Holding offer	63,890	68,260	70,660	64,620	66,290
	Free to be placed in Clearing	88,650	93,760	87,570	86,140	70,210

# A.14 Main scheme applicants not currently placed from England: A level results day

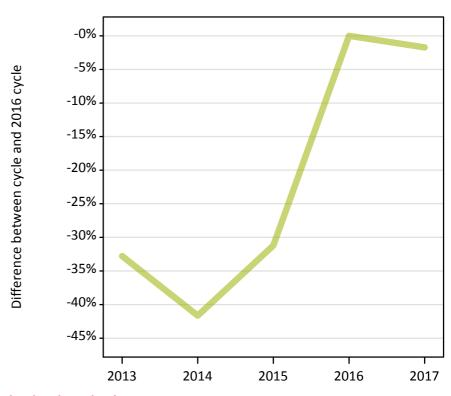
Applicants in unplaced states: difference between cycle and 2016 cycle

Applicant type	Status	2013	2014	2015	2016	2017
Main scheme	Holding offer	-1%	6%	9%	0%	3%
	Free to be placed in Clearing	3%	9%	2%	0%	-18%

# A.15 Direct to Clearing applicants from England: A level results day

Placed (Direct to Clearing): difference between cycle and 2016 cycle

Placed (Direct to Clearing)



# **A.16 Direct to Clearing applicants from England: A level results day** Direct to Clearing A level results day

Applicant type	Status	2013	2014	2015	2016	2017
Direct to Clearing	Placed (Direct to Clearing)	1,530	1,320	1,560	2,270	2,230
	Other (Direct to Clearing)	6,860	5,710	6,590	6,220	6,080

# A.17 Direct to Clearing applicants from England: A level results day

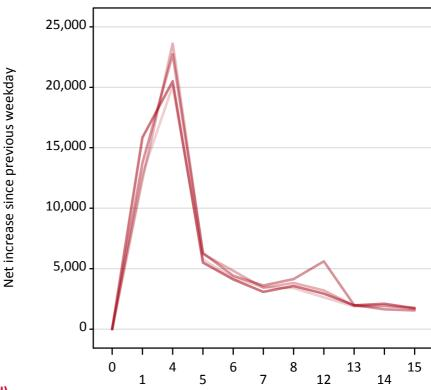
Placed (Direct to Clearing): difference between cycle and 2016 cycle

Applicant type	Status	2013	2014	2015	2016	2017
Direct to Clearing	Placed (Direct to Clearing)	-33%	-42%	-31%	0%	-2%

# A.18 All Placed: Daily net change (from England)

Net increase since previous weekday (2017 cycle up to A level results day)



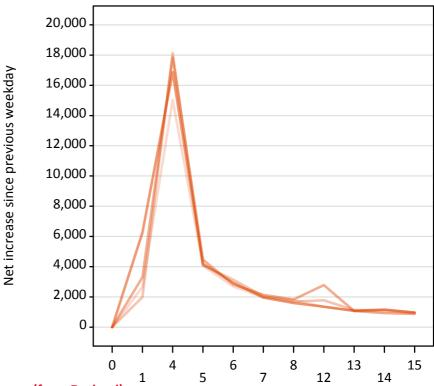


A.19 All Placed: Daily net change (from England)

Applicant status, days si	nce A level results day	2013	2014	2015	2016	2017
All Placed	0	0	0	0	0	0
	1	12,810	12,380	13,730	15,840	
	4	20,120	23,620	22,730	20,500	
	5	5,750	6,220	6,300	5,500	
	6	4,240	4,830	4,410	4,120	
	7	3,470	3,420	3,600	3,080	
	8	3,400	3,830	4,140	3,570	
	12	2,630	3,200	5,610	2,940	
	13	1,880	1,940	2,000	1,970	
	14	1,860	1,960	1,640	2,100	
	15	1,780	1,680	1,540	1,730	

# A.20 Placed through Clearing only: Daily net change (from England)





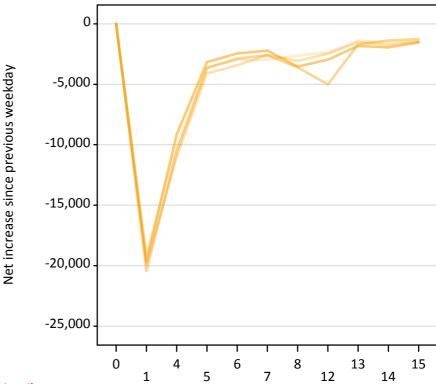
**A.21 Placed through Clearing only: Daily net change (from England)**Net increase since previous weekday (2017 cycle up to A level results day)

Applicant status, days since A lev	el results day	2013	2014	2015	2016	2017
Placed through Clearing only	0	0	0	0	0	0
	1	2,650	1,990	3,300	6,260	
	4	15,030	18,140	17,850	16,870	
	5	4,070	4,080	4,470	4,190	
	6	2,690	3,140	2,830	2,940	
	7	1,980	2,060	2,140	1,950	
	8	1,780	1,690	1,830	1,590	
	12	1,340	1,780	2,790	1,360	
	13	1,090	1,130	1,060	1,080	
	14	1,050	1,130	930	1,160	
	15	910	960	880	970	

# A.22 Holding Offer: Daily net change (from England)

Net increase since previous weekday (2017 cycle up to A level results day)



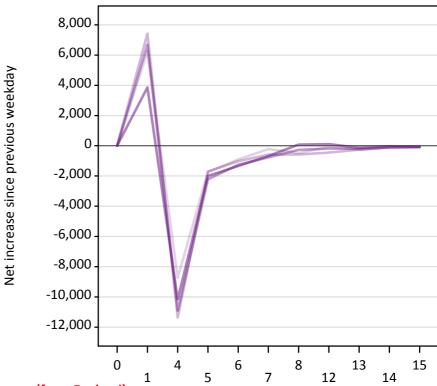


A.23 Holding Offer: Daily net change (from England)

Applicant status, days since A level results day		2013	2014	2015	2016	2017
Holding Offer	0	0	0	0	0	0
	1	-19,020	-19,850	-20,460	-19,620	
	4	-10,150	-11,010	-10,580	-9,160	
	5	-3,590	-4,110	-3,660	-3,160	
	6	-3,000	-3,430	-2,870	-2,450	
	7	-2,970	-2,570	-2,590	-2,210	
	8	-2,620	-3,070	-3,590	-3,540	
	12	-2,360	-2,470	-5,010	-2,970	
	13	-1,390	-1,530	-1,690	-1,830	
	14	-1,570	-1,760	-1,370	-1,950	
	15	-1,500	-1,470	-1,280	-1,530	

# A.24 Free to be placed in Clearing: Daily net change (from England)





A.25 Free to be placed in Clearing: Daily net change (from England)

Net increase since previous weekday (2017 cycle up to A level results day)

Applicant status, days since A level results day		2013	2014	2015	2016	2017
Free to be placed in Clearing	0	0	0	0	0	0
	1	6,240	7,420	6,690	3,860	
	4	-8,730	-11,360	-10,920	-10,160	
	5	-1,750	-1,700	-2,220	-2,000	
	6	-910	-1,020	-1,260	-1,340	
	7	-220	-590	-770	-680	
	8	-480	-580	-270	80	
	12	-70	-450	-190	110	
	13	-270	-260	-200	-130	
	14	-130	-100	-120	-20	
	15	-100	-100	-70	-70	