

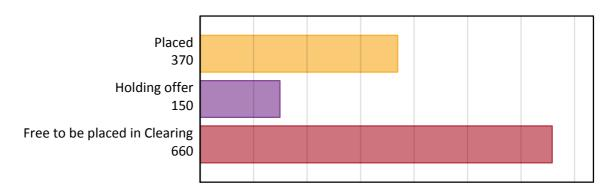
Daily Clearing Analysis: Overview

B7 Nursing analysis at 00:05 on Thursday 17 August 2017 (A level results day)

AB.1 Placed applicants to nursing from the EU - excluding UK, 2017 cycle

Applicant type	Status	2017
Main scheme	Placed (Clearing)	0
	Placed (Adjustment)	0
	Placed (Firm)	350
	Placed (Insurance)	0
	Placed (Other)	20
	Holding offer	150
	Free to be placed in Clearing	660
Direct to Clearing	Placed (Direct to Clearing)	0
	Other (Direct to Clearing)	0
All applicants	Placed	370

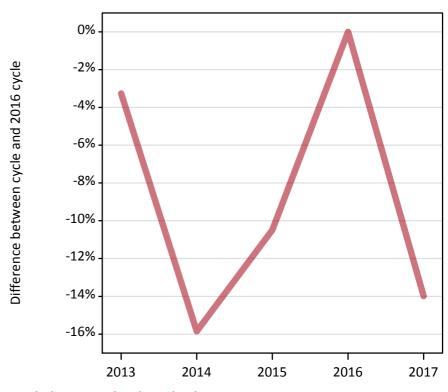
AB.2 Summary of nursing applicants who are placed, holding offers or free to be placed in Clearing (the EU - excluding UK)



AB.3 Placed applicants to nursing from the EU - excluding UK: A level results day

Placed applicants to nursing: difference between cycle and 2016 cycle

Placed



AB.4 Placed applicants to nursing from the EU - excluding UK: A level results day

Placed applicants to nursing: applicants at A level results day

Applicant type	Status	2013	2014	2015	2016	2017
All applicants	Placed	420	360	380	430	370

AB.5 Placed applicants to nursing from the EU - excluding UK: A level results day

Placed applicants to nursing: difference between cycle and 2016 cycle

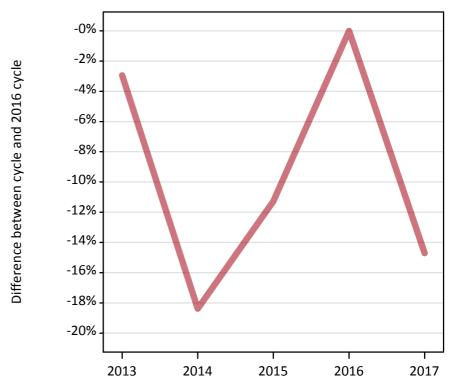
Applicant type	Status	2013	2014	2015	2016	2017
All applicants	Placed	-3%	-16%	-10%	0%	-14%

Note: Percentage changes are not plotted for lines with, on average, fewer than 30 applicants per year. As a result, lines for some, or all, of the states may be missing.

AB.6 Placed main scheme applicants to nursing from the EU - excluding UK: A level results day

Selected placed routes: difference between cycle and 2016 cycle

Placed (Clearing)
Placed (Firm)
Placed (Insurance)



AB.7 Placed main scheme applicants to nursing from the EU - excluding UK: A level results day All Main scheme placed routes (excluding Adjustment): applicants at A level results day

Applicant type	Status	2013	2014	2015	2016	2017
Main scheme	Placed (Clearing)	10	10	0	0	0
	Placed (Firm)	400	330	360	410	350
	Placed (Insurance)	0	10	0	0	0
	Placed (Other)	10	20	20	10	20

AB.8 Placed main scheme applicants to nursing from the EU - excluding UK: A level results day Selected placed routes: difference between cycle and 2016 cycle

Applicant type	Status	2013	2014	2015	2016	2017
Main scheme	Placed (Clearing)	25%	75%	0%	0%	-50%
	Placed (Firm)	-3%	-18%	-11%	0%	-15%
	Placed (Insurance)	-50%	50%	-50%	0%	-25%

Note: Percentage changes are not plotted for lines with, on average, fewer than 30 applicants per year. As a result, lines for some, or all, of the states may be missing.

AB.9 Main scheme applicants placed to nursing through adjustment: A level results day Placed through adjustment: difference between cycle and 2016 cycle
[Analysis on placed by adjustment available from 18 August 2017]
AB.10 Main scheme applicants placed to nursing through adjustment: A level results day
Placed through adjustment: applicants at A level results day [Analysis on placed by adjustment available from 18 August 2017]
AB.11 Main scheme applicants placed to nursing through adjustment: A level results day Placed through adjustment: difference between cycle and 2016 cycle
[Analysis on placed by adjustment available from 18 August 2017]
Note: Percentage changes are not plotted for lines with, on average, fewer than 30 applicants per year. As a result, lines for some, or all, of the states may be missing.

Daily Clearing Analysis: Overview (00:05 on Thursday 17 August 2017). **PLACED APPLICANTS TO B7 NURSING COURSES** UCAS Analysis and Research, published on Thursday 17 August 2017 at www.ucas.com

AB.12 Main scheme applicants to nursing not currently placed from the EU - excluding UK: A level results day

Applicants in unplaced states: difference between cycle and 2016 cycle

Holding offer
Free to be placed in Clearing



AB.13 Main scheme applicants to nursing not currently placed from the EU - excluding UK: A level results day Applicants in unplaced states: applicants at A level results day

Applicant type	Status	2013	2014	2015	2016	2017
Main scheme	Holding offer	200	150	170	190	150
	Free to be placed in Clearing	1,210	1,200	990	970	660

AB.14 Main scheme applicants to nursing not currently placed from the EU - excluding UK: A level results day Applicants in unplaced states: difference between cycle and 2016 cycle

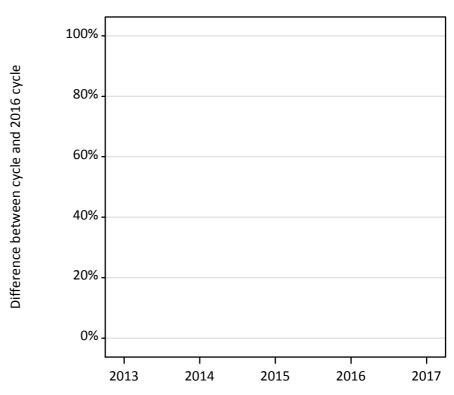
Applicant type	Status	2013	2014	2015	2016	2017
Main scheme	Holding offer	5%	-20%	-7%	0%	-20%
	Free to be placed in Clearing	25%	24%	2%	0%	-32%

Note: Percentage changes are not plotted for lines with, on average, fewer than 30 applicants per year. As a result, lines for some, or all, of the states may be missing.

AB.15 Direct to Clearing applicants from the EU - excluding UK: A level results day

Placed (Direct to Clearing): difference between cycle and 2016 cycle

Placed (Direct to Clearing)



AB.16 Direct to Clearing applicants from the EU - excluding UK: A level results day Direct to Clearing A level results day

Applicant type	Status	2013	2014	2015	2016	2017
Direct to Clearing	Placed (Direct to Clearing)	0	0	0	0	0
	Other (Direct to Clearing)	0	10	0	0	0

AB.17 Direct to Clearing applicants from the EU - excluding UK: A level results day

Placed (Direct to Clearing): difference between cycle and 2016 cycle

Applicant type Status	2013	2014	2015	2016	2017
Direct to Clearing Placed (Direct	ect to Clearing) 0%	0%	0%	0%	0%

Note: Percentage changes are not plotted for lines with, on average, fewer than 30 applicants per year. As a result, lines for some, or all, of the states may be missing.