

Daily Clearing Analysis: Overview

B7 Nursing analysis at 00:05 on Thursday 17 August 2017 (A level results day)

AB.1 Placed applicants to nursing from England, 2017 cycle

Applicant type	Status	2017
Main scheme	Placed (Clearing)	200
	Placed (Adjustment)	0
	Placed (Firm)	14,880
	Placed (Insurance)	250
	Placed (Other)	710
	Holding offer	6,090
	Free to be placed in Clearing	13,690
Direct to Clearing	Placed (Direct to Clearing)	70
	Other (Direct to Clearing)	200
All applicants	Placed	16,100

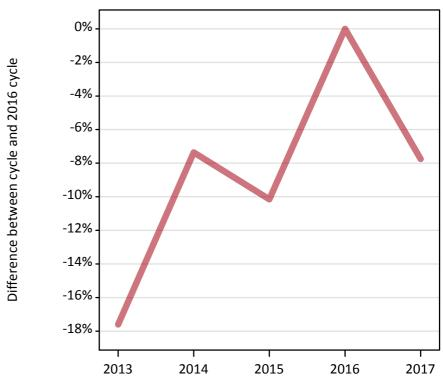
AB.2 Summary of nursing applicants who are placed, holding offers or free to be placed in Clearing (England)



AB.3 Placed applicants to nursing from England: A level results day

Placed applicants to nursing: difference between cycle and 2016 cycle

Placed



AB.4 Placed applicants to nursing from England: A level results day

Placed applicants to nursing: applicants at A level results day

Applicant type St	tatus	2013	2014	2015	2016	2017
All applicants Pla	laced	14,380	16,170	15,680	17,460	16,100

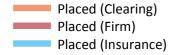
AB.5 Placed applicants to nursing from England: A level results day

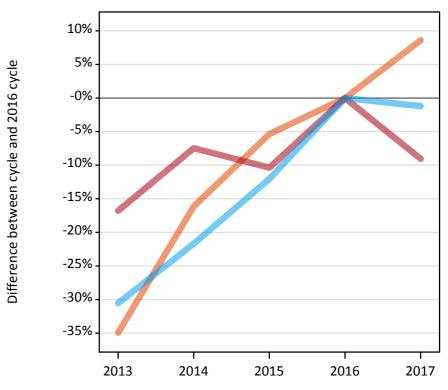
Placed applicants to nursing: difference between cycle and 2016 cycle

Applicant type	Status	2013	2014	2015	2016	2017
All applicants	Placed	-18%	-7%	-10%	0%	-8%

AB.6 Placed main scheme applicants to nursing from England: A level results day

Selected placed routes: difference between cycle and 2016 cycle





AB.7 Placed main scheme applicants to nursing from England: A level results day All Main scheme placed routes (excluding Adjustment): applicants at A level results day

Applicant type	Status	2013	2014	2015	2016	2017
Main scheme	Placed (Clearing)	120	160	180	190	200
	Placed (Firm)	13,620	15,140	14,660	16,360	14,880
	Placed (Insurance)	170	200	220	250	250
	Placed (Other)	440	670	600	630	710

AB.8 Placed main scheme applicants to nursing from England: A level results day

Selected placed routes: difference between cycle and 2016 cycle

Applicant type	Status	2013	2014	2015	2016	2017
Main scheme	Placed (Clearing)	-35%	-16%	-5%	0%	9%
	Placed (Firm)	-17%	-7%	-10%	0%	-9%
	Placed (Insurance)	-31%	-22%	-12%	0%	-1%

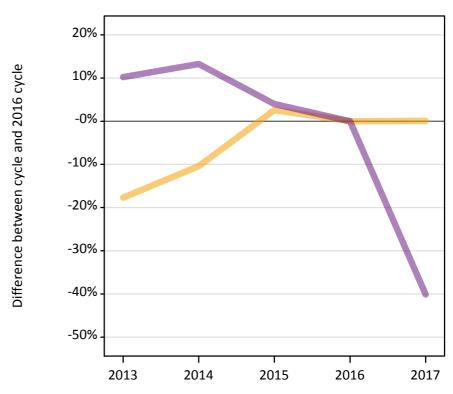
AB.9 Main scheme applicants placed to nursing through adjustment: A level results day Placed through adjustment: difference between cycle and 2016 cycle
[Analysis on placed by adjustment available from 18 August 2017]
AB.10 Main scheme applicants placed to nursing through adjustment: A level results day Placed through adjustment: applicants at A level results day
[Analysis on placed by adjustment available from 18 August 2017]
AB.11 Main scheme applicants placed to nursing through adjustment: A level results day Placed through adjustment: difference between cycle and 2016 cycle
[Analysis on placed by adjustment available from 18 August 2017]
Note: Percentage changes are not plotted for lines with, on average, fewer than 30 applicants per year. As a result, lines for some, or all, of the states may be missing.

Daily Clearing Analysis: Overview (00:05 on Thursday 17 August 2017). **PLACED APPLICANTS TO B7 NURSING COURSES** UCAS Analysis and Research, published on Thursday 17 August 2017 at www.ucas.com

AB.12 Main scheme applicants to nursing not currently placed from England: A level results day

Applicants in unplaced states: difference between cycle and 2016 cycle

Holding offer
Free to be placed in Clearing



AB.13 Main scheme applicants to nursing not currently placed from England: A level results day Applicants in unplaced states: applicants at A level results day

Applicant type Status 2013 2014 2015 2016 2017 Main scheme Holding offer 5,010 5,450 6,240 6,080 6,090 Free to be placed in Clearing 25,190 25,880 23,770 22,850 13,690

AB.14 Main scheme applicants to nursing not currently placed from England: A level results day

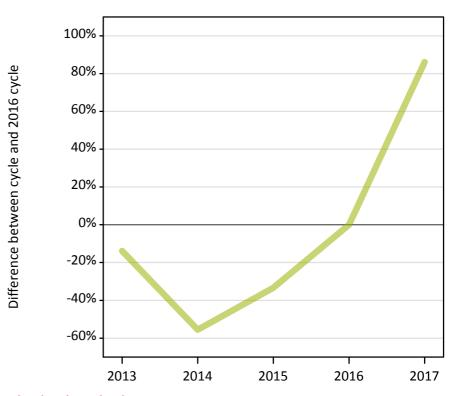
Applicants in unplaced states: difference between cycle and 2016 cycle

Applicant type	Status	2013	2014	2015	2016	2017
Main scheme	Holding offer	-18%	-10%	3%	0%	0%
	Free to be placed in Clearing	10%	13%	4%	0%	-40%

AB.15 Direct to Clearing applicants from England: A level results day

Placed (Direct to Clearing): difference between cycle and 2016 cycle

Placed (Direct to Clearing)



AB.16 Direct to Clearing applicants from England: A level results day Direct to Clearing A level results day

Applicant type	Status	2013	2014	2015	2016	2017
Direct to Clearing	Placed (Direct to Clearing)	30	20	20	40	70
	Other (Direct to Clearing)	100	80	110	130	200

AB.17 Direct to Clearing applicants from England: A level results day

Placed (Direct to Clearing): difference between cycle and 2016 cycle

Applicant type Status	2013	2014	2015	2016	2017
Direct to Clearing Placed (Direct	to Clearing) -14%	-56%	-33%	0%	86%