

# **Daily Clearing Analysis: Overview**

### B7 Nursing analysis at 00:05 on Thursday 17 August 2017 (A level results day)

#### AB.1 Placed applicants to nursing from Wales, 2017 cycle

Applicant type	Status	2017
Main scheme	Placed (Clearing)	10
	Placed (Adjustment)	0
	Placed (Firm)	1,160
	Placed (Insurance)	10
	Placed (Other)	50
	Holding offer	520
	Free to be placed in Clearing	910
Direct to Clearing	Placed (Direct to Clearing)	10
	Other (Direct to Clearing)	20
All applicants	Placed	1,220

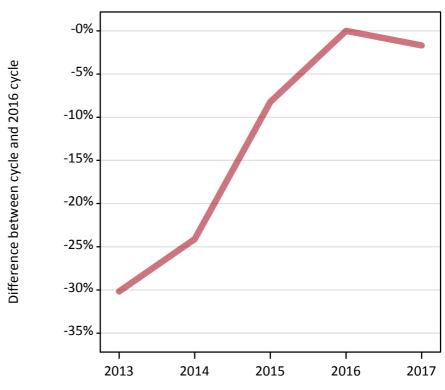
#### AB.2 Summary of nursing applicants who are placed, holding offers or free to be placed in Clearing ( Wales )



#### AB.3 Placed applicants to nursing from Wales: A level results day

Placed applicants to nursing: difference between cycle and 2016 cycle

Placed



### AB.4 Placed applicants to nursing from Wales: A level results day

Placed applicants to nursing: applicants at A level results day

Applicant type	Status	2013	2014	2015	2016	2017
All applicants	Placed	870	940	1,140	1,240	1,220

#### AB.5 Placed applicants to nursing from Wales: A level results day

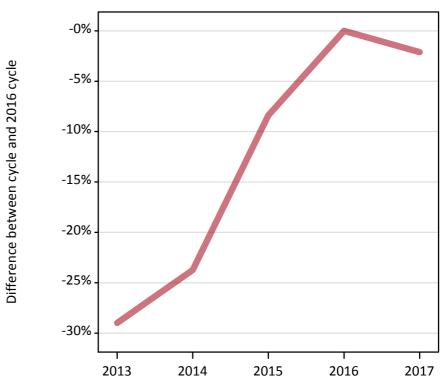
Placed applicants to nursing: difference between cycle and 2016 cycle

Applicant type	Status	2013	2014	2015	2016	2017
All applicants	Placed	-30%	-24%	-8%	0%	-2%

#### AB.6 Placed main scheme applicants to nursing from Wales: A level results day

Selected placed routes: difference between cycle and 2016 cycle

Placed (Clearing)
Placed (Firm)
Placed (Insurance)



AB.7 Placed main scheme applicants to nursing from Wales: A level results day All Main scheme placed routes (excluding Adjustment): applicants at A level results day

Applicant type	Status	2013	2014	2015	2016	2017
Main scheme	Placed (Clearing)	10	10	10	10	10
	Placed (Firm)	840	900	1,080	1,180	1,160
	Placed (Insurance)	0	10	10	10	10
	Placed (Other)	20	20	30	40	50

### AB.8 Placed main scheme applicants to nursing from Wales: A level results day

Selected placed routes: difference between cycle and 2016 cycle

Applicant type	Status	2013	2014	2015	2016	2017
Main scheme	Placed (Clearing)	0%	86%	43%	0%	14%
	Placed (Firm)	-29%	-24%	-8%	0%	-2%
	Placed (Insurance)	-69%	-31%	-15%	0%	-54%

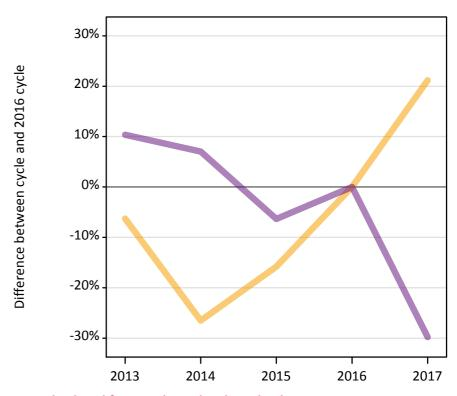
AB.9 Main scheme applicants placed to nursing through adjustment: A level results day Placed through adjustment: difference between cycle and 2016 cycle
[Analysis on placed by adjustment available from 18 August 2017]
AB.10 Main scheme applicants placed to nursing through adjustment: A level results day Placed through adjustment: applicants at A level results day
[Analysis on placed by adjustment available from 18 August 2017]
AB.11 Main scheme applicants placed to nursing through adjustment: A level results day Placed through adjustment: difference between cycle and 2016 cycle
[Analysis on placed by adjustment available from 18 August 2017]
Note: Percentage changes are not plotted for lines with, on average, fewer than 30 applicants per year. As a result, lines for some, or all, of the states may be missing.

Daily Clearing Analysis: Overview (00:05 on Thursday 17 August 2017). \*\*PLACED APPLICANTS TO B7 NURSING COURSES\*\* UCAS Analysis and Research, published on Thursday 17 August 2017 at www.ucas.com

#### AB.12 Main scheme applicants to nursing not currently placed from Wales: A level results day

Applicants in unplaced states: difference between cycle and 2016 cycle

Holding offer
Free to be placed in Clearing



**AB.13** Main scheme applicants to nursing not currently placed from Wales: A level results day Applicants in unplaced states: applicants at A level results day

Applicant type	Status	2013	2014	2015	2016	2017
Main scheme	Holding offer	400	320	360	430	520
	Free to be placed in Clearing	1,430	1,380	1,210	1,290	910

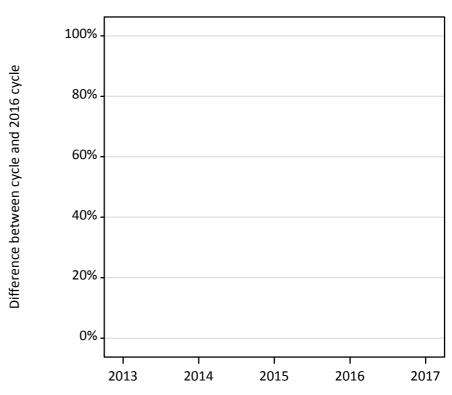
# **AB.14 Main scheme applicants to nursing not currently placed from Wales: A level results day** Applicants in unplaced states: difference between cycle and 2016 cycle

Applicant type	Status	2013	2014	2015	2016	2017
Main scheme	Holding offer	-6%	-27%	-16%	0%	21%
	Free to be placed in Clearing	10%	7%	-6%	0%	-30%

#### AB.15 Direct to Clearing applicants from Wales: A level results day

Placed (Direct to Clearing): difference between cycle and 2016 cycle

Placed (Direct to Clearing)



## **AB.16 Direct to Clearing applicants from Wales: A level results day** Direct to Clearing A level results day

Applicant type 2013 2014 2015 2016 2017 Status Placed (Direct to Clearing) 0 0 **Direct to Clearing** 10 0 10 Other (Direct to Clearing) 0 0 0 10 20

#### AB.17 Direct to Clearing applicants from Wales: A level results day

Placed (Direct to Clearing): difference between cycle and 2016 cycle

Applicant type Status	<b>2</b> 013	2014	2015	2016	2017
Direct to Clearing Placed (Direct t	o Clearing) -50%	-50%	150%	0%	150%