

Daily Clearing Analysis: Overview

B7 Nursing analysis at 00:05 on Friday 18 August 2017 (1 day after A level results day)

AB.1 Placed applicants to nursing from Northern Ireland, 2017 cycle

Applicant type	Status	2017
Main scheme	Placed (Clearing)	20
	Placed (Adjustment)	0
	Placed (Firm)	870
	Placed (Insurance)	20
	Placed (Other)	20
	Holding offer	110
	Free to be placed in Clearing	1,200
Direct to Clearing	Placed (Direct to Clearing)	0
	Other (Direct to Clearing)	0
All applicants	Placed	930

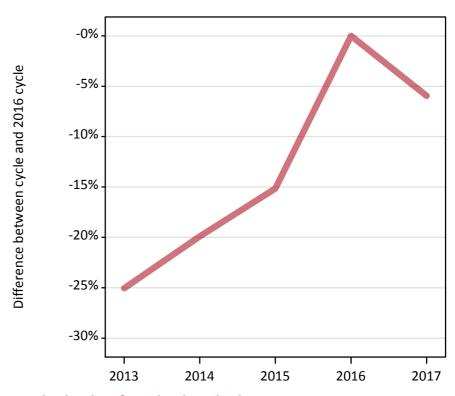
AB.2 Summary of nursing applicants who are placed, holding offers or free to be placed in Clearing (Northern Ireland)



AB.3 Placed applicants to nursing from Northern Ireland: 1 day after A level results day

Placed applicants to nursing: difference between cycle and 2016 cycle

Placed



AB.4 Placed applicants to nursing from Northern Ireland: 1 day after A level results day

Placed applicants to nursing: applicants at 1 day after A level results day

Applicant type	Status	2013	2014	2015	2016	2017
All applicants	Placed	740	790	840	990	930

AB.5 Placed applicants to nursing from Northern Ireland: 1 day after A level results day

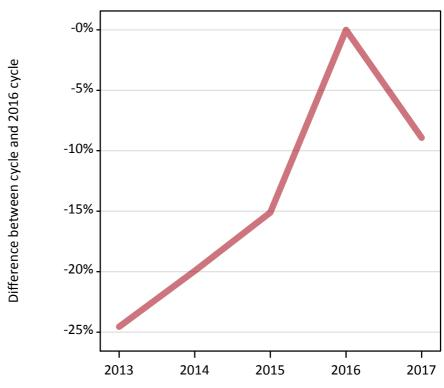
Placed applicants to nursing: difference between cycle and 2016 cycle

Applicant type	Status	2013	2014	2015	2016	2017
All applicants	Placed	-25%	-20%	-15%	0%	-6%

AB.6 Placed main scheme applicants to nursing from Northern Ireland: 1 day after A level results day

Selected placed routes: difference between cycle and 2016 cycle

Placed (Clearing)
Placed (Firm)
Placed (Insurance)



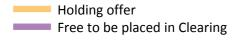
AB.7 Placed main scheme applicants to nursing from Northern Ireland: 1 day after A level results day All Main scheme placed routes (excluding Adjustment): applicants at 1 day after A level results day

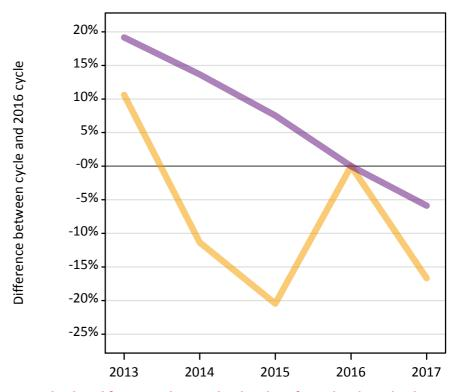
Applicant type	Status	2013	2014	2015	2016	2017
Main scheme	Placed (Clearing)	0	0	0	10	20
	Placed (Firm)	720	760	810	950	870
	Placed (Insurance)	10	20	20	30	20
	Placed (Other)	10	10	10	0	20

AB.8 Placed main scheme applicants to nursing from Northern Ireland: 1 day after A level results day Selected placed routes: difference between cycle and 2016 cycle

Applicant type	Status	2013	2014	2015	2016	2017
Main scheme	Placed (Clearing)	-43%	-71%	-71%	0%	229%
	Placed (Firm)	-25%	-20%	-15%	0%	-9%
	Placed (Insurance)	-54%	-19%	-23%	0%	-12%

	applicants placed to nursing througustment: difference between cycle a		lay after A le	vel results da	ny	
Placed through adj	ustment: difference between cycle a	and 2016 cycle				
[This chart not	part of this report]					
AB.10 Main schem	e applicants placed to nursing thro	ugh adjustment: 1	day after A I	evel results d	lay	
	ustment: applicants at 1 day after A	_ =	•		•	
Applicant type	Status	2013	2014	2015	2016	2017
Main scheme	Placed (Adjustment)	0	0	0	0	0
	e applicants placed to nursing throustment: difference between cycle a		day after A l	evel results d	lay	
Tideed till edgir daj	astinenti amerence settreen oyale t	an a 2 010 0 , 010				
[This table is n	ot part of this report]					





AB.13 Main scheme applicants to nursing not currently placed from Northern Ireland: 1 day after A level results day Applicants in unplaced states: applicants at 1 day after A level results day

Applicant type	Status	2013	2014	2015	2016	2017
Main scheme	Holding offer	150	120	110	130	110
	Free to be placed in Clearing	1,520	1,450	1,370	1,270	1,200

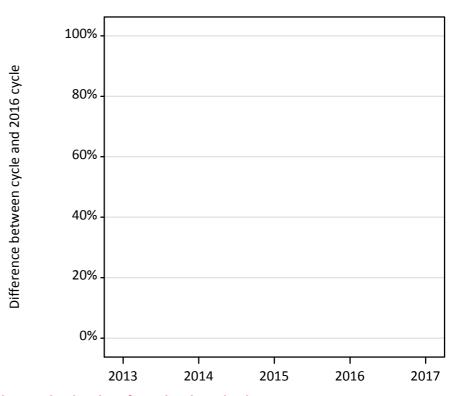
AB.14 Main scheme applicants to nursing not currently placed from Northern Ireland: 1 day after A level results day Applicants in unplaced states: difference between cycle and 2016 cycle

Applicant type	Status	2013	2014	2015	2016	2017
Main scheme	Holding offer	11%	-11%	-20%	0%	-17%
	Free to be placed in Clearing	19%	14%	8%	0%	-6%

AB.15 Direct to Clearing applicants from Northern Ireland: 1 day after A level results day

Placed (Direct to Clearing): difference between cycle and 2016 cycle

Placed (Direct to Clearing)



AB.16 Direct to Clearing applicants from Northern Ireland: 1 day after A level results day Direct to Clearing 1 day after A level results day

Applicant type	Status	2013	2014	2015	2016	2017
Direct to Clearing	Placed (Direct to Clearing)	0	0	0	0	0
	Other (Direct to Clearing)	0	0	0	0	0

AB.17 Direct to Clearing applicants from Northern Ireland: 1 day after A level results day

Placed (Direct to Clearing): difference between cycle and 2016 cycle

Applicant type Status	201:	2014	2015	2016	2017
Direct to Clearing Placed (D	irect to Clearing) 09	6 0%	0%	0%	0%