

# **Daily Clearing Analysis: Overview**

B7 Nursing analysis at 00:05 on Tuesday 22 August 2017 (5 days after A level results day)

### AB.1 Placed applicants to nursing from Northern Ireland, 2017 cycle

Applicant type	Status	2017
Main scheme	Placed (Clearing)	70
	Placed (Adjustment)	10
	Placed (Firm)	870
	Placed (Insurance)	30
	Placed (Other)	20
	Holding offer	90
	Free to be placed in Clearing	1,160
Direct to Clearing	Placed (Direct to Clearing)	0
	Other (Direct to Clearing)	0
All applicants	Placed	980

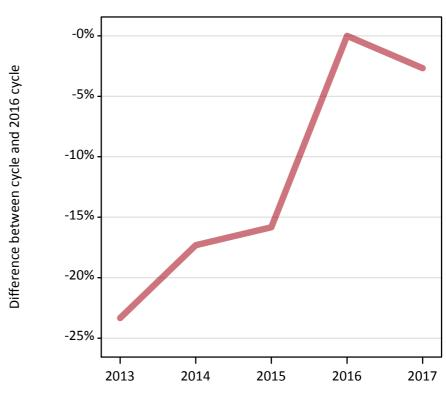
### AB.2 Summary of nursing applicants who are placed, holding offers or free to be placed in Clearing (Northern Ireland)



#### AB.3 Placed applicants to nursing from Northern Ireland: 5 days after A level results day

Placed applicants to nursing: difference between cycle and 2016 cycle

Placed



AB.4 Placed applicants to nursing from Northern Ireland: 5 days after A level results day

Placed applicants to nursing: applicants at 5 days after A level results day

Applicant type	Status	2013	2014	2015	2016	2017
All applicants	Placed	780	840	850	1,010	980

#### AB.5 Placed applicants to nursing from Northern Ireland: 5 days after A level results day

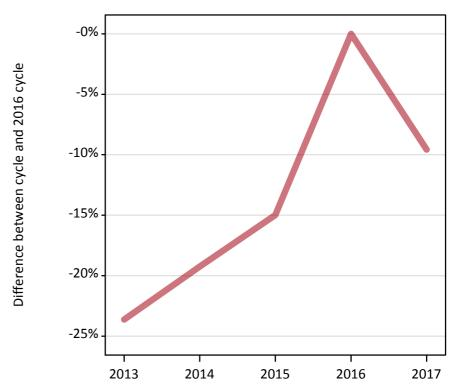
Placed applicants to nursing: difference between cycle and 2016 cycle

Applicant type	Status	2013	2014	2015	2016	2017
All applicants	Placed	-23%	-17%	-16%	0%	-3%

## AB.6 Placed main scheme applicants to nursing from Northern Ireland: 5 days after A level results day

Selected placed routes: difference between cycle and 2016 cycle





AB.7 Placed main scheme applicants to nursing from Northern Ireland: 5 days after A level results day All Main scheme placed routes (excluding Adjustment): applicants at 5 days after A level results day

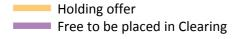
Applicant type	Status	2013	2014	2015	2016	2017
Main scheme	Placed (Clearing)	20	30	10	20	70
	Placed (Firm)	730	780	820	960	870
	Placed (Insurance)	10	20	20	30	30
	Placed (Other)	10	10	10	0	20

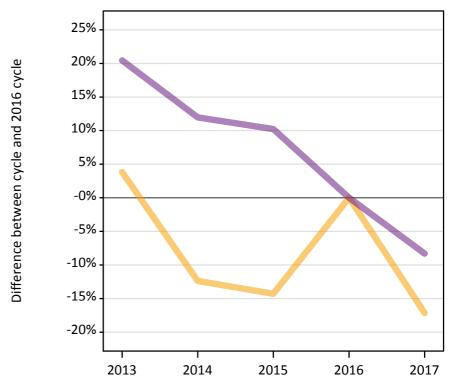
## AB.8 Placed main scheme applicants to nursing from Northern Ireland: 5 days after A level results day Selected placed routes: difference between cycle and 2016 cycle

Applicant type	Status	2013	2014	2015	2016	2017
Main scheme	Placed (Clearing)	28%	61%	-61%	0%	261%
	Placed (Firm)	-24%	-19%	-15%	0%	-10%
	Placed (Insurance)	-54%	-18%	-36%	0%	-4%

	applicants placed to nursing througustment: difference between cycle a	= -	lays after A l	evel results d	lay	
FTh: about a start	word of the new ord?					
[ I nis chart not	part of this report]					
	e applicants placed to nursing throustment: applicants at 5 days after A		days after A	level results	day	
Applicant type	Status	2013	2014	2015	2016	2017
Main scheme	Placed (Adjustment)	0	0	0	0	10
	e applicants placed to nursing throustment: difference between cycle a		days after A	level results	day	
[This table is n	ot part of this report]					

## AB.12 Main scheme applicants to nursing not currently placed from Northern Ireland: 5 days after A level results day Applicants in unplaced states: difference between cycle and 2016 cycle





**AB.13 Main scheme applicants to nursing not currently placed from Northern Ireland: 5 days after A level results day** Applicants in unplaced states: applicants at 5 days after A level results day

Applicant type	Status	2013	2014	2015	2016	2017
Main scheme	Holding offer	110	90	90	110	90
	Free to be placed in Clearing	1,520	1,410	1,390	1,260	1,160

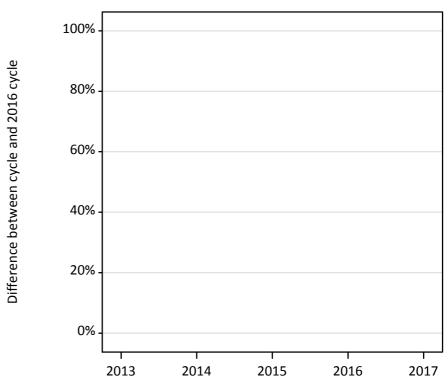
# **AB.14 Main scheme applicants to nursing not currently placed from Northern Ireland: 5 days after A level results day** Applicants in unplaced states: difference between cycle and 2016 cycle

Applicant type	Status	2013	2014	2015	2016	2017
Main scheme	Holding offer	4%	-12%	-14%	0%	-17%
	Free to be placed in Clearing	20%	12%	10%	0%	-8%

#### AB.15 Direct to Clearing applicants from Northern Ireland: 5 days after A level results day

Placed (Direct to Clearing): difference between cycle and 2016 cycle

Placed (Direct to Clearing)



## **AB.16 Direct to Clearing applicants from Northern Ireland: 5 days after A level results day** Direct to Clearing 5 days after A level results day

Applicant type	Status	2013	2014	2015	2016	2017
Direct to Clearing	Placed (Direct to Clearing)	0	0	0	0	0
	Other (Direct to Clearing)	0	0	0	0	0

### AB.17 Direct to Clearing applicants from Northern Ireland: 5 days after A level results day

Placed (Direct to Clearing): difference between cycle and 2016 cycle

Applicant type Status	201:	2014	2015	2016	2017
Direct to Clearing Placed (D	irect to Clearing) 09	6 0%	0%	0%	0%