

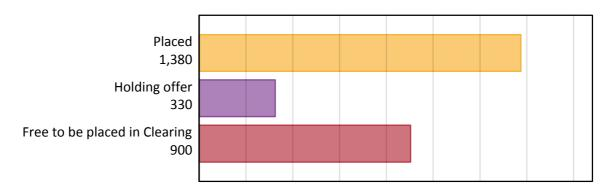
# **Daily Clearing Analysis: Overview**

B7 Nursing analysis at 00:05 on Tuesday 22 August 2017 (5 days after A level results day)

### AB.1 Placed applicants to nursing from Wales, 2017 cycle

Applicant type	Status	2017
Main scheme	Placed (Clearing)	40
	Placed (Adjustment)	0
	Placed (Firm)	1,270
	Placed (Insurance)	10
	Placed (Other)	50
	Holding offer	330
	Free to be placed in Clearing	900
Direct to Clearing	Placed (Direct to Clearing)	10
	Other (Direct to Clearing)	30
All applicants	Placed	1,380

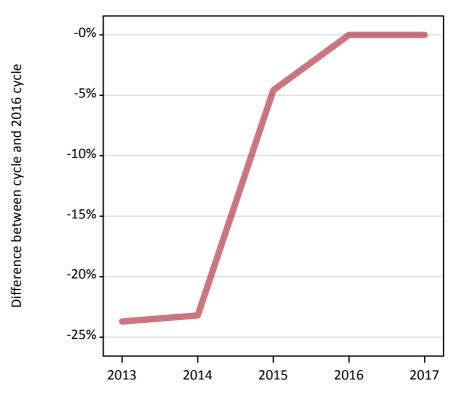
### AB.2 Summary of nursing applicants who are placed, holding offers or free to be placed in Clearing ( Wales )



#### AB.3 Placed applicants to nursing from Wales: 5 days after A level results day

Placed applicants to nursing: difference between cycle and 2016 cycle

Placed



**AB.4 Placed applicants to nursing from Wales: 5 days after A level results day** Placed applicants to nursing: applicants at 5 days after A level results day

Applicant type	Status	2013	2014	2015	2016	2017
All applicants	Placed	1,050	1,060	1,310	1,380	1,380

## AB.5 Placed applicants to nursing from Wales: 5 days after A level results day

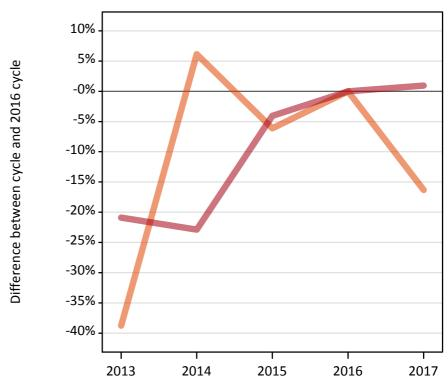
Placed applicants to nursing: difference between cycle and 2016 cycle

Applicant type	Status	2013	2014	2015	2016	2017
All applicants	Placed	-24%	-23%	-5%	0%	0%

### AB.6 Placed main scheme applicants to nursing from Wales: 5 days after A level results day

Selected placed routes: difference between cycle and 2016 cycle

Placed (Clearing)
Placed (Firm)
Placed (Insurance)



AB.7 Placed main scheme applicants to nursing from Wales: 5 days after A level results day
All Main scheme placed routes (excluding Adjustment): applicants at 5 days after A level results day

Applicant type	Status	2013	2014	2015	2016	2017
Main scheme	Placed (Clearing)	30	50	50	50	40
	Placed (Firm)	990	970	1,200	1,250	1,270
	Placed (Insurance)	10	20	20	20	10
	Placed (Other)	20	20	30	40	50

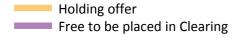
# AB.8 Placed main scheme applicants to nursing from Wales: 5 days after A level results day Selected placed routes: difference between cycle and 2016 cycle

Applicant type	Status	2013	2014	2015	2016	2017
Main scheme	Placed (Clearing)	-39%	6%	-6%	0%	-16%
	Placed (Firm)	-21%	-23%	-4%	0%	1%
	Placed (Insurance)	-70%	-30%	-4%	0%	-39%

	justment: difference between cycle a	•	idys diter A i	everresuits (	ıay	
[This chart not	t part of this report]					
[TTIIS CHAIC HO	part of time reports					
	ne applicants placed to nursing through the placed through the p		days after A	level results	day	
Applicant type	Status	2013	2014	2015	2016	2017
Main scheme	Placed (Adjustment)	0	0	0	0	0
	'					
AD 44 Maio calcaus		ook odiostassat P	dava aftan A	laccal manufac	day	
	ne applicants placed to nursing thro justment: difference between cycle a		days after A	level results	aay	
This table is n	ot part of this report]					
•						

#### AB.12 Main scheme applicants to nursing not currently placed from Wales: 5 days after A level results day

Applicants in unplaced states: difference between cycle and 2016 cycle





**AB.13 Main scheme applicants to nursing not currently placed from Wales: 5 days after A level results day** Applicants in unplaced states: applicants at 5 days after A level results day

Applicant type	Status	2013	2014	2015	2016	2017
Main scheme	Holding offer	220	200	180	300	330
	Free to be placed in Clearing	1,410	1,330	1,170	1,220	900

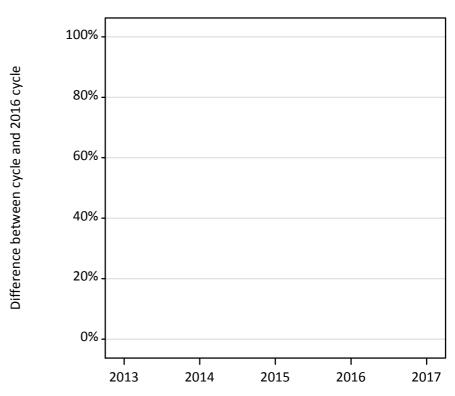
# **AB.14 Main scheme applicants to nursing not currently placed from Wales: 5 days after A level results day** Applicants in unplaced states: difference between cycle and 2016 cycle

Applicant type	Status	2013	2014	2015	2016	2017
Main scheme	Holding offer	-28%	-35%	-40%	0%	8%
	Free to be placed in Clearing	15%	9%	-4%	0%	-26%

#### AB.15 Direct to Clearing applicants from Wales: 5 days after A level results day

Placed (Direct to Clearing): difference between cycle and 2016 cycle

Placed (Direct to Clearing)



**AB.16 Direct to Clearing applicants from Wales: 5 days after A level results day** Direct to Clearing 5 days after A level results day

Applicant type	Status	2013	2014	2015	2016	2017
Direct to Clearing	Placed (Direct to Clearing)	0	0	10	10	10
	Other (Direct to Clearing)	0	0	0	0	30

### AB.17 Direct to Clearing applicants from Wales: 5 days after A level results day

Placed (Direct to Clearing): difference between cycle and 2016 cycle

Applicant type State	ntus	2013	2014	2015	2016	2017
Direct to Clearing Place	iced (Direct to Clearing)	-80%	-60%	100%	0%	20%