# **Daily Clearing Analysis: Overview**

## B7 Nursing analysis at 00:05 on Wednesday 23 August 2017 (6 days after A level results day)

**UC**\S

#### AB.1 Placed applicants to nursing from the EU - excluding UK, 2017 cycle

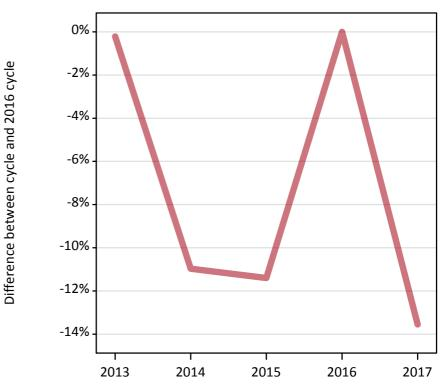
Applicant type	Status	2017
Main scheme	Placed (Clearing)	10
	Placed (Adjustment)	0
	Placed (Firm)	370
	Placed (Insurance)	10
	Placed (Other)	20
	Holding offer	100
	Free to be placed in Clearing	660
Direct to Clearing	Placed (Direct to Clearing)	0
	Other (Direct to Clearing)	10
All applicants	Placed	400

AB.2 Summary of nursing applicants who are placed, holding offers or free to be placed in Clearing ( the EU - excluding UK )



#### **AB.3 Placed applicants to nursing from the EU - excluding UK: 6 days after A level results day** Placed applicants to nursing: difference between cycle and 2016 cycle

Placed



**AB.4 Placed applicants to nursing from the EU - excluding UK: 6 days after A level results day** Placed applicants to nursing: applicants at 6 days after A level results day

Applicant type	Status	2013	2014	2015	2016	2017
All applicants	Placed	460	410	410	470	400

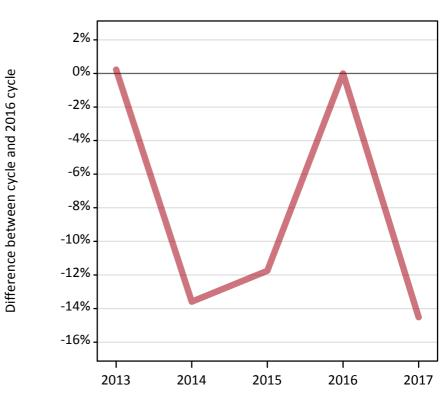
#### AB.5 Placed applicants to nursing from the EU - excluding UK: 6 days after A level results day

Placed applicants to nursing: difference between cycle and 2016 cycle

Applicant type	Status	2013	2014	2015	2016	2017
All applicants	Placed	-0%	-11%	-11%	0%	-14%

#### AB.6 Placed main scheme applicants to nursing from the EU - excluding UK: 6 days after A level results day Selected placed routes: difference between cycle and 2016 cycle





**AB.7 Placed main scheme applicants to nursing from the EU - excluding UK: 6 days after A level results day** All Main scheme placed routes (excluding Adjustment): applicants at 6 days after A level results day

Applicant type	Status	2013	2014	2015	2016	2017
Main scheme	Placed (Clearing)	10	10	10	10	10
	Placed (Firm)	440	380	380	430	370
	Placed (Insurance)	10	10	10	10	10
	Placed (Other)	20	20	20	20	20

AB.8 Placed main scheme applicants to nursing from the EU - excluding UK: 6 days after A level results day Selected placed routes: difference between cycle and 2016 cycle

Applicant type	Status	2013	2014	2015	2016	2017
Main scheme	Placed (Clearing)	0%	22%	-11%	0%	-33%
	Placed (Firm)	0%	-14%	-12%	0%	-15%
	Placed (Insurance)	0%	40%	0%	0%	80%

[This chart not part of this report]

**AB.10 Main scheme applicants placed to nursing through adjustment: 6 days after A level results day** Placed through adjustment: applicants at 6 days after A level results day

Applicant type	Status	2013	2014	2015	2016	2017
Main scheme	Placed (Adjustment)	0	0	0	0	0

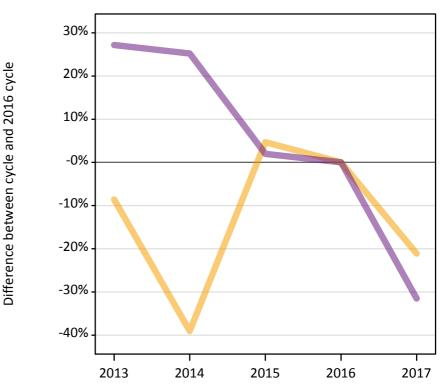
**AB.11 Main scheme applicants placed to nursing through adjustment: 6 days after A level results day** Placed through adjustment: difference between cycle and 2016 cycle

### [This table is not part of this report]

**AB.12** Main scheme applicants to nursing not currently placed from the EU - excluding UK: 6 days after A level results day Applicants in unplaced states: difference between cycle and 2016 cycle

Holding offer

Free to be placed in Clearing



AB.13 Main scheme applicants to nursing not currently placed from the EU - excluding UK: 6 days after A level results day Applicants in unplaced states: applicants at 6 days after A level results day

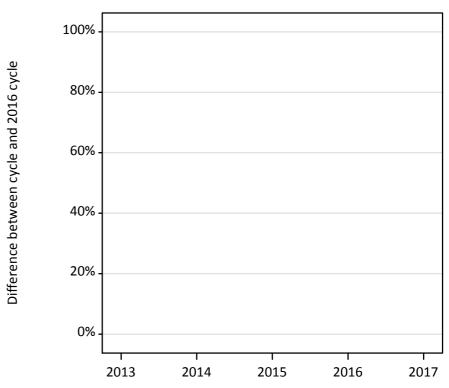
Applicant type	Status	2013	2014	2015	2016	2017
Main scheme	Holding offer	120	80	130	130	100
	Free to be placed in Clearing	1,230	1,210	990	970	660

AB.14 Main scheme applicants to nursing not currently placed from the EU - excluding UK: 6 days after A level results day Applicants in unplaced states: difference between cycle and 2016 cycle

Applicant type	Status	2013	2014	2015	2016	2017
Main scheme	Holding offer	-9%	-39%	5%	0%	-21%
	Free to be placed in Clearing	27%	25%	2%	0%	-32%

#### **AB.15 Direct to Clearing applicants from the EU - excluding UK: 6 days after A level results day** Placed (Direct to Clearing): difference between cycle and 2016 cycle

Placed (Direct to Clearing)



#### AB.16 Direct to Clearing applicants from the EU - excluding UK: 6 days after A level results day Direct to Clearing 6 days after A level results day

Applicant type	Status	2013	2014	2015	2016	2017
Direct to Clearing	Placed (Direct to Clearing)	0	0	0	0	0
	Other (Direct to Clearing)	0	10	10	0	10

#### **AB.17 Direct to Clearing applicants from the EU - excluding UK: 6 days after A level results day** Placed (Direct to Clearing): difference between cycle and 2016 cycle

Applicant type	Status	2013	2014	2015	2016	2017
Direct to Clearing	Placed (Direct to Clearing)	-100%	100%	-100%	0%	-100%