

# **Daily Clearing Analysis: Overview**

B7 Nursing analysis at 00:05 on Wednesday 23 August 2017 (6 days after A level results day)

## AB.1 Placed applicants to nursing from England, 2017 cycle

Applicant type	Status	2017
Main scheme	Placed (Clearing)	630
	Placed (Adjustment)	10
	Placed (Firm)	15,750
	Placed (Insurance)	380
	Placed (Other)	760
	Holding offer	4,400
	Free to be placed in Clearing	13,370
Direct to Clearing	Placed (Direct to Clearing)	150
	Other (Direct to Clearing)	290
All applicants	Placed	17,680

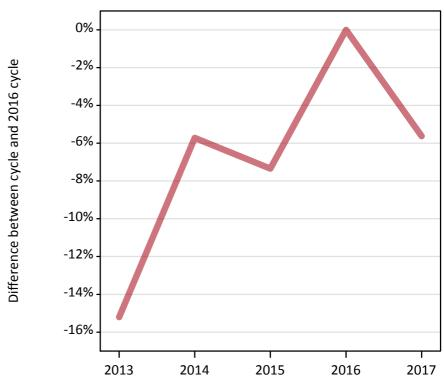
## AB.2 Summary of nursing applicants who are placed, holding offers or free to be placed in Clearing (England)



#### AB.3 Placed applicants to nursing from England: 6 days after A level results day

Placed applicants to nursing: difference between cycle and 2016 cycle

Placed



**AB.4 Placed applicants to nursing from England: 6 days after A level results day** Placed applicants to nursing: applicants at 6 days after A level results day

Applicant type	Status	2013	2014	2015	2016	2017
All applicants	Placed	15,880	17,660	17,350	18,730	17,680

## AB.5 Placed applicants to nursing from England: 6 days after A level results day

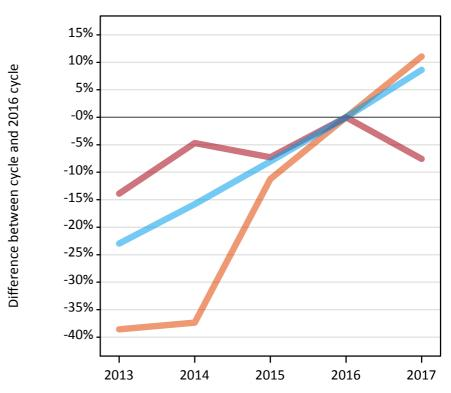
Placed applicants to nursing: difference between cycle and 2016 cycle

Applicant type S	Status	2013	2014	2015	2016	2017
All applicants P	Placed	-15%	-6%	-7%	0%	-6%

#### AB.6 Placed main scheme applicants to nursing from England: 6 days after A level results day

Selected placed routes: difference between cycle and 2016 cycle

Placed (Clearing)
Placed (Firm)
Placed (Insurance)



AB.7 Placed main scheme applicants to nursing from England: 6 days after A level results day All Main scheme placed routes (excluding Adjustment): applicants at 6 days after A level results day

Applicant type	Status	2013	2014	2015	2016	2017
Main scheme	Placed (Clearing)	350	360	510	570	630
	Placed (Firm)	14,680	16,250	15,810	17,050	15,750
	Placed (Insurance)	270	290	320	350	380
	Placed (Other)	500	720	660	680	760

## AB.8 Placed main scheme applicants to nursing from England: 6 days after A level results day Selected placed routes: difference between cycle and 2016 cycle

Applicant type	Status	2013	2014	2015	2016	2017
Main scheme	Placed (Clearing)	-39%	-37%	-11%	0%	11%
	Placed (Firm)	-14%	-5%	-7%	0%	-8%
	Placed (Insurance)	-23%	-16%	-8%	0%	9%

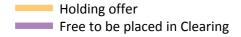
[This chart not	part of this report]					
	ne applicants placed to nursing the ustment: applicants at 6 days aft		-	A level resul	ts day	
Applicant type	Status	2013	2014	2015	2016	2017
Main scheme	Placed (Adjustment)	10	10	10	0	10
	ne applicants placed to nursing the ustment: difference between cyc		6 days after	A level resul	ts day	
[This table is n						

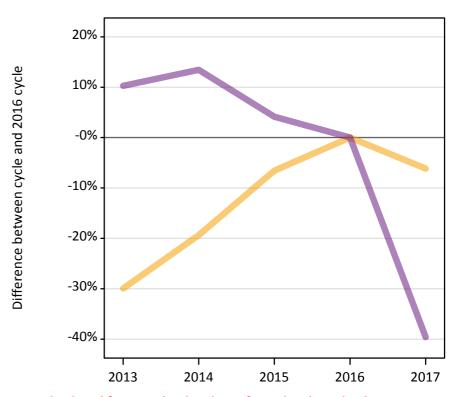
AB.9 Main scheme applicants placed to nursing through adjustment: 6 days after A level results day

Placed through adjustment: difference between cycle and 2016 cycle

## AB.12 Main scheme applicants to nursing not currently placed from England: 6 days after A level results day

Applicants in unplaced states: difference between cycle and 2016 cycle





**AB.13** Main scheme applicants to nursing not currently placed from England: 6 days after A level results day Applicants in unplaced states: applicants at 6 days after A level results day

Applicant type	Status	2013	2014	2015	2016	2017
Main scheme	Holding offer	3,280	3,780	4,380	4,690	4,400
	Free to be placed in Clearing	24,410	25,110	23,060	22,140	13,370

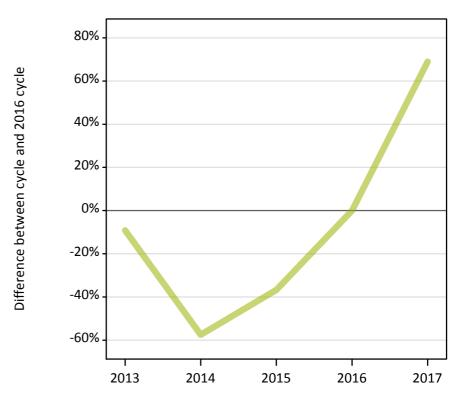
## **AB.14 Main scheme applicants to nursing not currently placed from England: 6 days after A level results day** Applicants in unplaced states: difference between cycle and 2016 cycle

Applicant type	Status	2013	2014	2015	2016	2017
Main scheme	Holding offer	-30%	-19%	-7%	0%	-6%
	Free to be placed in Clearing	10%	13%	4%	0%	-40%

### AB.15 Direct to Clearing applicants from England: 6 days after A level results day

Placed (Direct to Clearing): difference between cycle and 2016 cycle

Placed (Direct to Clearing)



**AB.16 Direct to Clearing applicants from England: 6 days after A level results day** Direct to Clearing 6 days after A level results day

Applicant type	Status	2013	2014	2015	2016	2017
Direct to Clearing	Placed (Direct to Clearing)	80	40	60	90	150
	Other (Direct to Clearing)	160	130	150	190	290

## AB.17 Direct to Clearing applicants from England: 6 days after A level results day

Placed (Direct to Clearing): difference between cycle and 2016 cycle

Applicant type Status	2013	2014	2015	2016	2017
Direct to Clearing Placed (Direct to C	Clearing) -9%	-57%	-37%	0%	69%