UC\S

AB.1 Placed applicants to nursing from Northern Ireland, 2017 cycle

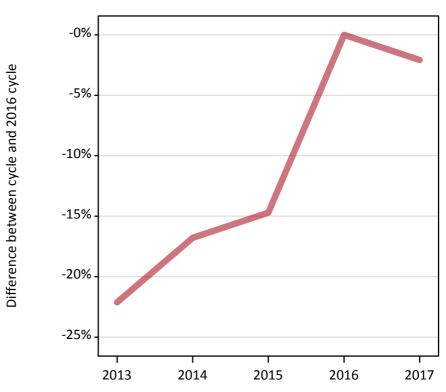
Applicant type	Status	2017
Main scheme	Placed (Clearing)	70
	Placed (Adjustment)	10
	Placed (Firm)	870
	Placed (Insurance)	30
	Placed (Other)	20
	Holding offer	80
	Free to be placed in Clearing	1,150
Direct to Clearing	Placed (Direct to Clearing)	0
	Other (Direct to Clearing)	0
All applicants	Placed	990

AB.2 Summary of nursing applicants who are placed, holding offers or free to be placed in Clearing (Northern Ireland)



AB.3 Placed applicants to nursing from Northern Ireland: 6 days after A level results day Placed applicants to nursing: difference between cycle and 2016 cycle

Placed



AB.4 Placed applicants to nursing from Northern Ireland: 6 days after A level results day Placed applicants to nursing: applicants at 6 days after A level results day

Applicant type	Status	2013	2014	2015	2016	2017
All applicants	Placed	790	840	860	1,010	990

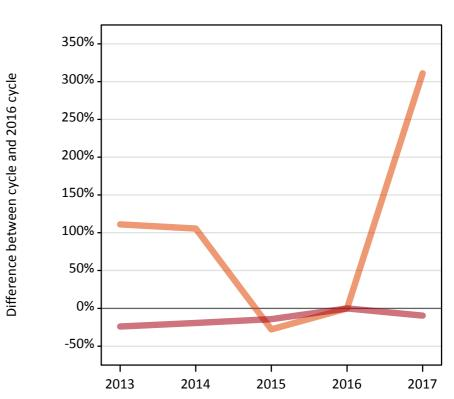
AB.5 Placed applicants to nursing from Northern Ireland: 6 days after A level results day

Placed applicants to nursing: difference between cycle and 2016 cycle

Applicant type	Status	2013	2014	2015	2016	2017
All applicants	Placed	-22%	-17%	-15%	0%	-2%

AB.6 Placed main scheme applicants to nursing from Northern Ireland: 6 days after A level results day Selected placed routes: difference between cycle and 2016 cycle





AB.7 Placed main scheme applicants to nursing from Northern Ireland: 6 days after A level results day All Main scheme placed routes (excluding Adjustment): applicants at 6 days after A level results day

Applicant type	Status	2013	2014	2015	2016	2017
Main scheme	Placed (Clearing)	40	40	10	20	70
	Placed (Firm)	730	780	820	960	870
	Placed (Insurance)	10	20	20	30	30
	Placed (Other)	10	10	10	0	20

AB.8 Placed main scheme applicants to nursing from Northern Ireland: 6 days after A level results day Selected placed routes: difference between cycle and 2016 cycle

Applicant type	Status	2013	2014	2015	2016	2017
Main scheme	Placed (Clearing)	111%	106%	-28%	0%	311%
	Placed (Firm)	-24%	-19%	-14%	0%	-10%
	Placed (Insurance)	-53%	-23%	-37%	0%	-13%

[This chart not part of this report]

AB.10 Main scheme applicants placed to nursing through adjustment: 6 days after A level results day Placed through adjustment: applicants at 6 days after A level results day

Applicant type	Status	2013	2014	2015	2016	2017
Main scheme	Placed (Adjustment)	0	0	0	0	10

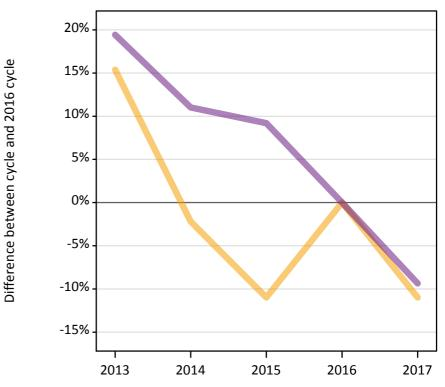
AB.11 Main scheme applicants placed to nursing through adjustment: 6 days after A level results day Placed through adjustment: difference between cycle and 2016 cycle

[This table is not part of this report]

AB.12 Main scheme applicants to nursing not currently placed from Northern Ireland: 6 days after A level results day Applicants in unplaced states: difference between cycle and 2016 cycle

Holding offer

Free to be placed in Clearing



AB.13 Main scheme applicants to nursing not currently placed from Northern Ireland: 6 days after A level results day Applicants in unplaced states: applicants at 6 days after A level results day

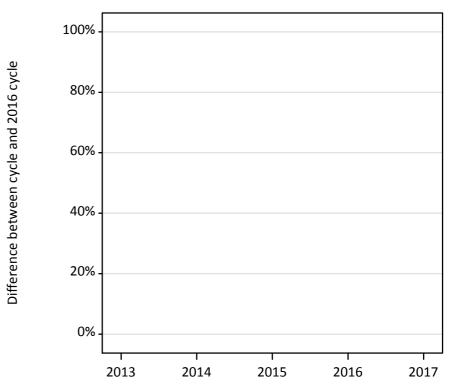
Applicant type	Status	2013	2014	2015	2016	2017
Main scheme	Holding offer	110	90	80	90	80
	Free to be placed in Clearing	1,520	1,410	1,390	1,270	1,150

AB.14 Main scheme applicants to nursing not currently placed from Northern Ireland: 6 days after A level results day Applicants in unplaced states: difference between cycle and 2016 cycle

Applicant type	Status	2013	2014	2015	2016	2017
Main scheme	Holding offer	15%	-2%	-11%	0%	-11%
	Free to be placed in Clearing	19%	11%	9%	0%	-9%

AB.15 Direct to Clearing applicants from Northern Ireland: 6 days after A level results day Placed (Direct to Clearing): difference between cycle and 2016 cycle

Placed (Direct to Clearing)



AB.16 Direct to Clearing applicants from Northern Ireland: 6 days after A level results day Direct to Clearing 6 days after A level results day

Applicant type	Status	2013	2014	2015	2016	2017
Direct to Clearing	Placed (Direct to Clearing)	0	0	0	0	0
	Other (Direct to Clearing)	0	0	0	0	0

AB.17 Direct to Clearing applicants from Northern Ireland: 6 days after A level results day Placed (Direct to Clearing): difference between cycle and 2016 cycle

Applicant type	Status	2013	2014	2015	2016	2017
Direct to Clearing	Placed (Direct to Clearing)		0%	0%	0%	0%