

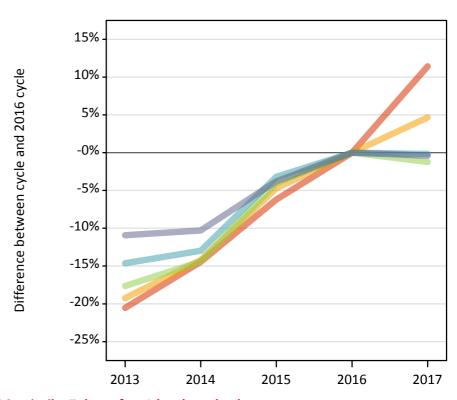
## **Daily Clearing Analysis: SIMD16**

### Analysis at 00:05 on Thursday 24 August 2017 (7 days after A level results day)

### J.1 Placed applicants from Scotland by SIMD16 quintile: 7 days after A level results day

Placed applicants: change relative to 2016 cycle totals

Quintile 1
Quintile 2
Quintile 3
Quintile 4
Quintile 5



#### J.2 Placed applicants from Scotland by SIMD16 quintile: 7 days after A level results day

Applicant Status	SIMD16	2013	2014	2015	2016	2017
Placed	Quintile 1	3,470	3,730	4,090	4,360	4,860
	Quintile 2	4,100	4,350	4,830	5,070	5,310
	Quintile 3	5,100	5,300	5,950	6,190	6,120
	Quintile 4	6,490	6,610	7,360	7,600	7,590
	Quintile 5	8,680	8,740	9,370	9,740	9,700


### J.3 Placed applicants from Scotland by SIMD16 quintile: 7 days after A level results day

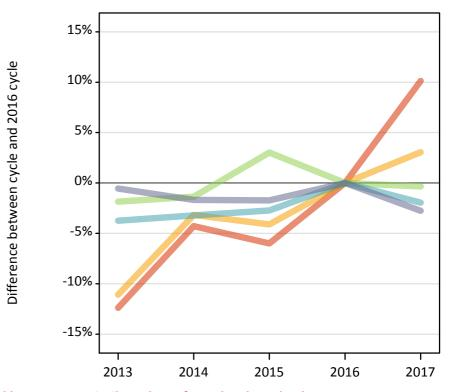
Placed applicants: change relative to 2016 cycle totals

Applicant Status	SIMD16	2013	2014	2015	2016	2017
Placed	Quintile 1	-21%	-14%	-6%	0%	11%
	Quintile 2	-19%	-14%	-5%	0%	5%
	Quintile 3	-18%	-14%	-4%	0%	-1%
	Quintile 4	-15%	-13%	-3%	0%	-0%
	Quintile 5	-11%	-10%	-4%	0%	-0%

#### J.4 Placed 18 year old applicants from Scotland by SIMD16 quintile: 7 days after A level results day

Placed 18 year old applicants: change relative to 2016 cycle totals





#### J.5 Placed 18 year old applicants from Scotland by SIMD16 quintile: 7 days after A level results day

Applicant Status	SIMD16	2013	2014	2015	2016	2017
Placed	Quintile 1	1,130	1,230	1,210	1,280	1,410
	Quintile 2	1,690	1,840	1,820	1,900	1,950
	Quintile 3	2,530	2,540	2,660	2,580	2,570
	Quintile 4	3,490	3,510	3,530	3,630	3,560
	Quintile 5	5,200	5,140	5,140	5,230	5,090

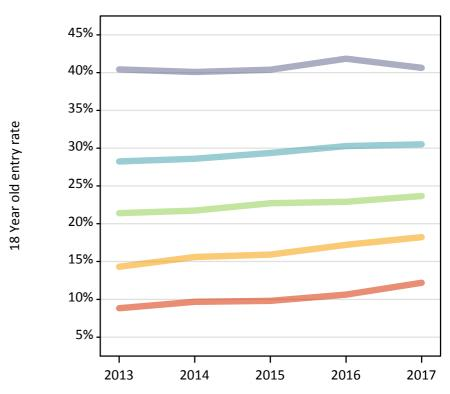
# **J.6 Placed 18 year old applicants from Scotland by SIMD16 quintile: 7 days after A level results day** Placed 18 year old applicants: change relative to 2016 cycle totals

Applicant Status	SIMD16	2013	2014	2015	2016	2017
Placed	Quintile 1	-12%	-4%	-6%	0%	10%
	Quintile 2	-11%	-3%	-4%	0%	3%
	Quintile 3	-2%	-1%	3%	0%	-0%
	Quintile 4	-4%	-3%	-3%	0%	-2%
	Quintile 5	-1%	-2%	-2%	0%	-3%

#### J.7 Placed 18 year old applicants from Scotland by SIMD16 quintile: 7 days after A level results day

Placed 18 year old applicants: entry rate





J.8 Placed 18 year old applicants from Scotland by SIMD16 quintile: 7 days after A level results day Placed 18 year old applicants: entry rate

Applicant Status	SIMD16	2013	2014	2015	2016	2017
Placed	Quintile 1	8.8%	9.7%	9.8%	10.6%	12.2%
	Quintile 2	14.3%	15.6%	15.9%	17.2%	18.2%
	Quintile 3	21.4%	21.7%	22.7%	22.9%	23.7%
	Quintile 4	28.3%	28.6%	29.4%	30.3%	30.5%
	Quintile 5	40.4%	40.1%	40.4%	41.8%	40.6%

# **J.9 Placed 18 year old applicants from Scotland by SIMD16 quintile: 7 days after A level results day** Placed 18 year old applicants: entry rate (indexed to 100 = Quintile 1)

Applicant Status	SIMD16	2013	2014	2015	2016	2017
Placed	Quintile 1	100	100	100	100	100
	Quintile 2	162	161	163	162	149
	Quintile 3	243	225	232	215	194
	Quintile 4	320	296	300	285	250
	Quintile 5	458	414	412	394	333