## AB.1 Placed applicants to nursing from Scotland, 2017 cycle

| Applicant type     | Status                        | 2017  |
|--------------------|-------------------------------|-------|
| Main scheme        | Placed (Clearing)             | 60    |
|                    | Placed (Adjustment)           | 0     |
|                    | Placed (Firm)                 | 2,790 |
|                    | Placed (Insurance)            | 40    |
|                    | Placed (Other)                | 120   |
|                    | Holding offer                 | 220   |
|                    | Free to be placed in Clearing | 1,900 |
| Direct to Clearing | Placed (Direct to Clearing)   | 20    |
|                    | Other (Direct to Clearing)    | 10    |
| All applicants     | Placed                        | 3,040 |

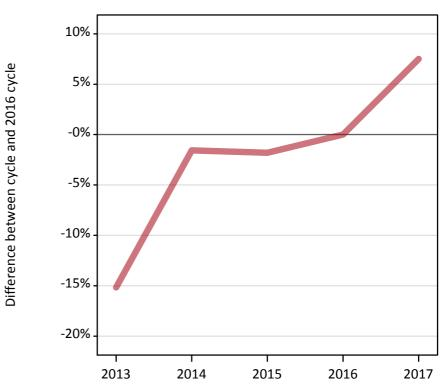
## AB.2 Summary of nursing applicants who are placed, holding offers or free to be placed in Clearing ( Scotland )



**UC**\S

## **AB.3 Placed applicants to nursing from Scotland: 7 days after A level results day** Placed applicants to nursing: difference between cycle and 2016 cycle

Placed



AB.4 Placed applicants to nursing from Scotland: 7 days after A level results day Placed applicants to nursing: applicants at 7 days after A level results day

| Applicant type | Status | 2013  | 2014  | 2015  | 2016  | 2017  |
|----------------|--------|-------|-------|-------|-------|-------|
| All applicants | Placed | 2,400 | 2,780 | 2,770 | 2,820 | 3,040 |

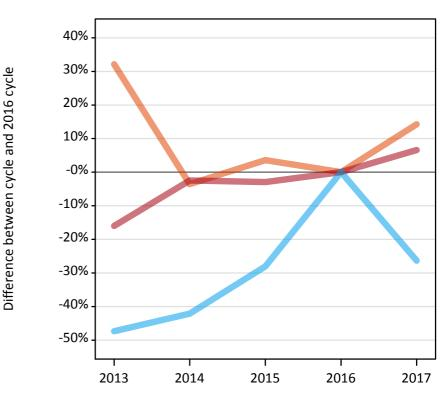
#### AB.5 Placed applicants to nursing from Scotland: 7 days after A level results day

Placed applicants to nursing: difference between cycle and 2016 cycle

| Applicant type | Status | 2013 | 2014 | 2015 | 2016 | 2017 |
|----------------|--------|------|------|------|------|------|
| All applicants | Placed | -15% | -2%  | -2%  | 0%   | 8%   |

#### **AB.6 Placed main scheme applicants to nursing from Scotland: 7 days after A level results day** Selected placed routes: difference between cycle and 2016 cycle





AB.7 Placed main scheme applicants to nursing from Scotland: 7 days after A level results day All Main scheme placed routes (excluding Adjustment): applicants at 7 days after A level results day

| Applicant type | Status             | 2013  | 2014  | 2015  | 2016  | 2017  |
|----------------|--------------------|-------|-------|-------|-------|-------|
| Main scheme    | Placed (Clearing)  | 70    | 50    | 60    | 60    | 60    |
|                | Placed (Firm)      | 2,200 | 2,550 | 2,540 | 2,620 | 2,790 |
|                | Placed (Insurance) | 30    | 30    | 40    | 60    | 40    |
|                | Placed (Other)     | 80    | 140   | 120   | 80    | 120   |

#### **AB.8 Placed main scheme applicants to nursing from Scotland: 7 days after A level results day** Selected placed routes: difference between cycle and 2016 cycle

| Applicant type | Status             | 2013 | 2014 | 2015 | 2016 | 2017 |
|----------------|--------------------|------|------|------|------|------|
| Main scheme    | Placed (Clearing)  | 32%  | -4%  | 4%   | 0%   | 14%  |
|                | Placed (Firm)      | -16% | -2%  | -3%  | 0%   | 7%   |
|                | Placed (Insurance) | -47% | -42% | -28% | 0%   | -26% |

[This chart is not part of this report]

**AB.10 Main scheme applicants placed to nursing through adjustment: 7 days after A level results day** Placed through adjustment: applicants at 7 days after A level results day

| Applicant type | Status              | 2013 | 2014 | 2015 | 2016 | 2017 |
|----------------|---------------------|------|------|------|------|------|
| Main scheme    | Placed (Adjustment) | 0    | 0    | 0    | 0    | 0    |

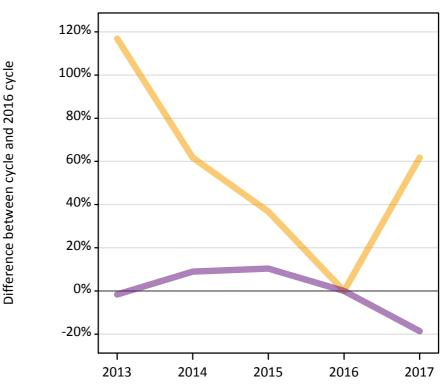
**AB.11 Main scheme applicants placed to nursing through adjustment: 7 days after A level results day** Placed through adjustment: difference between cycle and 2016 cycle

## [This table is not part of this report]

# **AB.12** Main scheme applicants to nursing not currently placed from Scotland: 7 days after A level results day Applicants in unplaced states: difference between cycle and 2016 cycle

Holding offer

Free to be placed in Clearing



AB.13 Main scheme applicants to nursing not currently placed from Scotland: 7 days after A level results day Applicants in unplaced states: applicants at 7 days after A level results day

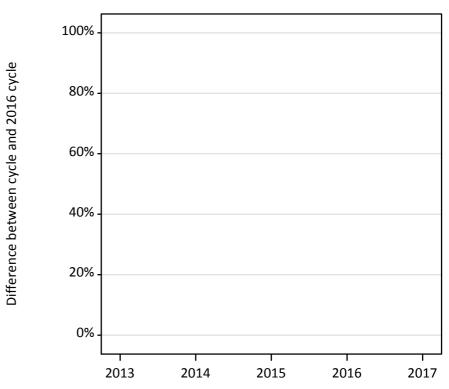
| Applicant type | Status                        | 2013  | 2014          | 2015  | 2016  | 2017  |
|----------------|-------------------------------|-------|---------------|-------|-------|-------|
| Main scheme    | Holding offer                 | 300   | 220           | 190   | 140   | 220   |
|                | Free to be placed in Clearing | 2,300 | <b>2,</b> 550 | 2,580 | 2,340 | 1,900 |

AB.14 Main scheme applicants to nursing not currently placed from Scotland: 7 days after A level results day Applicants in unplaced states: difference between cycle and 2016 cycle

| Applicant type | Status                        | 2013 | 2014 | 2015 | 2016 | 2017 |
|----------------|-------------------------------|------|------|------|------|------|
| Main scheme    | Holding offer                 | 117% | 62%  | 37%  | 0%   | 62%  |
|                | Free to be placed in Clearing | -2%  | 9%   | 10%  | 0%   | -19% |

## **AB.15 Direct to Clearing applicants from Scotland: 7 days after A level results day** Placed (Direct to Clearing): difference between cycle and 2016 cycle

Placed (Direct to Clearing)



## AB.16 Direct to Clearing applicants from Scotland: 7 days after A level results day Direct to Clearing 7 days after A level results day

| Applicant type     | Status                      | 2013 | 2014 | 2015 | 2016 | 2017 |
|--------------------|-----------------------------|------|------|------|------|------|
| Direct to Clearing | Placed (Direct to Clearing) | 10   | 10   | 10   | 20   | 20   |
|                    | Other (Direct to Clearing)  | 10   | 10   | 50   | 20   | 10   |

## AB.17 Direct to Clearing applicants from Scotland: 7 days after A level results day

Placed (Direct to Clearing): difference between cycle and 2016 cycle

| Applicant type     | Status                      | 2013 | 2014 | 2015 | 2016 | 2017 |
|--------------------|-----------------------------|------|------|------|------|------|
| Direct to Clearing | Placed (Direct to Clearing) | -38% | -69% | -31% | 0%   | 6%   |