# **Daily Clearing Analysis: Overview**



**UC**\S

#### AB.1 Placed applicants to nursing from outside the EU, 2017 cycle

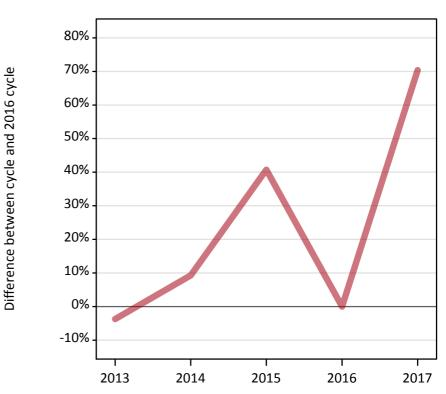
Applicant type	Status	2017
Main scheme	Placed (Clearing)	0
	Placed (Adjustment)	0
	Placed (Firm)	80
	Placed (Insurance)	0
	Placed (Other)	10
	Holding offer	40
	Free to be placed in Clearing	470
Direct to Clearing	Placed (Direct to Clearing)	0
	Other (Direct to Clearing)	10
All applicants	Placed	90

#### AB.2 Summary of nursing applicants who are placed, holding offers or free to be placed in Clearing ( outside the EU )



#### **AB.3 Placed applicants to nursing from outside the EU: 7 days after A level results day** Placed applicants to nursing: difference between cycle and 2016 cycle

Placed



**AB.4 Placed applicants to nursing from outside the EU: 7 days after A level results day** Placed applicants to nursing: applicants at 7 days after A level results day

Applicant type	Status	2013	2014	2015	2016	2017
All applicants	Placed	50	60	80	50	90

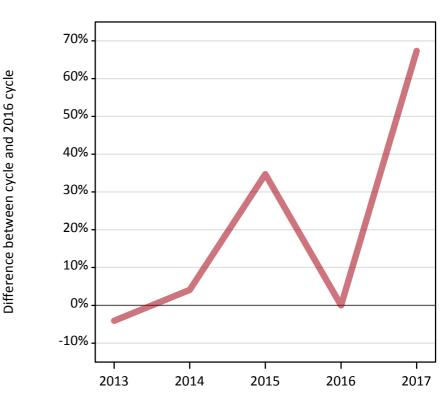
#### AB.5 Placed applicants to nursing from outside the EU: 7 days after A level results day

Placed applicants to nursing: difference between cycle and 2016 cycle

Applicant type	Status	2013	2014	2015	2016	2017
All applicants	Placed	-4%	9%	41%	0%	70%

#### **AB.6 Placed main scheme applicants to nursing from outside the EU: 7 days after A level results day** Selected placed routes: difference between cycle and 2016 cycle





**AB.7 Placed main scheme applicants to nursing from outside the EU: 7 days after A level results day** All Main scheme placed routes (excluding Adjustment): applicants at 7 days after A level results day

Applicant type	Status	2013	2014	2015	2016	2017
Main scheme	Placed (Clearing)	0	0	0	0	0
	Placed (Firm)	50	50	70	50	80
	Placed (Insurance)	0	0	0	0	0
	Placed (Other)	0	0	10	0	10

#### **AB.8 Placed main scheme applicants to nursing from outside the EU: 7 days after A level results day** Selected placed routes: difference between cycle and 2016 cycle

Applicant type	Status	2013	2014	2015	2016	2017
Main scheme	Placed (Clearing)	-50%	50%	0%	0%	-50%
	Placed (Firm)	-4%	4%	35%	0%	67%
	Placed (Insurance)	-50%	-50%	-50%	0%	-100%

[This chart is not part of this report]

**AB.10 Main scheme applicants placed to nursing through adjustment: 7 days after A level results day** Placed through adjustment: applicants at 7 days after A level results day

Applicant type	Status	2013	2014	2015	2016	2017
Main scheme	Placed (Adjustment)	0	0	0	0	0

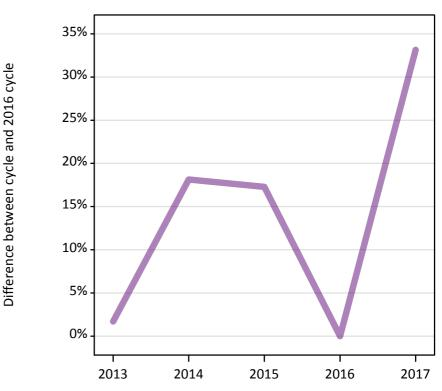
**AB.11 Main scheme applicants placed to nursing through adjustment: 7 days after A level results day** Placed through adjustment: difference between cycle and 2016 cycle

### [This table is not part of this report]

## **AB.12** Main scheme applicants to nursing not currently placed from outside the EU: 7 days after A level results day Applicants in unplaced states: difference between cycle and 2016 cycle

Holding offer

Free to be placed in Clearing



**AB.13 Main scheme applicants to nursing not currently placed from outside the EU: 7 days after A level results day** Applicants in unplaced states: applicants at 7 days after A level results day

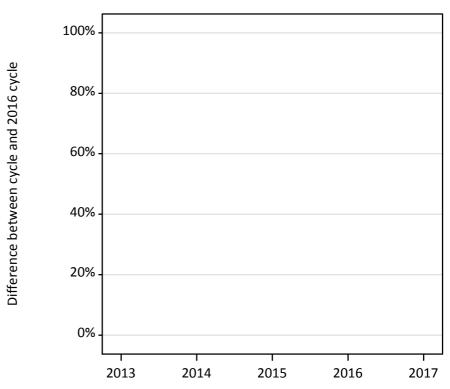
Applicant type	Status	2013	2014	2015	2016	2017
Main scheme	Holding offer	30	20	30	30	40
	Free to be placed in Clearing	360	420	410	350	470

AB.14 Main scheme applicants to nursing not currently placed from outside the EU: 7 days after A level results day Applicants in unplaced states: difference between cycle and 2016 cycle

Applicant type	Status	2013	2014	2015	2016	2017
Main scheme	Holding offer	-7%	-31%	-7%	0%	45%
	Free to be placed in Clearing	2%	18%	17%	0%	33%

#### **AB.15 Direct to Clearing applicants from outside the EU: 7 days after A level results day** Placed (Direct to Clearing): difference between cycle and 2016 cycle

Placed (Direct to Clearing)



#### **AB.16 Direct to Clearing applicants from outside the EU: 7 days after A level results day** Direct to Clearing 7 days after A level results day

Applicant type	Status	2013	2014	2015	2016	2017
Direct to Clearing	Placed (Direct to Clearing)	0	0	0	0	0
	Other (Direct to Clearing)	0	0	0	0	10

#### **AB.17 Direct to Clearing applicants from outside the EU: 7 days after A level results day** Placed (Direct to Clearing): difference between cycle and 2016 cycle

Applicant type	Status	2013	2014	2015	2016	2017
Direct to Clearing	Placed (Direct to Clearing)	0%	0%		0%	