

Daily Clearing Analysis: Overview

Analysis at 00:05 on Friday 25 August 2017 (8 days after A level results day)

A.1 Applicants by type and status from Scotland, 2017 cycle

Applicant type	Status	2017
Main scheme	Placed (Clearing)	1,110
	Placed (Adjustment)	0
	Placed (Firm)	30,270
	Placed (Insurance)	1,490
	Placed (Other)	690
	Holding offer	1,510
	Free to be placed in Clearing	13,240
Direct to Clearing	Placed (Direct to Clearing)	290
	Other (Direct to Clearing)	340
All applicants	Placed	33,850

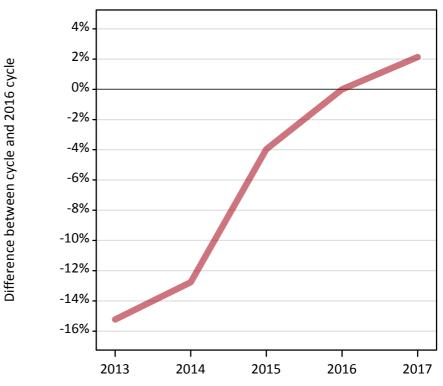
A.2 Summary of applicants who are placed, holding offers or free to be placed in Clearing (Scotland)



A.3 All placed applicants from Scotland: 8 days after A level results day

All placed applicants: difference between cycle and 2016 cycle

Placed



A.4 All placed applicants from Scotland: 8 days after A level results day

All placed applicants: applicants at 8 days after A level results day

Applicant type	Status	2013	2014	2015	2016	2017
All applicants	Placed	28,090	28,910	31,830	33,140	33,850

A.5 All placed applicants from Scotland: 8 days after A level results day

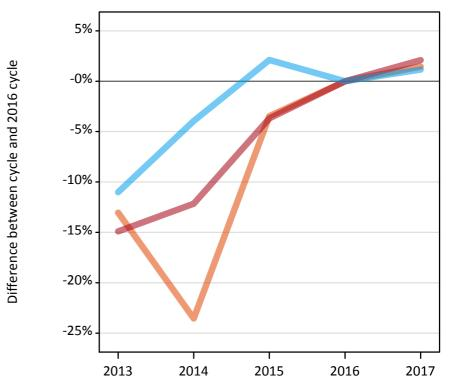
All placed applicants: difference between cycle and 2016 cycle

Applicant type	Status	2013	2014	2015	2016	2017
All applicants	Placed	-15%	-13%	-4%	0%	2%

A.6 Placed main scheme applicants from Scotland: 8 days after A level results day

Selected placed routes: difference between cycle and 2016 cycle

Placed (Clearing)
Placed (Firm)
Placed (Insurance)



A.7 Placed main scheme applicants from Scotland: 8 days after A level results day

All Main scheme placed routes (excluding Adjustment): applicants at 8 days after A level results day

Applicant type	Status	2013	2014	2015	2016	2017
Main scheme	Placed (Clearing)	950	840	1,060	1,100	1,110
	Placed (Firm)	25,230	26,040	28,550	29,650	30,270
	Placed (Insurance)	1,310	1,410	1,500	1,470	1,490
	Placed (Other)	470	500	540	660	690

A.8 Placed main scheme applicants from Scotland: 8 days after A level results day

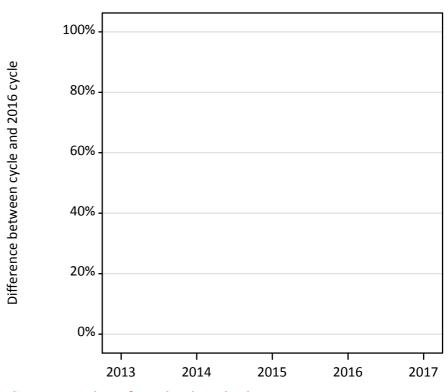
Selected placed routes: difference between cycle and 2016 cycle

Applicant type	Status	2013	2014	2015	2016	2017
Main scheme	Placed (Clearing)	-13%	-24%	-3%	0%	1%
	Placed (Firm)	-15%	-12%	-4%	0%	2%
	Placed (Insurance)	-11%	-4%	2%	0%	1%

A.9 Main scheme applicants placed through adjustment: 8 days after A level results day

Placed through adjustment: difference between cycle and 2016 cycle

Placed (Adjustment)



A.10 Main scheme applicants placed through adjustment: 8 days after A level results day

Placed through adjustment: applicants at 8 days after A level results day

Applicant type	Status	2013	2014	2015	2016	2017
Main scheme	Placed (Adjustment)	10	10	10	10	0

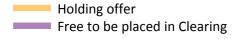
A.11 Main scheme applicants placed through adjustment: 8 days after A level results day

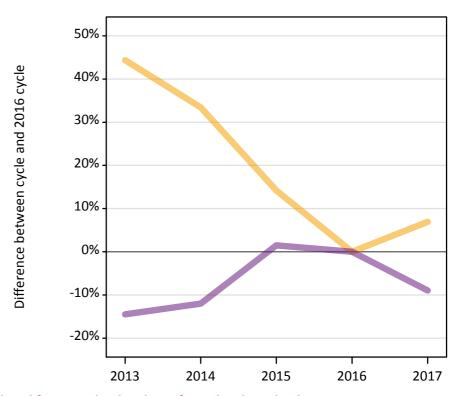
Placed through adjustment: difference between cycle and 2016 cycle

Applicant type Status	2013	2014	2015	2016	2017
Main scheme Placed (Adjus	tment) 22%	22%	-44%	0%	-78%

A.12 Main scheme applicants not currently placed from Scotland: 8 days after A level results day

Applicants in unplaced states: difference between cycle and 2016 cycle





A.13 Main scheme applicants not currently placed from Scotland: 8 days after A level results day

Applicants in unplaced states: applicants at 8 days after A level results day

Applicant type	Status	2013	2014	2015	2016	2017
Main scheme	Holding offer	2,040	1,890	1,620	1,420	1,510
	Free to be placed in Clearing	12,430	12,790	14,750	14,540	13,240

A.14 Main scheme applicants not currently placed from Scotland: 8 days after A level results day

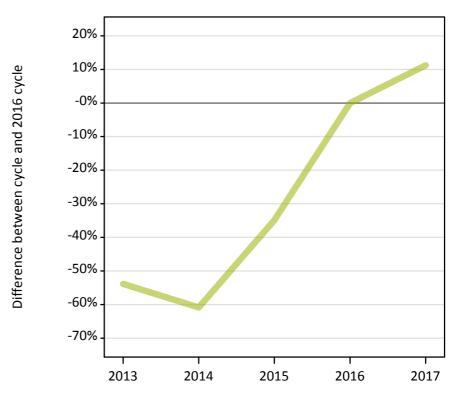
Applicants in unplaced states: difference between cycle and 2016 cycle

Applicant type	Status	2013	2014	2015	2016	2017
Main scheme	Holding offer	44%	33%	14%	0%	7%
	Free to be placed in Clearing	-15%	-12%	1%	0%	-9%

A.15 Direct to Clearing applicants from Scotland: 8 days after A level results day

Placed (Direct to Clearing): difference between cycle and 2016 cycle

Placed (Direct to Clearing)



A.16 Direct to Clearing applicants from Scotland: 8 days after A level results day Direct to Clearing 8 days after A level results day

Applicant type	Status	2013	2014	2015	2016	2017
Direct to Clearing	Placed (Direct to Clearing)	120	100	170	260	290
	Other (Direct to Clearing)	280	250	360	360	340

A.17 Direct to Clearing applicants from Scotland: 8 days after A level results day

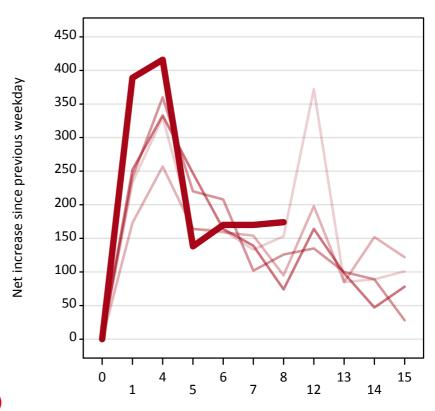
Placed (Direct to Clearing): difference between cycle and 2016 cycle

Applicant type Status	2013	2014	2015	2016	2017
Direct to Clearing Placed (Direct to Clear	ing) -54%	-61%	-35%	0%	11%

A.18 All Placed: Daily net change (from Scotland)

Net increase since previous weekday (2017 cycle up to 8 days after A level results day)





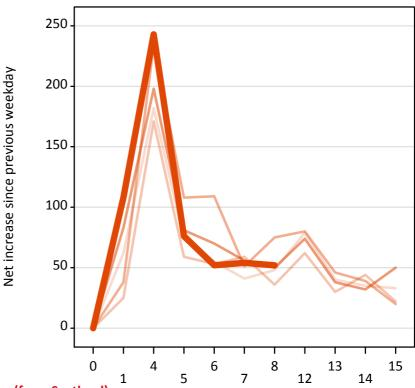
A.19 All Placed: Daily net change (from Scotland)

Applicant status, days si	Applicant status, days since A level results day		2014	2015	2016	2017
All Placed	0	0	0	0	0	0
	1	230	170	240	250	390
	4	330	260	360	330	420
	5	160	160	220	250	140
	6	160	160	210	160	170
	7	130	150	100	140	170
	8	150	100	130	70	170
	12	370	200	140	160	
	13	90	90	100	100	
	14	90	150	90	50	
	15	100	120	30	80	

A.20 Placed through Clearing only: Daily net change (from Scotland)

Net increase since previous weekday (2017 cycle up to 8 days after A level results day)





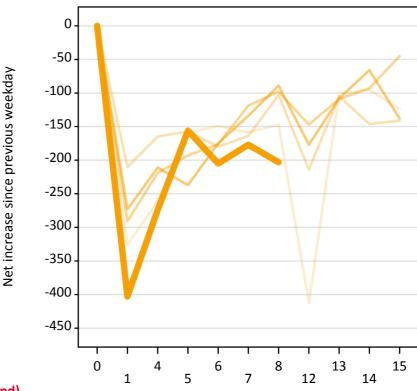
A.21 Placed through Clearing only: Daily net change (from Scotland)

Applicant status, days since A level results day		2013	2014	2015	2016	2017
Placed through Clearing only	0	0	0	0	0	0
	1	60	30	40	80	110
	4	180	170	230	200	240
	5	70	60	110	80	80
	6	60	50	110	70	50
	7	40	60	50	60	50
	8	50	40	80	50	50
	12	80	60	80	70	
	13	40	30	50	40	
	14	40	40	40	30	
	15	30	20	20	50	

A.22 Holding Offer: Daily net change (from Scotland)

Net increase since previous weekday (2017 cycle up to 8 days after A level results day)





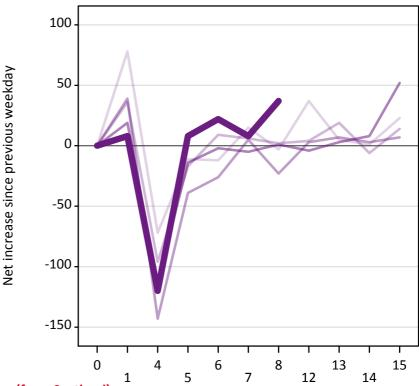
A.23 Holding Offer: Daily net change (from Scotland)

Applicant status, days since A level results day		2013	2014	2015	2016	2017
Holding Offer	0	0	0	0	0	0
	1	-330	-210	-290	-270	-400
	4	-260	-170	-220	-210	-270
	5	-160	-160	-190	-240	-160
	6	-150	-180	-180	-180	-210
	7	-160	-160	-120	-130	-180
	8	-150	-100	-100	-90	-200
	12	-410	-210	-150	-180	
	13	-100	-110	-110	-110	
	14	-100	-150	-90	-70	
	15	-120	-140	-50	-140	

A.24 Free to be placed in Clearing: Daily net change (from Scotland)

Net increase since previous weekday (2017 cycle up to 8 days after A level results day)





A.25 Free to be placed in Clearing: Daily net change (from Scotland)

Applicant status, days since A level results day		2013	2014	2015	2016	2017
Free to be placed in Clearing	0	0	0	0	0	0
	1	80	40	40	20	10
	4	-70	-100	-140	-110	-120
	5	-10	-20	-40	-10	10
	6	-10	10	-30	0	20
	7	20	10	10	-10	10
	8	0	0	-20	0	40
	12	40	0	0	0	
	13	10	20	10	0	
	14	0	-10	0	10	
	15	20	10	10	50	