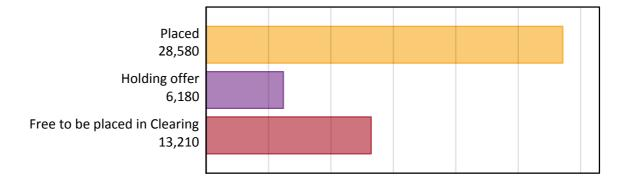
# Analysis at 00:05 on Friday 25 August 2017 (8 days after A level results day)

## A.1 Applicants by type and status from the EU - excluding UK, 2017 cycle

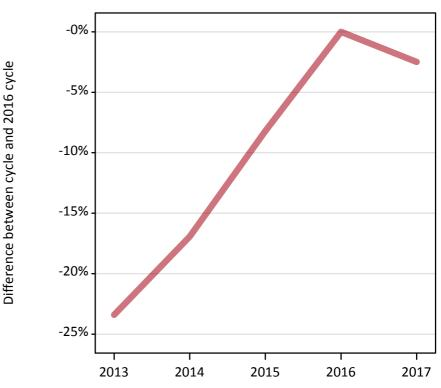
| Applicant type     | Status                        | 2017   |
|--------------------|-------------------------------|--------|
| Main scheme        | Placed (Clearing)             | 1,200  |
|                    | Placed (Adjustment)           | 40     |
|                    | Placed (Firm)                 | 23,800 |
|                    | Placed (Insurance)            | 2,070  |
|                    | Placed (Other)                | 1,150  |
|                    | Holding offer                 | 6,180  |
|                    | Free to be placed in Clearing | 13,210 |
| Direct to Clearing | Placed (Direct to Clearing)   | 320    |
|                    | Other (Direct to Clearing)    | 330    |
| All applicants     | Placed                        | 28,580 |

### A.2 Summary of applicants who are placed, holding offers or free to be placed in Clearing (the EU - excluding UK)



# **A.3 All placed applicants from the EU - excluding UK: 8 days after A level results day** All placed applicants: difference between cycle and 2016 cycle

Placed



**A.4 All placed applicants from the EU - excluding UK: 8 days after A level results day** All placed applicants: applicants at 8 days after A level results day

| Applicant type | Status | 2013   | 2014   | 2015   | 2016   | 2017   |
|----------------|--------|--------|--------|--------|--------|--------|
| All applicants | Placed | 22,450 | 24,340 | 26,900 | 29,310 | 28,580 |

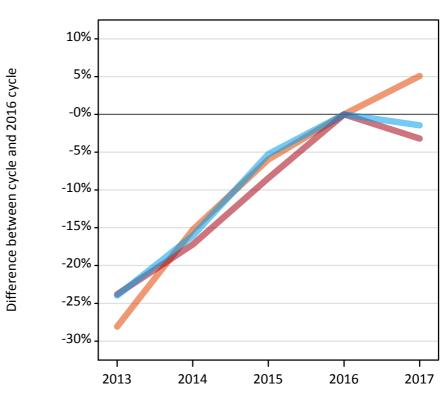
# A.5 All placed applicants from the EU - excluding UK: 8 days after A level results day

All placed applicants: difference between cycle and 2016 cycle

| Applicant type | Status | 2013 | 2014 | 2015 | 2016 | 2017 |
|----------------|--------|------|------|------|------|------|
| All applicants | Placed | -23% | -17% | -8%  | 0%   | -2%  |

## **A.6 Placed main scheme applicants from the EU - excluding UK: 8 days after A level results day** Selected placed routes: difference between cycle and 2016 cycle





**A.7 Placed main scheme applicants from the EU - excluding UK: 8 days after A level results day** All Main scheme placed routes (excluding Adjustment): applicants at 8 days after A level results day

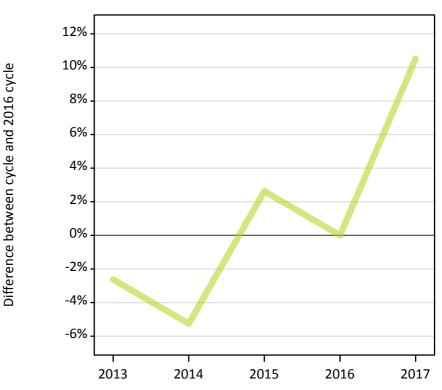
| Applicant type | Status             | 2013   | 2014   | 2015   | 2016   | 2017   |
|----------------|--------------------|--------|--------|--------|--------|--------|
| Main scheme    | Placed (Clearing)  | 820    | 970    | 1,070  | 1,140  | 1,200  |
|                | Placed (Firm)      | 18,730 | 20,350 | 22,510 | 24,580 | 23,800 |
|                | Placed (Insurance) | 1,600  | 1,760  | 1,990  | 2,100  | 2,070  |
|                | Placed (Other)     | 1,020  | 1,000  | 1,020  | 1,190  | 1,150  |

## **A.8 Placed main scheme applicants from the EU - excluding UK: 8 days after A level results day** Selected placed routes: difference between cycle and 2016 cycle

| Applicant type | Status             | 2013 | 2014 | 2015 | 2016 | 2017 |
|----------------|--------------------|------|------|------|------|------|
| Main scheme    | Placed (Clearing)  | -28% | -15% | -6%  | 0%   | 5%   |
|                | Placed (Firm)      | -24% | -17% | -8%  | 0%   | -3%  |
|                | Placed (Insurance) | -24% | -16% | -5%  | 0%   | -1%  |

## **A.9 Main scheme applicants placed through adjustment: 8 days after A level results day** Placed through adjustment: difference between cycle and 2016 cycle

Placed (Adjustment)



# **A.10 Main scheme applicants placed through adjustment: 8 days after A level results day** Placed through adjustment: applicants at 8 days after A level results day

| Applicant type | Status              | 2013 | 2014 | 2015 | 2016 | 2017 |
|----------------|---------------------|------|------|------|------|------|
| Main scheme    | Placed (Adjustment) | 40   | 40   | 40   | 40   | 40   |

### A.11 Main scheme applicants placed through adjustment: 8 days after A level results day

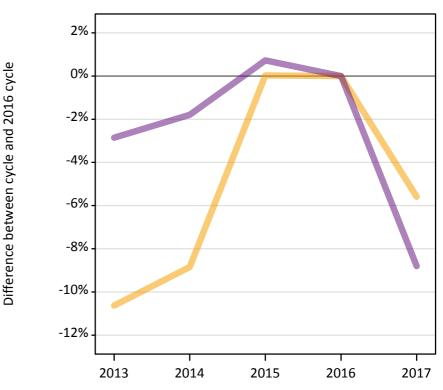
Placed through adjustment: difference between cycle and 2016 cycle

| Applicant type | Status              | 2013 | 2014 | 2015 | 2016 | 2017 |
|----------------|---------------------|------|------|------|------|------|
| Main scheme    | Placed (Adjustment) | -3%  | -5%  | 3%   | 0%   | 11%  |

# **A.12 Main scheme applicants not currently placed from the EU - excluding UK: 8 days after A level results day** Applicants in unplaced states: difference between cycle and 2016 cycle

Holding offer

Free to be placed in Clearing



**A.13 Main scheme applicants not currently placed from the EU - excluding UK: 8 days after A level results day** Applicants in unplaced states: applicants at 8 days after A level results day

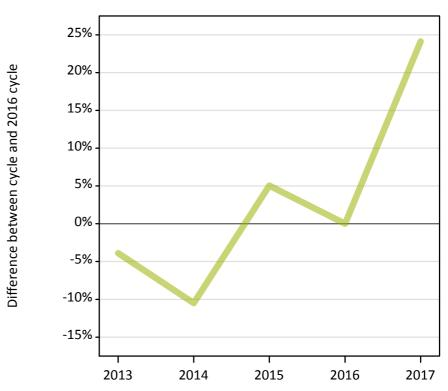
| Applicant type | Status                        | 2013   | 2014   | 2015   | 2016   | 2017   |
|----------------|-------------------------------|--------|--------|--------|--------|--------|
| Main scheme    | Holding offer                 | 5,850  | 5,970  | 6,550  | 6,550  | 6,180  |
|                | Free to be placed in Clearing | 14,070 | 14,220 | 14,590 | 14,480 | 13,210 |

**A.14 Main scheme applicants not currently placed from the EU - excluding UK: 8 days after A level results day** Applicants in unplaced states: difference between cycle and 2016 cycle

| Applicant type | Status                        | 2013 | 2014 | 2015 | 2016 | 2017 |
|----------------|-------------------------------|------|------|------|------|------|
| Main scheme    | Holding offer                 | -11% | -9%  | 0%   | 0%   | -6%  |
|                | Free to be placed in Clearing | -3%  | -2%  | 1%   | 0%   | -9%  |

## **A.15 Direct to Clearing applicants from the EU - excluding UK: 8 days after A level results day** Placed (Direct to Clearing): difference between cycle and 2016 cycle

Placed (Direct to Clearing)



**A.16 Direct to Clearing applicants from the EU - excluding UK: 8 days after A level results day** Direct to Clearing 8 days after A level results day

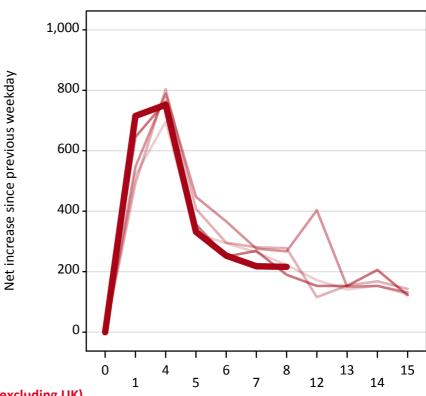
| Applicant type     | Status                      | 2013 | 2014 | 2015 | 2016 | 2017 |
|--------------------|-----------------------------|------|------|------|------|------|
| Direct to Clearing | Placed (Direct to Clearing) | 250  | 230  | 270  | 260  | 320  |
|                    | Other (Direct to Clearing)  | 360  | 360  | 370  | 330  | 330  |

**A.17 Direct to Clearing applicants from the EU - excluding UK: 8 days after A level results day** Placed (Direct to Clearing): difference between cycle and 2016 cycle

| Applicant type     | Status                      | 2013 | 2014 | 2015 | 2016 | 2017 |
|--------------------|-----------------------------|------|------|------|------|------|
| Direct to Clearing | Placed (Direct to Clearing) | -4%  | -11% | 5%   | 0%   | 24%  |

# **A.18 All Placed: Daily net change (from the EU - excluding UK)** Net increase since previous weekday (2017 cycle up to 8 days after A level results day)

| <br>2013 |
|----------|
| 2014     |
| <br>2015 |
| 2016     |
| 2017     |



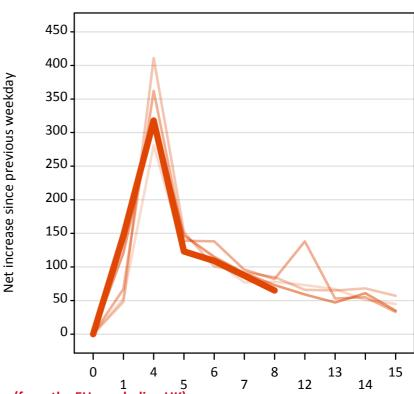
# A.19 All Placed: Daily net change (from the EU - excluding UK)

Net increase since previous weekday (2017 cycle up to 8 days after A level results day)

| Applicant status, days since A level results day |    | 2013 | 2014 | 2015 | 2016 | 2017 |
|--|----|------|------|------|------|------|
|  | 0  | 0    | 0    | 0    | 0    | 0    |
|  | 1  | 520  | 490  | 550  | 650  | 720  |
|  | 4  | 700  | 800  | 790  | 760  | 750  |
|  | 5  | 330  | 410  | 450  | 360  | 330  |
|  | 6  | 290  | 300  | 370  | 250  | 250  |
|  | 7  | 260  | 280  | 280  | 270  | 220  |
|  | 8  | 220  | 280  | 270  | 190  | 220  |
|  | 12 | 170  | 120  | 400  | 150  |      |
|  | 13 | 140  | 150  | 150  | 150  |      |
|  | 14 | 150  | 170  | 150  | 210  |      |
|  | 15 | 130  | 140  | 130  | 120  |      |

# **A.20 Placed through Clearing only: Daily net change (from the EU - excluding UK)** Net increase since previous weekday (2017 cycle up to 8 days after A level results day)



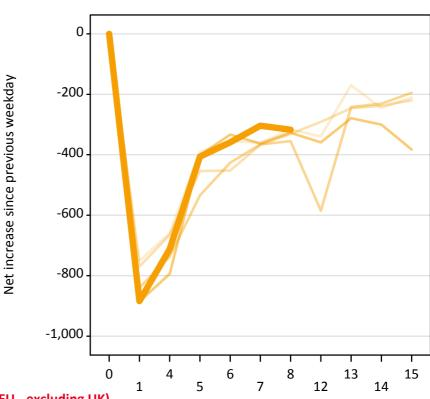


# **A.21 Placed through Clearing only: Daily net change (from the EU - excluding UK)** Net increase since previous weekday (2017 cycle up to 8 days after A level results day)

| Applicant status, days since A level results day |    | 2013 | 2014 | 2015 | 2016 | 2017 |
|--|----|------|------|------|------|------|
| Placed through Clearing only                     | 0  | 0    | 0    | 0    | 0    | 0    |
|  | 1  | 50   | 50   | 70   | 120  | 150  |
|  | 4  | 280  | 410  | 360  | 320  | 320  |
|  | 5  | 120  | 150  | 140  | 150  | 120  |
|  | 6  | 110  | 100  | 140  | 120  | 110  |
|  | 7  | 80   | 90   | 100  | 90   | 90   |
|  | 8  | 80   | 90   | 80   | 70   | 70   |
|  | 12 | 70   | 70   | 140  | 60   |      |
|  | 13 | 70   | 70   | 50   | 50   |      |
|  | 14 | 50   | 70   | 60   | 60   |      |
|  | 15 | 50   | 60   | 30   | 40   |      |

# **A.22 Holding Offer: Daily net change (from the EU - excluding UK)** Net increase since previous weekday (2017 cycle up to 8 days after A level results day)

| 2013     |
|----------|
| <br>2014 |
| <br>2015 |
| <br>2016 |
| 2017     |



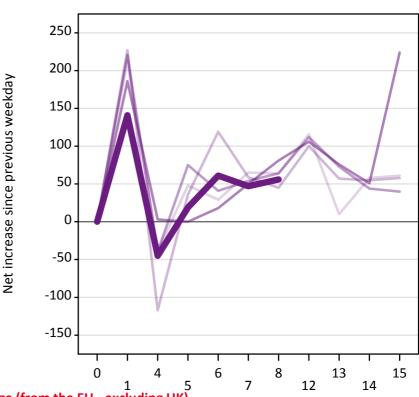
# A.23 Holding Offer: Daily net change (from the EU - excluding UK)

Net increase since previous weekday (2017 cycle up to 8 days after A level results day)

| Applicant status, days since A level results day |    | 2013 | 2014 | 2015 | 2016 | 2017 |
|--|----|------|------|------|------|------|
|  | 0  | 0    | 0    | 0    | 0    | 0    |
|  | 1  | -750 | -770 | -840 | -890 | -880 |
|  | 4  | -660 | -670 | -740 | -790 | -710 |
|  | 5  | -390 | -450 | -530 | -400 | -410 |
|  | 6  | -350 | -450 | -430 | -330 | -360 |
|  | 7  | -360 | -370 | -370 | -360 | -300 |
|  | 8  | -320 | -330 | -360 | -330 | -320 |
|  | 12 | -340 | -290 | -590 | -360 |      |
|  | 13 | -170 | -250 | -240 | -280 |      |
|  | 14 | -250 | -240 | -230 | -300 |      |
|  | 15 | -210 | -220 | -200 | -380 |      |

# **A.24 Free to be placed in Clearing: Daily net change (from the EU - excluding UK)** Net increase since previous weekday (2017 cycle up to 8 days after A level results day)





# A.25 Free to be placed in Clearing: Daily net change (from the EU - excluding UK) Net increase since previous weekday (2017 cycle up to 8 days after A level results day)

| Applicant status, days since A level results day |    | 2013 | 2014 | 2015 | 2016 | 2017 |
|--|----|------|------|------|------|------|
|  | 0  | 0    | 0    | 0    | 0    | 0    |
|  | 1  | 210  | 230  | 220  | 190  | 140  |
|  | 4  | -40  | -120 | -40  | 0    | -50  |
|  | 5  | 50   | 40   | 80   | 0    | 20   |
|  | 6  | 30   | 120  | 40   | 20   | 60   |
|  | 7  | 70   | 60   | 50   | 50   | 50   |
|  | 8  | 60   | 50   | 60   | 80   | 60   |
|  | 12 | 120  | 100  | 110  | 110  |      |
|  | 13 | 10   | 60   | 70   | 80   |      |
|  | 14 | 60   | 60   | 40   | 50   |      |
|  | 15 | 60   | 60   | 40   | 220  |      |