

Daily Clearing Analysis: Overview

B7 Nursing analysis at 00:05 on Friday 25 August 2017 (8 days after A level results day)

AB.1 Placed applicants to nursing from Northern Ireland, 2017 cycle

Applicant type	Status	2017
Main scheme	Placed (Clearing)	90
	Placed (Adjustment)	10
	Placed (Firm)	880
	Placed (Insurance)	30
	Placed (Other)	20
	Holding offer	60
	Free to be placed in Clearing	1,160
Direct to Clearing	Placed (Direct to Clearing)	0
	Other (Direct to Clearing)	0
All applicants	Placed	1,020

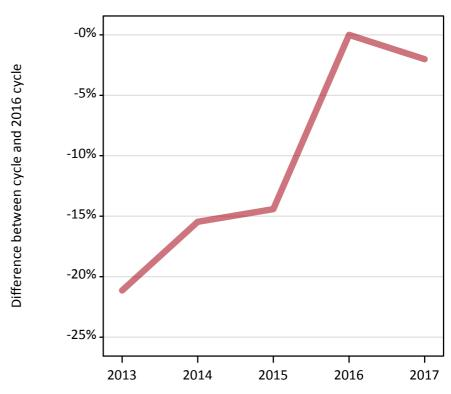
AB.2 Summary of nursing applicants who are placed, holding offers or free to be placed in Clearing (Northern Ireland)



AB.3 Placed applicants to nursing from Northern Ireland: 8 days after A level results day

Placed applicants to nursing: difference between cycle and 2016 cycle

Placed



AB.4 Placed applicants to nursing from Northern Ireland: 8 days after A level results day

Placed applicants to nursing: applicants at 8 days after A level results day

Applicant type	Status	2013	2014	2015	2016	2017
All applicants	Placed	820	880	890	1,040	1,020

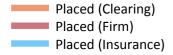
AB.5 Placed applicants to nursing from Northern Ireland: 8 days after A level results day

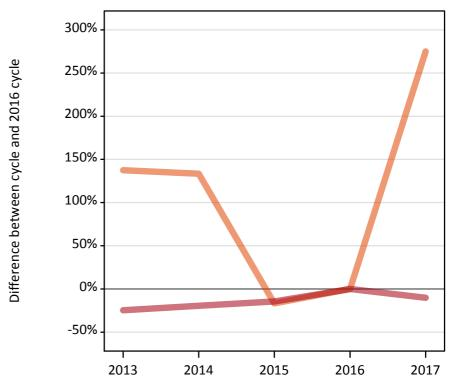
Placed applicants to nursing: difference between cycle and 2016 cycle

Applicant type	Status	2013	2014	2015	2016	2017
All applicants	Placed	-21%	-15%	-14%	0%	-2%

AB.6 Placed main scheme applicants to nursing from Northern Ireland: 8 days after A level results day

Selected placed routes: difference between cycle and 2016 cycle





AB.7 Placed main scheme applicants to nursing from Northern Ireland: 8 days after A level results day All Main scheme placed routes (excluding Adjustment): applicants at 8 days after A level results day

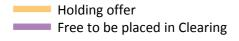
Applicant type	Status	2013	2014	2015	2016	2017
Main scheme	Placed (Clearing)	60	60	20	20	90
	Placed (Firm)	740	790	840	980	880
	Placed (Insurance)	20	30	20	30	30
	Placed (Other)	10	10	10	0	20

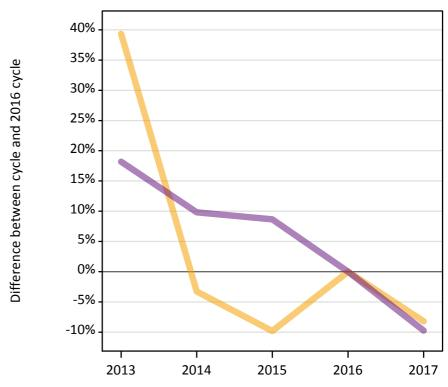
AB.8 Placed main scheme applicants to nursing from Northern Ireland: 8 days after A level results day Selected placed routes: difference between cycle and 2016 cycle

Applicant type	Status	2013	2014	2015	2016	2017
Main scheme	Placed (Clearing)	138%	133%	-17%	0%	275%
	Placed (Firm)	-25%	-20%	-15%	0%	-10%
	Placed (Insurance)	-52%	-19%	-35%	0%	-16%

	e applicants placed to nursing throu fustment: difference between cycle		lays after A	level results o	lay	
This chart is n	ot part of this report]					
	ne applicants placed to nursing thro lustment: applicants at 8 days after		days after A	level results	day	
Applicant type	Status	2013	2014	2015	2016	2017
Main scheme	Placed (Adjustment)	0	0	0	0	10
	ne applicants placed to nursing thro custment: difference between cycle	•	days after A	\ level results	day	
[This table is n	ot part of this report]					
Linia table is il	ot part or this report					

AB.12 Main scheme applicants to nursing not currently placed from Northern Ireland: 8 days after A level results day Applicants in unplaced states: difference between cycle and 2016 cycle





AB.13 Main scheme applicants to nursing not currently placed from Northern Ireland: 8 days after A level results day Applicants in unplaced states: applicants at 8 days after A level results day

Applicant type	Status	2013	2014	2015	2016	2017
Main scheme	Holding offer	90	60	60	60	60
	Free to be placed in Clearing	1,520	1,410	1,390	1,280	1,160

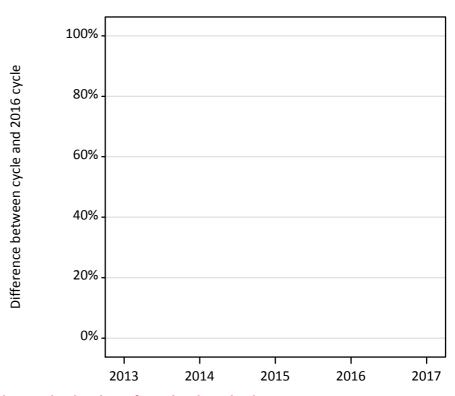
AB.14 Main scheme applicants to nursing not currently placed from Northern Ireland: 8 days after A level results day Applicants in unplaced states: difference between cycle and 2016 cycle

Applicant type	Status	2013	2014	2015	2016	2017
Main scheme	Holding offer	39%	-3%	-10%	0%	-8%
	Free to be placed in Clearing	18%	10%	9%	0%	-10%

AB.15 Direct to Clearing applicants from Northern Ireland: 8 days after A level results day

Placed (Direct to Clearing): difference between cycle and 2016 cycle

Placed (Direct to Clearing)



AB.16 Direct to Clearing applicants from Northern Ireland: 8 days after A level results day Direct to Clearing 8 days after A level results day

Applicant type	Status	2013	2014	2015	2016	2017
Direct to Clearing	Placed (Direct to Clearing)	0	0	0	0	0
	Other (Direct to Clearing)	0	0	0	0	0

AB.17 Direct to Clearing applicants from Northern Ireland: 8 days after A level results day

Placed (Direct to Clearing): difference between cycle and 2016 cycle

Applicant type	Status	2013	2014	2015	2016	2017
Direct to Clearing	Placed (Direct to Clearing)		0%		0%	0%