

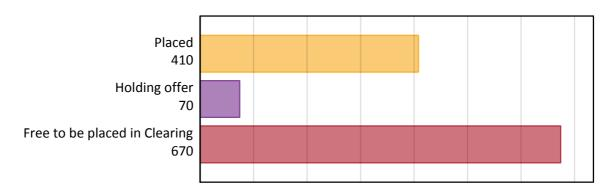
# **Daily Clearing Analysis: Overview**

B7 Nursing analysis at 00:05 on Wednesday 30 August 2017 (13 days after A level results day)

#### AB.1 Placed applicants to nursing from the EU - excluding UK, 2017 cycle

Applicant type	Status	2017
Main scheme	Placed (Clearing)	10
	Placed (Adjustment)	0
	Placed (Firm)	370
	Placed (Insurance)	10
	Placed (Other)	20
	Holding offer	70
	Free to be placed in Clearing	670
Direct to Clearing	Placed (Direct to Clearing)	0
	Other (Direct to Clearing)	10
All applicants	Placed	410

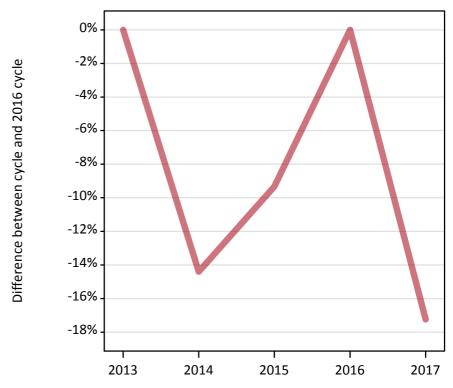
## AB.2 Summary of nursing applicants who are placed, holding offers or free to be placed in Clearing ( the EU - excluding UK )



#### AB.3 Placed applicants to nursing from the EU - excluding UK: 13 days after A level results day

Placed applicants to nursing: difference between cycle and 2016 cycle

Placed



**AB.4** Placed applicants to nursing from the EU - excluding UK: 13 days after A level results day Placed applicants to nursing: applicants at 13 days after A level results day

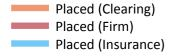
Applicant type	Status	2013	2014	2015	2016	2017
All applicants	Placed	490	420	450	490	410

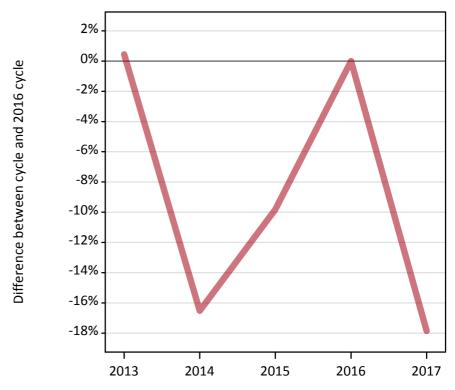
#### AB.5 Placed applicants to nursing from the EU - excluding UK: 13 days after A level results day

Placed applicants to nursing: difference between cycle and 2016 cycle

Applicant type	Status	2013	2014	2015	2016	2017
All applicants	Placed	0%	-14%	-9%	0%	-17%

#### AB.6 Placed main scheme applicants to nursing from the EU - excluding UK: 13 days after A level results day Selected placed routes: difference between cycle and 2016 cycle





AB.7 Placed main scheme applicants to nursing from the EU - excluding UK: 13 days after A level results day All Main scheme placed routes (excluding Adjustment): applicants at 13 days after A level results day

Applicant type	Status	2013	2014	2015	2016	2017
Main scheme	Placed (Clearing)	20	20	20	20	10
	Placed (Firm)	450	370	400	450	370
	Placed (Insurance)	10	10	10	10	10
	Placed (Other)	20	20	20	20	20

## AB.8 Placed main scheme applicants to nursing from the EU - excluding UK: 13 days after A level results day Selected placed routes: difference between cycle and 2016 cycle

Applicant type	Status	2013	2014	2015	2016	2017
Main scheme	Placed (Clearing)	-10%	-10%	-15%	0%	-35%
	Placed (Firm)	0%	-17%	-10%	0%	-18%
	Placed (Insurance)	20%	20%	0%	0%	60%

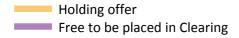
[This chart is n	ot part of this report]					
	ne applicants placed to nursing th justment: applicants at 13 days af			A level result	s day	
Applicant type	Status	2013	2014	2015	2016	2017
Main scheme	Placed (Adjustment)	0	0	0	0	(
AB.11 Main schem	ne applicants placed to nursing th	rough adjustment: 13	B days after A	A level result	s day	
Placed through adj	iustment: difference between cyc	le and 2016 cycle				
[This table is n	ot part of this report]					

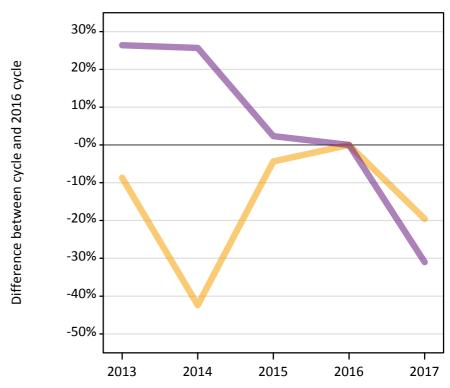
AB.9 Main scheme applicants placed to nursing through adjustment: 13 days after A level results day

Placed through adjustment: difference between cycle and 2016 cycle

#### AB.12 Main scheme applicants to nursing not currently placed from the EU - excluding UK: 13 days after A level results day

Applicants in unplaced states: difference between cycle and 2016 cycle





AB.13 Main scheme applicants to nursing not currently placed from the EU - excluding UK: 13 days after A level results day

Applicants in unplaced states: applicants at 13 days after A level results day

Applicant type	Status	2013	2014	2015	2016	2017
Main scheme	Holding offer	80	50	90	90	70
	Free to be placed in Clearing	1,240	1,230	1,000	980	670

## AB.14 Main scheme applicants to nursing not currently placed from the EU - excluding UK: 13 days after A level results day

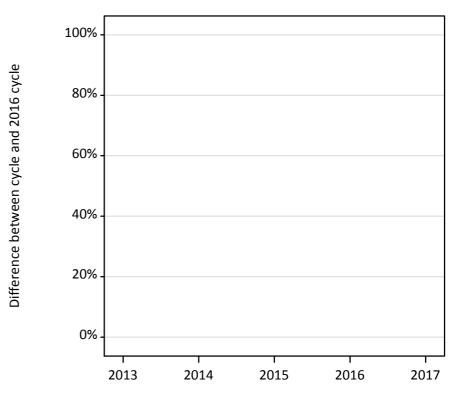
Applicants in unplaced states: difference between cycle and 2016 cycle

Applicant type	Status	2013	2014	2015	2016	2017
Main scheme	Holding offer	-9%	-42%	-4%	0%	-20%
	Free to be placed in Clearing	26%	26%	2%	0%	-31%

#### AB.15 Direct to Clearing applicants from the EU - excluding UK: 13 days after A level results day

Placed (Direct to Clearing): difference between cycle and 2016 cycle

Placed (Direct to Clearing)



AB.16 Direct to Clearing applicants from the EU - excluding UK: 13 days after A level results day Direct to Clearing 13 days after A level results day

Applicant type	Status	2013	2014	2015	2016	2017
Direct to Clearing	Placed (Direct to Clearing)	0	0	0	0	0
	Other (Direct to Clearing)	0	10	10	0	10

## AB.17 Direct to Clearing applicants from the EU - excluding UK: 13 days after A level results day Placed (Direct to Clearing): difference between cycle and 2016 cycle

Applicant type Status	201	3 2014	2015	2016	2017
Direct to Clearing Placed	(Direct to Clearing) 09	33%	-33%	0%	-67%