

Daily Clearing Analysis: Overview

B7 Nursing analysis at 00:05 on Wednesday 30 August 2017 (13 days after A level results day)

AB.1 Placed applicants to nursing from Northern Ireland, 2017 cycle

Applicant type	Status	2017
Main scheme	Placed (Clearing)	100
	Placed (Adjustment)	10
	Placed (Firm)	890
	Placed (Insurance)	20
	Placed (Other)	20
	Holding offer	40
	Free to be placed in Clearing	1,170
Direct to Clearing	Placed (Direct to Clearing)	0
	Other (Direct to Clearing)	0
All applicants	Placed	1,040

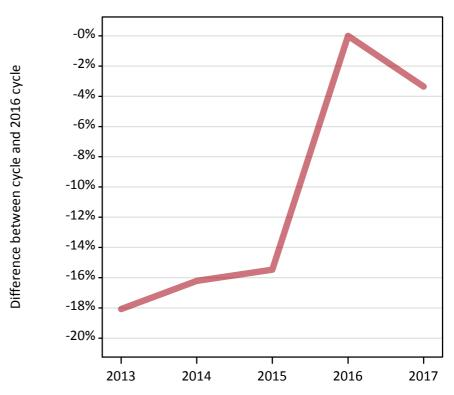
AB.2 Summary of nursing applicants who are placed, holding offers or free to be placed in Clearing (Northern Ireland)



AB.3 Placed applicants to nursing from Northern Ireland: 13 days after A level results day

Placed applicants to nursing: difference between cycle and 2016 cycle

Placed



AB.4 Placed applicants to nursing from Northern Ireland: 13 days after A level results day

Placed applicants to nursing: applicants at 13 days after A level results day

Applicant type	Status	2013	2014	2015	2016	2017
All applicants	Placed	880	900	910	1,070	1,040

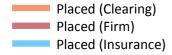
AB.5 Placed applicants to nursing from Northern Ireland: 13 days after A level results day

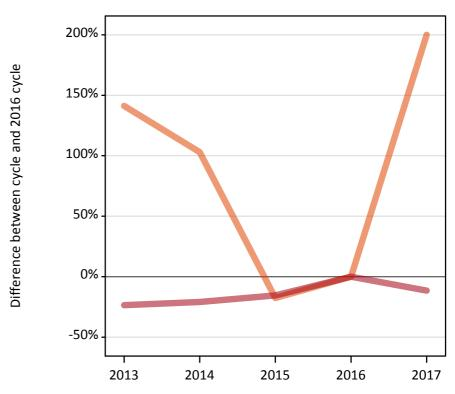
Placed applicants to nursing: difference between cycle and 2016 cycle

Applicant type	Status	2013	2014	2015	2016	2017
All applicants	Placed	-18%	-16%	-15%	0%	-3%

AB.6 Placed main scheme applicants to nursing from Northern Ireland: 13 days after A level results day

Selected placed routes: difference between cycle and 2016 cycle





AB.7 Placed main scheme applicants to nursing from Northern Ireland: 13 days after A level results day All Main scheme placed routes (excluding Adjustment): applicants at 13 days after A level results day

Applicant type	Status	2013	2014	2015	2016	2017
Main scheme	Placed (Clearing)	80	70	30	30	100
	Placed (Firm)	770	790	850	1,000	890
	Placed (Insurance)	20	30	20	30	20
	Placed (Other)	10	10	10	10	20

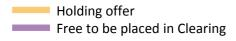
AB.8 Placed main scheme applicants to nursing from Northern Ireland: 13 days after A level results day Selected placed routes: difference between cycle and 2016 cycle

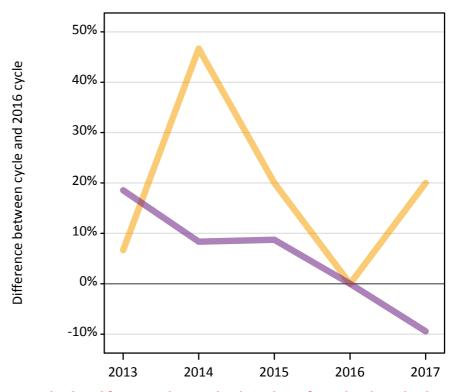
Applicant type	Status	2013	2014	2015	2016	2017
Main scheme	Placed (Clearing)	141%	103%	-18%	0%	200%
	Placed (Firm)	-24%	-21%	-15%	0%	-11%
	Placed (Insurance)	-32%	-6%	-32%	0%	-23%

[This chart is n	ot part of this report]					
AP 10 Main cohom	a applicants placed to pursing the	ough adjustments 13	dove ofter	A lovel recult	e dov	
	e applicants placed to nursing throustment: applicants at 13 days afte			A level result	s uay	
Applicant type	Status	2013	2014	2015	2016	2017
Main scheme	Placed (Adjustment)	0	0	0	0	10
AB.11 Main schem	e applicants placed to nursing thro	ough adiustment: 13	davs after	A level result	s dav	
	ustment: difference between cycle		, , , , , , , , , , , , , , , , , , , ,		,	
[This table is n	ot part of this report]					

AB.9 Main scheme applicants placed to nursing through adjustment: 13 days after A level results day

Placed through adjustment: difference between cycle and 2016 cycle





AB.13 Main scheme applicants to nursing not currently placed from Northern Ireland: 13 days after A level results day Applicants in unplaced states: applicants at 13 days after A level results day

Applicant type	Status	2013	2014	2015	2016	2017
Main scheme	Holding offer	30	40	40	30	40
	Free to be placed in Clearing	1,530	1,400	1,410	1,290	1,170

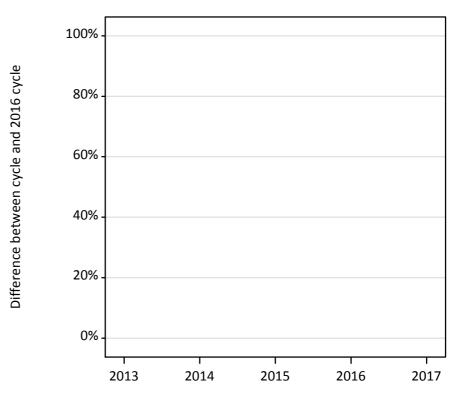
AB.14 Main scheme applicants to nursing not currently placed from Northern Ireland: 13 days after A level results day Applicants in unplaced states: difference between cycle and 2016 cycle

Applicant type	Status	2013	2014	2015	2016	2017
Main scheme	Holding offer	7%	47%	20%	0%	20%
	Free to be placed in Clearing	19%	8%	9%	0%	-9%

AB.15 Direct to Clearing applicants from Northern Ireland: 13 days after A level results day

Placed (Direct to Clearing): difference between cycle and 2016 cycle

Placed (Direct to Clearing)



AB.16 Direct to Clearing applicants from Northern Ireland: 13 days after A level results day Direct to Clearing 13 days after A level results day

Applicant type	Status	2013	2014	2015	2016	2017
Direct to Clearing	Placed (Direct to Clearing)	0	0	0	0	0
	Other (Direct to Clearing)	0	0	0	0	0

AB.17 Direct to Clearing applicants from Northern Ireland: 13 days after A level results day

Placed (Direct to Clearing): difference between cycle and 2016 cycle

Applicant type	Status	2013	2014	2015	2016	2017
Direct to Clearing	Placed (Direct to Clearing)	50%	-100%	-50%	0%	-100%