

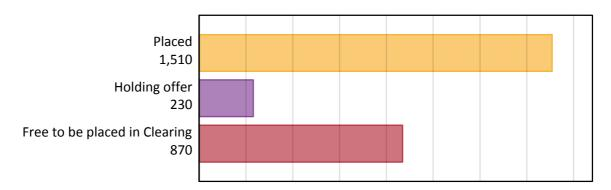
Daily Clearing Analysis: Overview

B7 Nursing analysis at 00:05 on Wednesday 30 August 2017 (13 days after A level results day)

AB.1 Placed applicants to nursing from Wales, 2017 cycle

Applicant type	Status	2017
Main scheme	Placed (Clearing)	90
Triam seneme	Placed (Adjustment)	0
	Placed (Firm)	1,330
	Placed (Insurance)	20
	Placed (Other)	50
	Holding offer	230
	Free to be placed in Clearing	870
Direct to Clearing	Placed (Direct to Clearing)	20
Direct to Cicaring	Other (Direct to Clearing)	20
All applicants	Placed	1.510

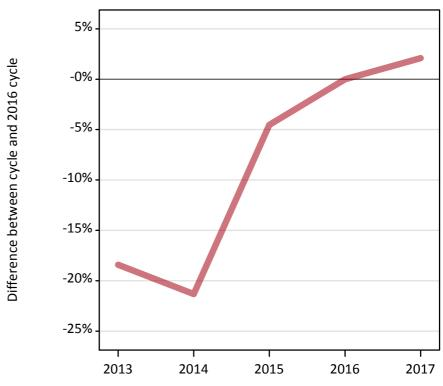
AB.2 Summary of nursing applicants who are placed, holding offers or free to be placed in Clearing (Wales)



AB.3 Placed applicants to nursing from Wales: 13 days after A level results day

Placed applicants to nursing: difference between cycle and 2016 cycle

Placed



AB.4 Placed applicants to nursing from Wales: 13 days after A level results day

Placed applicants to nursing: applicants at 13 days after A level results day

Applicant type	Status	2013	2014	2015	2016	2017
All applicants	Placed	1,210	1,160	1,410	1,480	1,510

AB.5 Placed applicants to nursing from Wales: 13 days after A level results day

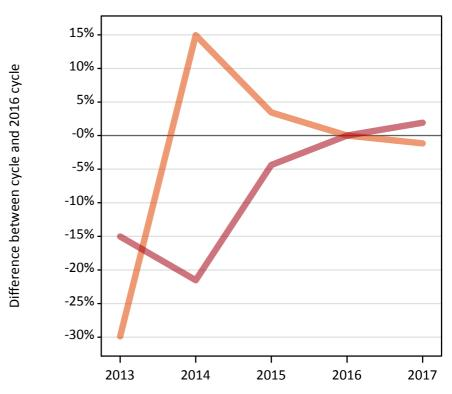
Placed applicants to nursing: difference between cycle and 2016 cycle

Applicant type S	Status	2013	2014	2015	2016	2017
All applicants F	Placed	-18%	-21%	-5%	0%	2%

AB.6 Placed main scheme applicants to nursing from Wales: 13 days after A level results day

Selected placed routes: difference between cycle and 2016 cycle

Placed (Clearing)
Placed (Firm)
Placed (Insurance)



AB.7 Placed main scheme applicants to nursing from Wales: 13 days after A level results day
All Main scheme placed routes (excluding Adjustment): applicants at 13 days after A level results day

Applicant type	Status	2013	2014	2015	2016	2017
Main scheme	Placed (Clearing)	60	100	90	90	90
	Placed (Firm)	1,110	1,020	1,250	1,310	1,330
	Placed (Insurance)	10	20	30	30	20
	Placed (Other)	20	20	30	50	50

AB.8 Placed main scheme applicants to nursing from Wales: 13 days after A level results day Selected placed routes: difference between cycle and 2016 cycle

Applicant type	Status	2013	2014	2015	2016	2017
Main scheme	Placed (Clearing)	-30%	15%	3%	0%	-1%
	Placed (Firm)	-15%	-22%	-4%	0%	2%
	Placed (Insurance)	-72%	-45%	-14%	0%	-41%

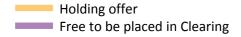
[This chart is n	ot part of this report]					
	ne applicants placed to nursing the fustment: applicants at 13 days aft			A level result	s day	
Applicant type	Status	2013	2014	2015	2016	2017
Main scheme	Placed (Adjustment)	0	0	0	0	(
AB.11 Main schem	ne applicants placed to nursing th	rough adjustment: 13	B days after <i>i</i>	A level result	s day	
Placed through adj	ustment: difference between cycl	le and 2016 cycle				
[This table is n	ot part of this report]					

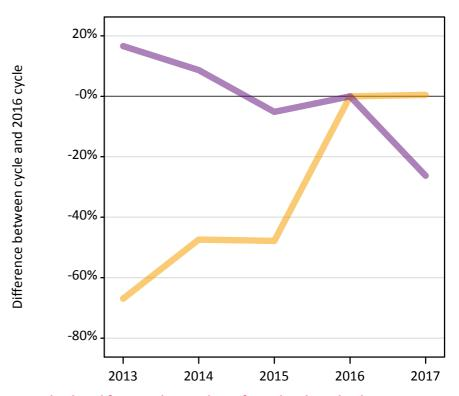
AB.9 Main scheme applicants placed to nursing through adjustment: 13 days after A level results day

Placed through adjustment: difference between cycle and 2016 cycle

AB.12 Main scheme applicants to nursing not currently placed from Wales: 13 days after A level results day

Applicants in unplaced states: difference between cycle and 2016 cycle





AB.13 Main scheme applicants to nursing not currently placed from Wales: **13** days after A level results day Applicants in unplaced states: applicants at 13 days after A level results day

Applicant type	Status	2013	2014	2015	2016	2017
Main scheme	Holding offer	80	120	120	230	230
	Free to be placed in Clearing	1,380	1,280	1,120	1,180	870

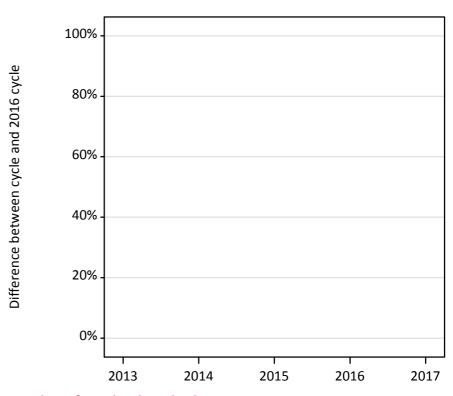
AB.14 Main scheme applicants to nursing not currently placed from Wales: 13 days after A level results day Applicants in unplaced states: difference between cycle and 2016 cycle

Applicant type	Status	2013	2014	2015	2016	2017
Main scheme	Holding offer	-67%	-47%	-48%	0%	0%
	Free to be placed in Clearing	17%	9%	-5%	0%	-26%

AB.15 Direct to Clearing applicants from Wales: 13 days after A level results day

Placed (Direct to Clearing): difference between cycle and 2016 cycle

Placed (Direct to Clearing)



AB.16 Direct to Clearing applicants from Wales: 13 days after A level results day Direct to Clearing 13 days after A level results day

Applicant type	Status	2013	2014	2015	2016	2017
Direct to Clearing	Placed (Direct to Clearing)	10	0	20	10	20
	Other (Direct to Clearing)	0	0	0	0	20

AB.17 Direct to Clearing applicants from Wales: 13 days after A level results day

Placed (Direct to Clearing): difference between cycle and 2016 cycle

Applicant type Status	2013	2014	2015	2016	2017
Direct to Clearing Placed (Direct	to Clearing) -44%	-67%	78%	0%	133%