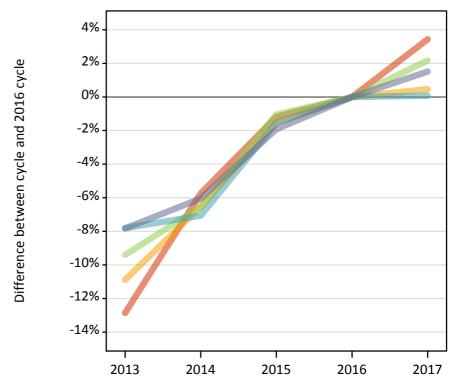


### **Daily Clearing Analysis: POLAR3**

Analysis at 00:05 on Friday 1 September 2017 (15 days after A level results day)
P.1 Placed 18 year old applicants from England by POLAR3 quintile: 15 days after A level results day
Placed 18 year old applicants: change relative to 2016 cycle totals

Quintile 1
Quintile 2
Quintile 3
Quintile 4
Quintile 5



#### P.2 Placed 18 year old applicants from England by POLAR3 quintile: 15 days after A level results day

| Applicant Status | POLAR3     | 2013   | 2014   | 2015   | 2016   | 2017   |
|------------------|------------|--------|--------|--------|--------|--------|
| Placed           | Quintile 1 | 19,500 | 21,090 | 22,110 | 22,370 | 23,140 |
|                  | Quintile 2 | 28,240 | 29,630 | 31,210 | 31,690 | 31,840 |
|                  | Quintile 3 | 36,370 | 37,520 | 39,720 | 40,140 | 41,010 |
|                  | Quintile 4 | 43,400 | 43,750 | 46,350 | 47,080 | 47,110 |
|                  | Quintile 5 | 57,180 | 58,290 | 60,840 | 62,030 | 62,970 |

### P.3 Placed 18 year old applicants from England by POLAR3 quintile: 15 days after A level results day

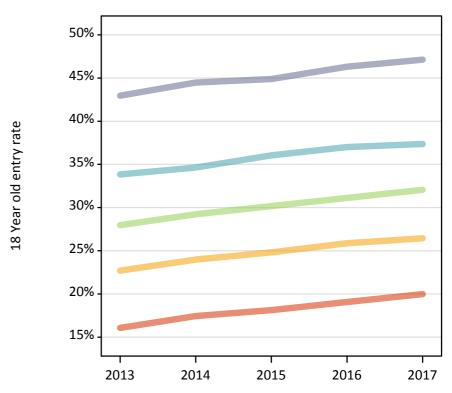
Placed 18 year old applicants: change relative to 2016 cycle totals

| Applicant Status | POLAR3     | 2013 | 2014 | 2015 | 2016 | 2017 |
|------------------|------------|------|------|------|------|------|
| Placed           | Quintile 1 | -13% | -6%  | -1%  | 0%   | 3%   |
|                  | Quintile 2 | -11% | -7%  | -1%  | 0%   | 0%   |
|                  | Quintile 3 | -9%  | -7%  | -1%  | 0%   | 2%   |
|                  | Quintile 4 | -8%  | -7%  | -2%  | 0%   | 0%   |
|                  | Quintile 5 | -8%  | -6%  | -2%  | 0%   | 2%   |

#### P.4 Placed 18 year old applicants from England by POLAR3 quintile: 15 days after A level results day

Placed 18 year old applicants: entry rate





P.5 Placed 18 year old applicants from England by POLAR3 quintile: 15 days after A level results day Placed 18 year old applicants: entry rate


| Applicant Status | POLAR3     | 2013  | 2014  | 2015  | 2016  | 2017  |
|------------------|------------|-------|-------|-------|-------|-------|
| Placed           | Quintile 1 | 16.1% | 17.4% | 18.1% | 19.1% | 20.0% |
|                  | Quintile 2 | 22.7% | 24.0% | 24.8% | 25.9% | 26.4% |
|                  | Quintile 3 | 28.0% | 29.2% | 30.2% | 31.1% | 32.1% |
|                  | Quintile 4 | 33.8% | 34.6% | 36.1% | 37.0% | 37.4% |
|                  | Quintile 5 | 43.0% | 44.5% | 44.9% | 46.3% | 47.1% |

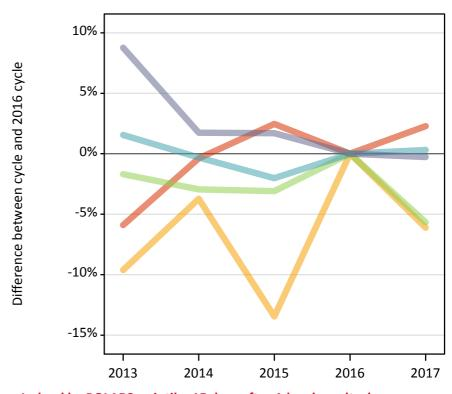
## P.6 Placed 18 year old applicants from England by POLAR3 quintile: 15 days after A level results day Placed 18 year old applicants: entry rate (indexed to 100 = Quintile 1)

| Applicant Status | POLAR3     | 2013 | 2014 | 2015 | 2016 | 2017 |
|------------------|------------|------|------|------|------|------|
| Placed           | Quintile 1 | 100  | 100  | 100  | 100  | 100  |
|                  | Quintile 2 | 141  | 137  | 137  | 136  | 132  |
|                  | Quintile 3 | 174  | 167  | 166  | 163  | 160  |
|                  | Quintile 4 | 211  | 199  | 199  | 194  | 187  |
|                  | Quintile 5 | 267  | 255  | 248  | 243  | 236  |

#### P.7 Placed 18 year old applicants from Northern Ireland by POLAR3 quintile: 15 days after A level results day

Placed 18 year old applicants: change relative to 2016 cycle totals





#### P.8 Placed 18 year old applicants from Northern Ireland by POLAR3 quintile: 15 days after A level results day


| Applicant Status | POLAR3     | 2013  | 2014  | 2015  | 2016  | 2017  |
|------------------|------------|-------|-------|-------|-------|-------|
| Placed           | Quintile 1 | 500   | 520   | 540   | 530   | 540   |
|                  | Quintile 2 | 800   | 850   | 770   | 880   | 830   |
|                  | Quintile 3 | 1,340 | 1,320 | 1,320 | 1,360 | 1,280 |
|                  | Quintile 4 | 2,620 | 2,580 | 2,530 | 2,580 | 2,590 |
|                  | Quintile 5 | 3,510 | 3,280 | 3,280 | 3,230 | 3,220 |

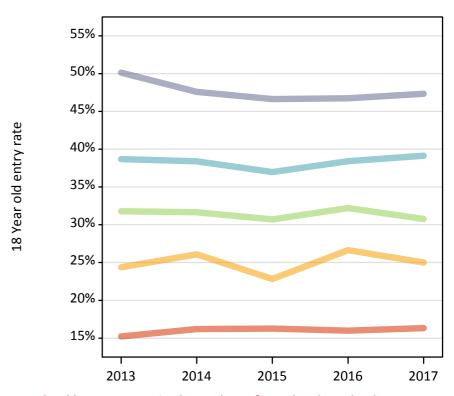
## P.9 Placed 18 year old applicants from Northern Ireland by POLAR3 quintile: 15 days after A level results day Placed 18 year old applicants: change relative to 2016 cycle totals

| Applicant Status | POLAR3     | 2013 | 2014 | 2015 | 2016 | 2017 |
|------------------|------------|------|------|------|------|------|
| Placed           | Quintile 1 | -6%  | -0%  | 2%   | 0%   | 2%   |
|                  | Quintile 2 | -10% | -4%  | -13% | 0%   | -6%  |
|                  | Quintile 3 | -2%  | -3%  | -3%  | 0%   | -6%  |
|                  | Quintile 4 | 2%   | -0%  | -2%  | 0%   | 0%   |
|                  | Quintile 5 | 9%   | 2%   | 2%   | 0%   | -0%  |

### P.10 Placed 18 year old applicants from Northern Ireland by POLAR3 quintile: 15 days after A level results day

Placed 18 year old applicants: entry rate





P.11 Placed 18 year old applicants from Northern Ireland by POLAR3 quintile: 15 days after A level results day Placed 18 year old applicants: entry rate


| Applicant Status | POLAR3     | 2013  | 2014  | 2015  | 2016  | 2017  |
|------------------|------------|-------|-------|-------|-------|-------|
| Placed           | Quintile 1 | 15.2% | 16.2% | 16.3% | 16.0% | 16.3% |
|                  | Quintile 2 | 24.4% | 26.1% | 22.8% | 26.6% | 25.0% |
|                  | Quintile 3 | 31.8% | 31.7% | 30.7% | 32.2% | 30.8% |
|                  | Quintile 4 | 38.7% | 38.4% | 37.0% | 38.4% | 39.1% |
|                  | Quintile 5 | 50.1% | 47.6% | 46.6% | 46.7% | 47.3% |

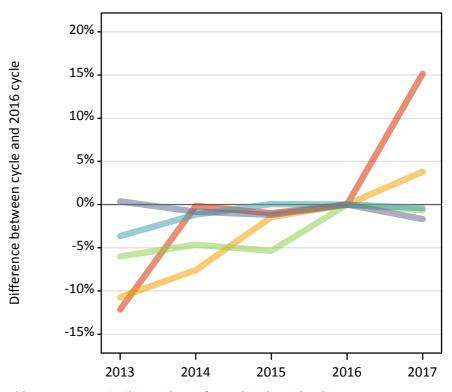
# P.12 Placed 18 year old applicants from Northern Ireland by POLAR3 quintile: 15 days after A level results day Placed 18 year old applicants: entry rate (indexed to 100 = Quintile 1)

| Applicant Status | POLAR3     | 2013 | 2014 | 2015 | 2016 | 2017 |
|------------------|------------|------|------|------|------|------|
| Placed           | Quintile 1 | 100  | 100  | 100  | 100  | 100  |
|                  | Quintile 2 | 160  | 161  | 140  | 167  | 153  |
|                  | Quintile 3 | 209  | 195  | 189  | 201  | 189  |
|                  | Quintile 4 | 254  | 237  | 227  | 240  | 240  |
|                  | Quintile 5 | 329  | 294  | 287  | 292  | 290  |

#### P.13 Placed 18 year old applicants from Scotland by POLAR3 quintile: 15 days after A level results day

Placed 18 year old applicants: change relative to 2016 cycle totals





P.14 Placed 18 year old applicants from Scotland by POLAR3 quintile: 15 days after A level results day


| Applicant Status | POLAR3     | 2013  | 2014  | 2015  | 2016  | 2017  |
|------------------|------------|-------|-------|-------|-------|-------|
| Placed           | Quintile 1 | 530   | 600   | 600   | 600   | 690   |
|                  | Quintile 2 | 1,340 | 1,390 | 1,480 | 1,500 | 1,560 |
|                  | Quintile 3 | 2,160 | 2,200 | 2,180 | 2,300 | 2,290 |
|                  | Quintile 4 | 3,300 | 3,390 | 3,430 | 3,430 | 3,420 |
|                  | Quintile 5 | 6,810 | 6,730 | 6,700 | 6,780 | 6,670 |

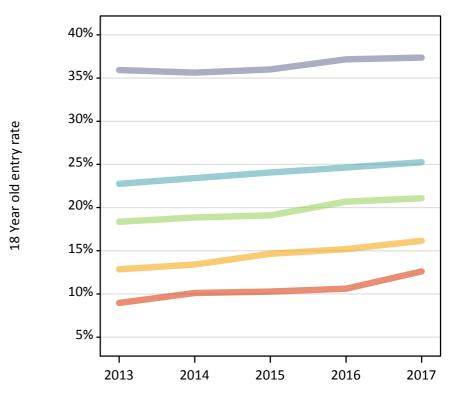
## P.15 Placed 18 year old applicants from Scotland by POLAR3 quintile: 15 days after A level results day Placed 18 year old applicants: change relative to 2016 cycle totals

| Applicant Status | POLAR3     | 2013 | 2014 | 2015 | 2016 | 2017 |
|------------------|------------|------|------|------|------|------|
| Placed           | Quintile 1 | -12% | -0%  | -1%  | 0%   | 15%  |
|                  | Quintile 2 | -11% | -8%  | -1%  | 0%   | 4%   |
|                  | Quintile 3 | -6%  | -5%  | -5%  | 0%   | -1%  |
|                  | Quintile 4 | -4%  | -1%  | 0%   | 0%   | -0%  |
|                  | Quintile 5 | 0%   | -1%  | -1%  | 0%   | -2%  |

#### P.16 Placed 18 year old applicants from Scotland by POLAR3 quintile: 15 days after A level results day

Placed 18 year old applicants: entry rate





P.17 Placed 18 year old applicants from Scotland by POLAR3 quintile: 15 days after A level results day Placed 18 year old applicants: entry rate

| Applicant Status | POLAR3     | 2013  | 2014  | 2015  | 2016  | 2017  |
|------------------|------------|-------|-------|-------|-------|-------|
| Placed           | Quintile 1 | 9.0%  | 10.1% | 10.3% | 10.6% | 12.6% |
|                  | Quintile 2 | 12.9% | 13.4% | 14.6% | 15.2% | 16.1% |
|                  | Quintile 3 | 18.4% | 18.8% | 19.1% | 20.7% | 21.1% |
|                  | Quintile 4 | 22.8% | 23.4% | 24.1% | 24.6% | 25.3% |
|                  | Quintile 5 | 35.9% | 35.6% | 36.0% | 37.2% | 37.4% |

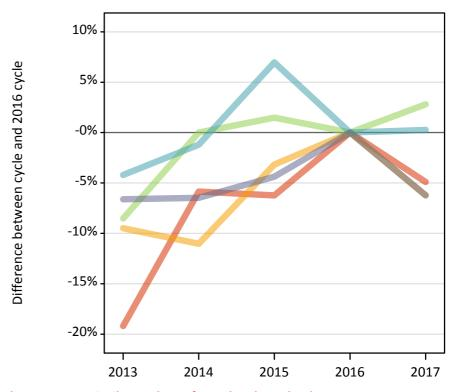
## P.18 Placed 18 year old applicants from Scotland by POLAR3 quintile: 15 days after A level results day Placed 18 year old applicants: entry rate (indexed to 100 = Quintile 1)

| Applicant Status | POLAR3     | 2013 | 2014 | 2015 | 2016 | 2017 |
|------------------|------------|------|------|------|------|------|
| Placed           | Quintile 1 | 100  | 100  | 100  | 100  | 100  |
|                  | Quintile 2 | 144  | 133  | 142  | 143  | 128  |
|                  | Quintile 3 | 205  | 186  | 186  | 195  | 167  |
|                  | Quintile 4 | 254  | 231  | 234  | 232  | 200  |
|                  | Quintile 5 | 401  | 352  | 350  | 350  | 296  |

#### P.19 Placed 18 year old applicants from Wales by POLAR3 quintile: 15 days after A level results day

Placed 18 year old applicants: change relative to 2016 cycle totals





P.20 Placed 18 year old applicants from Wales by POLAR3 quintile: 15 days after A level results day

| Applicant Status | POLAR3     | 2013  | 2014  | 2015  | 2016  | 2017  |
|------------------|------------|-------|-------|-------|-------|-------|
| Placed           | Quintile 1 | 1,270 | 1,480 | 1,480 | 1,570 | 1,500 |
|                  | Quintile 2 | 2,000 | 1,970 | 2,140 | 2,210 | 2,070 |
|                  | Quintile 3 | 1,600 | 1,750 | 1,780 | 1,750 | 1,800 |
|                  | Quintile 4 | 2,150 | 2,210 | 2,400 | 2,240 | 2,250 |
|                  | Quintile 5 | 2,640 | 2,650 | 2,710 | 2,830 | 2,650 |

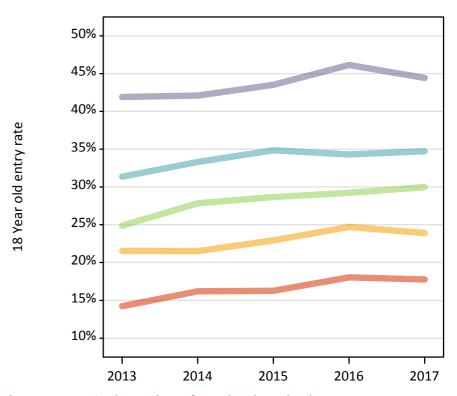
## **P.21 Placed 18 year old applicants from Wales by POLAR3 quintile: 15 days after A level results day** Placed 18 year old applicants: change relative to 2016 cycle totals

| Applicant Status | POLAR3     | 2013 | 2014 | 2015 | 2016 | 2017 |
|------------------|------------|------|------|------|------|------|
| Placed           | Quintile 1 | -19% | -6%  | -6%  | 0%   | -5%  |
|                  | Quintile 2 | -9%  | -11% | -3%  | 0%   | -6%  |
|                  | Quintile 3 | -9%  | 0%   | 1%   | 0%   | 3%   |
|                  | Quintile 4 | -4%  | -1%  | 7%   | 0%   | 0%   |
|                  | Quintile 5 | -7%  | -6%  | -4%  | 0%   | -6%  |

#### P.22 Placed 18 year old applicants from Wales by POLAR3 quintile: 15 days after A level results day

Placed 18 year old applicants: entry rate





P.23 Placed 18 year old applicants from Wales by POLAR3 quintile: 15 days after A level results day Placed 18 year old applicants: entry rate

| Applicant Status | POLAR3     | 2013  | 2014  | 2015  | 2016  | 2017  |
|------------------|------------|-------|-------|-------|-------|-------|
| Placed           | Quintile 1 | 14.2% | 16.2% | 16.3% | 18.0% | 17.8% |
|                  | Quintile 2 | 21.5% | 21.5% | 22.9% | 24.7% | 23.9% |
|                  | Quintile 3 | 24.9% | 27.8% | 28.7% | 29.2% | 30.0% |
|                  | Quintile 4 | 31.4% | 33.3% | 34.9% | 34.3% | 34.7% |
|                  | Quintile 5 | 41.9% | 42.1% | 43.5% | 46.1% | 44.4% |

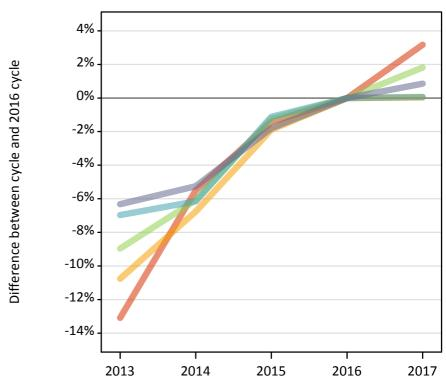
## **P.24** Placed 18 year old applicants from Wales by POLAR3 quintile: 15 days after A level results day Placed 18 year old applicants: entry rate (indexed to 100 = Quintile 1)

| Applicant Status | POLAR3     | 2013 | 2014 | 2015 | 2016 | 2017 |
|------------------|------------|------|------|------|------|------|
| Placed           | Quintile 1 | 100  | 100  | 100  | 100  | 100  |
|                  | Quintile 2 | 151  | 133  | 141  | 137  | 135  |
|                  | Quintile 3 | 175  | 172  | 176  | 162  | 169  |
|                  | Quintile 4 | 220  | 206  | 214  | 190  | 196  |
|                  | Quintile 5 | 295  | 260  | 268  | 256  | 250  |

#### P.25 Placed 18 year old applicants from the UK by POLAR3 quintile: 15 days after A level results day

Placed 18 year old applicants: change relative to 2016 cycle totals





P.26 Placed 18 year old applicants from the UK by POLAR3 quintile: 15 days after A level results day

| Applicant Status | POLAR3     | 2013   | 2014   | 2015   | 2016   | 2017   |
|------------------|------------|--------|--------|--------|--------|--------|
| Placed           | Quintile 1 | 21,790 | 23,690 | 24,720 | 25,070 | 25,870 |
|                  | Quintile 2 | 32,380 | 33,830 | 35,600 | 36,280 | 36,300 |
|                  | Quintile 3 | 41,470 | 42,780 | 44,990 | 45,550 | 46,380 |
|                  | Quintile 4 | 51,470 | 51,930 | 54,710 | 55,330 | 55,360 |
|                  | Quintile 5 | 70,140 | 70,940 | 73,530 | 74,870 | 75,510 |

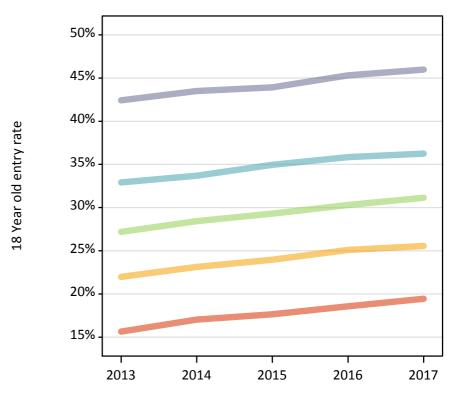
## **P.27 Placed 18 year old applicants from the UK by POLAR3 quintile: 15 days after A level results day** Placed 18 year old applicants: change relative to 2016 cycle totals

| Applicant Status | POLAR3     | 2013 | 2014 | 2015 | 2016 | 2017 |
|------------------|------------|------|------|------|------|------|
| Placed           | Quintile 1 | -13% | -6%  | -1%  | 0%   | 3%   |
|                  | Quintile 2 | -11% | -7%  | -2%  | 0%   | 0%   |
|                  | Quintile 3 | -9%  | -6%  | -1%  | 0%   | 2%   |
|                  | Quintile 4 | -7%  | -6%  | -1%  | 0%   | 0%   |
|                  | Quintile 5 | -6%  | -5%  | -2%  | 0%   | 1%   |

#### P.28 Placed 18 year old applicants from the UK by POLAR3 quintile: 15 days after A level results day

Placed 18 year old applicants: entry rate





P.29 Placed 18 year old applicants from the UK by POLAR3 quintile: 15 days after A level results day Placed 18 year old applicants: entry rate

| Applicant Status | POLAR3     | 2013  | 2014  | 2015  | 2016  | 2017  |
|------------------|------------|-------|-------|-------|-------|-------|
| Placed           | Quintile 1 | 15.6% | 17.0% | 17.6% | 18.6% | 19.4% |
|                  | Quintile 2 | 22.0% | 23.1% | 24.0% | 25.1% | 25.6% |
|                  | Quintile 3 | 27.2% | 28.4% | 29.3% | 30.3% | 31.1% |
|                  | Quintile 4 | 32.9% | 33.7% | 34.9% | 35.8% | 36.2% |
|                  | Quintile 5 | 42.4% | 43.5% | 43.9% | 45.3% | 46.0% |

## P.30 Placed 18 year old applicants from the UK by POLAR3 quintile: 15 days after A level results day Placed 18 year old applicants: entry rate (indexed to 100 = Quintile 1)

| Applicant Status | POLAR3     | 2013 | 2014 | 2015 | 2016 | 2017 |
|------------------|------------|------|------|------|------|------|
| Placed           | Quintile 1 | 100  | 100  | 100  | 100  | 100  |
|                  | Quintile 2 | 141  | 136  | 136  | 135  | 131  |
|                  | Quintile 3 | 174  | 167  | 166  | 163  | 160  |
|                  | Quintile 4 | 210  | 198  | 198  | 193  | 186  |
|                  | Quintile 5 | 271  | 255  | 249  | 244  | 236  |