UC\S

AB.1 Placed applicants to nursing from Scotland, 2017 cycle

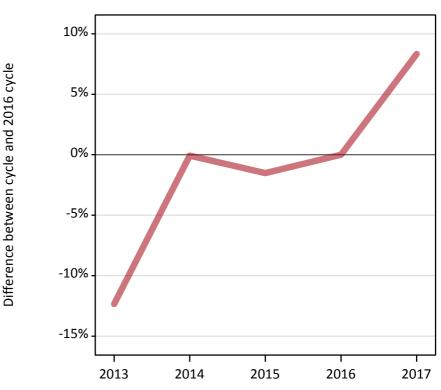
| Applicant type | Status | 2017 |
|--------------------|-------------------------------|-------|
| Main scheme | Placed (Clearing) | 80 |
| | Placed (Adjustment) | 0 |
| | Placed (Firm) | 2,850 |
| | Placed (Insurance) | 40 |
| | Placed (Other) | 140 |
| | Holding offer | 110 |
| | Free to be placed in Clearing | 1,900 |
| Direct to Clearing | Placed (Direct to Clearing) | 30 |
| | Other (Direct to Clearing) | 10 |
| All applicants | Placed | 3,150 |

AB.2 Summary of nursing applicants who are placed, holding offers or free to be placed in Clearing (Scotland)



AB.3 Placed applicants to nursing from Scotland: 15 days after A level results day Placed applicants to nursing: difference between cycle and 2016 cycle

Placed



AB.4 Placed applicants to nursing from Scotland: 15 days after A level results day Placed applicants to nursing: applicants at 15 days after A level results day

| Applicant type | Status | 2013 | 2014 | 2015 | 2016 | 2017 |
|----------------|--------|-------|-------|-------|-------|-------|
| All applicants | Placed | 2,550 | 2,910 | 2,860 | 2,910 | 3,150 |

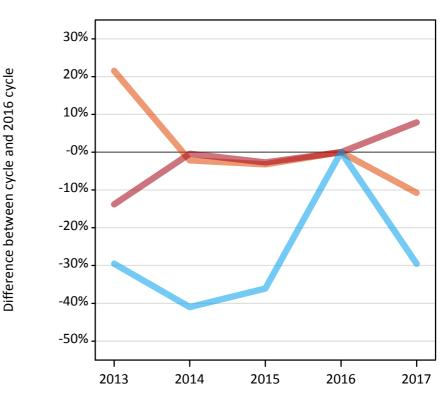
AB.5 Placed applicants to nursing from Scotland: 15 days after A level results day

Placed applicants to nursing: difference between cycle and 2016 cycle

| Applicant type | Status | 2013 | 2014 | 2015 | 2016 | 2017 |
|----------------|--------|------|------|------|------|------|
| All applicants | Placed | -12% | -0% | -2% | 0% | 8% |

AB.6 Placed main scheme applicants to nursing from Scotland: 15 days after A level results day Selected placed routes: difference between cycle and 2016 cycle





AB.7 Placed main scheme applicants to nursing from Scotland: 15 days after A level results day All Main scheme placed routes (excluding Adjustment): applicants at 15 days after A level results day

| Applicant type | Status | 2013 | 2014 | 2015 | 2016 | 2017 |
|----------------|--------------------|-------|-------|-------|-------|-------|
| Main scheme | Placed (Clearing) | 110 | 90 | 90 | 90 | 80 |
| | Placed (Firm) | 2,280 | 2,630 | 2,570 | 2,640 | 2,850 |
| | Placed (Insurance) | 40 | 40 | 40 | 60 | 40 |
| | Placed (Other) | 90 | 140 | 130 | 90 | 140 |

AB.8 Placed main scheme applicants to nursing from Scotland: 15 days after A level results day Selected placed routes: difference between cycle and 2016 cycle

2014 2015 2016 Applicant type Status 2013 2017 Main scheme Placed (Clearing) 22% -2% -3% 0% -11% Placed (Firm) -14% -0% -3% 0% 8% Placed (Insurance) -30% -41% -36% 0% -30%

[This chart is not part of this report]

AB.10 Main scheme applicants placed to nursing through adjustment: 15 days after A level results day Placed through adjustment: applicants at 15 days after A level results day

| Applicant type | Status | 2013 | 2014 | 2015 | 2016 | 2017 |
|----------------|---------------------|------|------|------|------|------|
| Main scheme | Placed (Adjustment) | 0 | 0 | 0 | 0 | 0 |

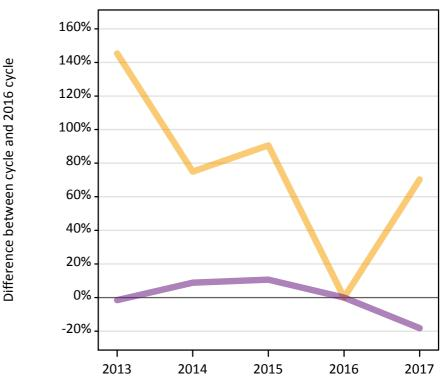
AB.11 Main scheme applicants placed to nursing through adjustment: 15 days after A level results day Placed through adjustment: difference between cycle and 2016 cycle

[This table is not part of this report]

AB.12 Main scheme applicants to nursing not currently placed from Scotland: 15 days after A level results day Applicants in unplaced states: difference between cycle and 2016 cycle

Holding offer

Free to be placed in Clearing



AB.13 Main scheme applicants to nursing not currently placed from Scotland: 15 days after A level results day Applicants in unplaced states: applicants at 15 days after A level results day

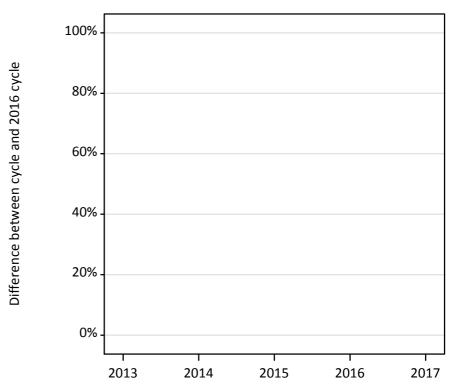
| Applicant type | Status | 2013 | 2014 | 2015 | 2016 | 2017 |
|----------------|-------------------------------|-------|-------|-------|-------|-------|
| Main scheme | Holding offer | 160 | 110 | 120 | 60 | 110 |
| | Free to be placed in Clearing | 2,290 | 2,530 | 2,570 | 2,330 | 1,900 |

AB.14 Main scheme applicants to nursing not currently placed from Scotland: 15 days after A level results day Applicants in unplaced states: difference between cycle and 2016 cycle

| Applicant type | Status | 2013 | 2014 | 2015 | 2016 | 2017 |
|----------------|-------------------------------|------|------|------|------|------|
| Main scheme | Holding offer | 145% | 75% | 91% | 0% | 70% |
| | Free to be placed in Clearing | -2% | 9% | 11% | 0% | -18% |

AB.15 Direct to Clearing applicants from Scotland: 15 days after A level results day Placed (Direct to Clearing): difference between cycle and 2016 cycle

Placed (Direct to Clearing)



AB.16 Direct to Clearing applicants from Scotland: 15 days after A level results day Direct to Clearing 15 days after A level results day

| Applicant type | Status | 2013 | 2014 | 2015 | 2016 | 2017 |
|--------------------|-----------------------------|------|------|------|------|------|
| Direct to Clearing | Placed (Direct to Clearing) | 20 | 10 | 30 | 20 | 30 |
| | Other (Direct to Clearing) | 10 | 10 | 50 | 20 | 10 |

AB.17 Direct to Clearing applicants from Scotland: 15 days after A level results day

Placed (Direct to Clearing): difference between cycle and 2016 cycle

| Applicant type | Status | 2013 | 2014 | 2015 | 2016 | 2017 |
|--------------------|-----------------------------|------|------|------|------|------|
| Direct to Clearing | Placed (Direct to Clearing) | -17% | -61% | 26% | 0% | 17% |