UCAS

AB.1 Placed applicants to nursing from England, 2017 cycle

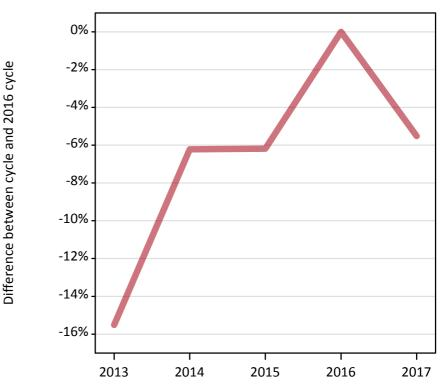
| Applicant type | Status | 2017 |
|--------------------|-------------------------------|--------|
| Main scheme | Placed (Clearing) | 1,600 |
| | Placed (Adjustment) | 10 |
| | Placed (Firm) | 17,340 |
| | Placed (Insurance) | 470 |
| | Placed (Other) | 940 |
| | Holding offer | 880 |
| | Free to be placed in Clearing | 13,460 |
| Direct to Clearing | Placed (Direct to Clearing) | 480 |
| | Other (Direct to Clearing) | 280 |
| All applicants | Placed | 20,820 |

AB.2 Summary of nursing applicants who are placed, holding offers or free to be placed in Clearing (England)



AB.3 Placed applicants to nursing from England: 28 days after A level results day Placed applicants to nursing: difference between cycle and 2016 cycle

Placed



AB.4 Placed applicants to nursing from England: 28 days after A level results day Placed applicants to nursing: applicants at 28 days after A level results day

| Applicant type | Status | 2013 | 2014 | 2015 | 2016 | 2017 |
|----------------|--------|--------|--------|--------|--------|--------|
| All applicants | Placed | 18,620 | 20,660 | 20,670 | 22,040 | 20,820 |

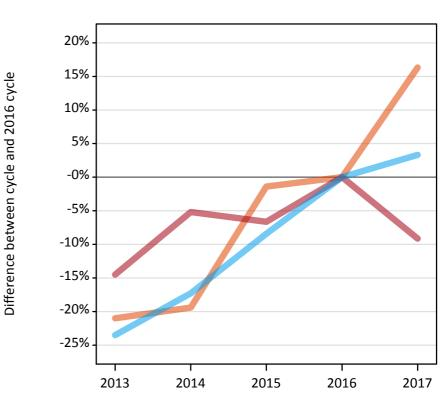
AB.5 Placed applicants to nursing from England: 28 days after A level results day

Placed applicants to nursing: difference between cycle and 2016 cycle

| Applicant type | Status | 2013 | 2014 | 2015 | 2016 | 2017 |
|----------------|--------|------|------|------|------|------|
| All applicants | Placed | -16% | -6% | -6% | 0% | -6% |

AB.6 Placed main scheme applicants to nursing from England: 28 days after A level results day Selected placed routes: difference between cycle and 2016 cycle

Placed (Clearing) Placed (Firm) Placed (Insurance)



AB.7 Placed main scheme applicants to nursing from England: 28 days after A level results day All Main scheme placed routes (excluding Adjustment): applicants at 28 days after A level results day

| Applicant type | Status | 2013 | 2014 | 2015 | 2016 | 2017 |
|----------------|--------------------|--------|--------|--------|--------|--------|
| Main scheme | Placed (Clearing) | 1,080 | 1,110 | 1,350 | 1,370 | 1,600 |
| | Placed (Firm) | 16,310 | 18,090 | 17,820 | 19,080 | 17,340 |
| | Placed (Insurance) | 350 | 370 | 410 | 450 | 470 |
| | Placed (Other) | 630 | 920 | 840 | 870 | 940 |

AB.8 Placed main scheme applicants to nursing from England: 28 days after A level results day Selected placed routes: difference between cycle and 2016 cycle

2014 2015 2016 2017 Applicant type Status 2013 Main scheme Placed (Clearing) -21% -19% -1% 0% 16% Placed (Firm) -15% -5% -7% 0% -9% Placed (Insurance) -24% -17% -8% 0% 3%

[This chart is not part of this report]

AB.10 Main scheme applicants placed to nursing through adjustment: 28 days after A level results day Placed through adjustment: applicants at 28 days after A level results day

| Applicant type | Status | 2013 | 2014 | 2015 | 2016 | 2017 |
|----------------|---------------------|------|------|------|------|------|
| Main scheme | Placed (Adjustment) | 10 | 10 | 10 | 0 | 10 |

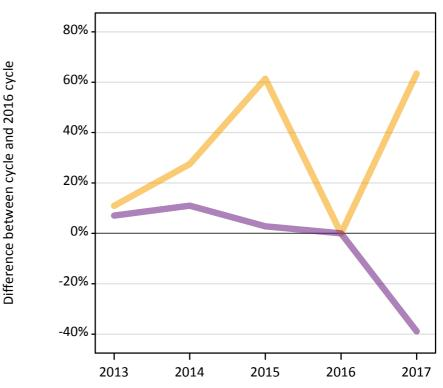
AB.11 Main scheme applicants placed to nursing through adjustment: 28 days after A level results day Placed through adjustment: difference between cycle and 2016 cycle

[This table is not part of this report]

AB.12 Main scheme applicants to nursing not currently placed from England: 28 days after A level results day Applicants in unplaced states: difference between cycle and 2016 cycle

Holding offer

Free to be placed in Clearing



AB.13 Main scheme applicants to nursing not currently placed from England: 28 days after A level results day Applicants in unplaced states: applicants at 28 days after A level results day

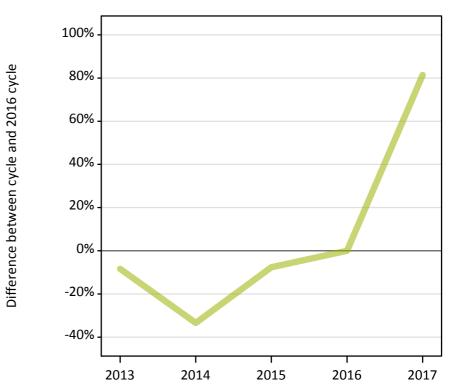
| Applicant type | Status | 2013 | 2014 | 2015 | 2016 | 2017 |
|----------------|-------------------------------|--------|--------|--------|--------|--------|
| Main scheme | Holding offer | 600 | 690 | 870 | 540 | 880 |
| | Free to be placed in Clearing | 23,570 | 24,440 | 22,630 | 22,020 | 13,460 |

AB.14 Main scheme applicants to nursing not currently placed from England: 28 days after A level results day Applicants in unplaced states: difference between cycle and 2016 cycle

| Applicant type | Status | 2013 | 2014 | 2015 | 2016 | 2017 |
|----------------|-------------------------------|------|------|------|------|------|
| Main scheme | Holding offer | 11% | 28% | 61% | 0% | 63% |
| | Free to be placed in Clearing | 7% | 11% | 3% | 0% | -39% |

AB.15 Direct to Clearing applicants from England: 28 days after A level results day Placed (Direct to Clearing): difference between cycle and 2016 cycle

Placed (Direct to Clearing)



AB.16 Direct to Clearing applicants from England: 28 days after A level results day Direct to Clearing 28 days after A level results day

| Applicant type | Status | 2013 | 2014 | 2015 | 2016 | 2017 |
|--------------------|-----------------------------|------|------|------|------|------|
| Direct to Clearing | Placed (Direct to Clearing) | 240 | 180 | 240 | 260 | 480 |
| | Other (Direct to Clearing) | 140 | 100 | 150 | 160 | 280 |

AB.17 Direct to Clearing applicants from England: 28 days after A level results day

Placed (Direct to Clearing): difference between cycle and 2016 cycle

| Applicant type | Status | 2013 | 2014 | 2015 | 2016 | 2017 |
|--------------------|-----------------------------|------|------|------|------|------|
| Direct to Clearing | Placed (Direct to Clearing) | -8% | -33% | -8% | 0% | 81% |