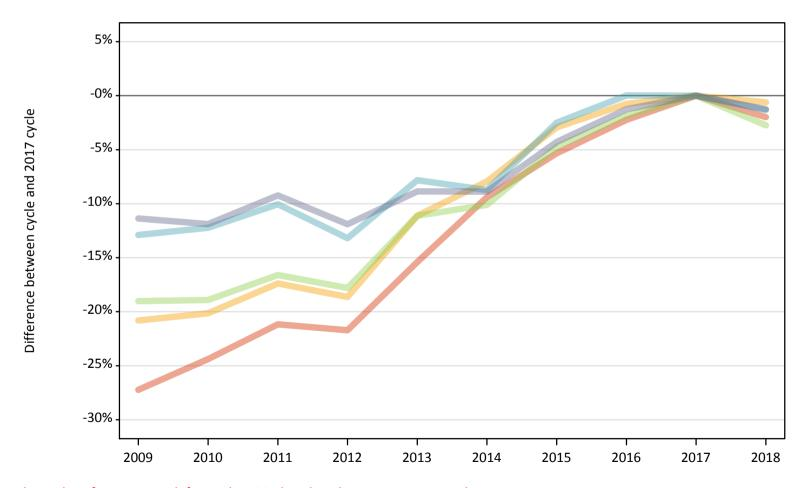




Analysis at 00:05 on Friday 17 August 2018 (1 day after A level results day)

P.1 Placed 18 year old applicants from England by POLAR3 quintile: 1 day after A level results day Placed 18 year old applicants: change relative to 2017 cycle totals





P.2 Placed 18 year old applicants from England by POLAR3 quintile: 1 day after A level results day

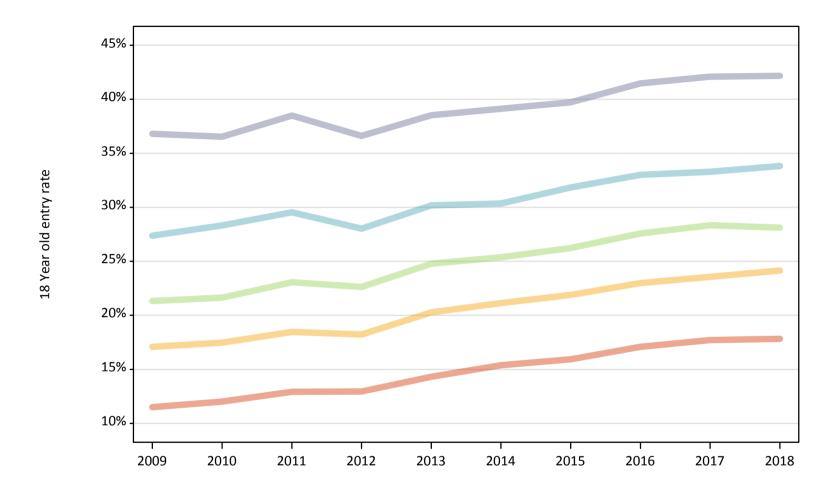
Applicant Status	POLAR3	2009	2010	2011	2012	2013	2014	2015	2016	2017	2018
Placed	Quintile 1	14,920	15,510	16,170	16,060	17,350	18,580	19,420	20,050	20,510	20,100
	Quintile 2	22,460	22,650	23,430	23,080	25,210	26,110	27,530	28,150	28,360	28,190
	Quintile 3	29,360	29,400	30,240	29,800	32,230	32,590	34,540	35,590	36,250	35,260
	Quintile 4	36,580	36,860	37,770	36,460	38,710	38,320	40,940	42,000	41,990	41,440
	Quintile 5	49,860	49,560	51,060	49,560	51,270	51,260	53,850	55,550	56,250	55,540

P.3 Placed 18 year old applicants from England by POLAR3 quintile: 1 day after A level results day

Placed 18 year old applicants: change relative to 2017 cycle totals

Applicant Status	POLAR3	2009	2010	2011	2012	2013	2014	2015	2016	2017	2018
Placed	Quintile 1	-27%	-24%	-21%	-22%	-15%	-9%	-5%	-2%	0%	-2%
	Quintile 2	-21%	-20%	-17%	-19%	-11%	-8%	-3%	-1%	0%	-1%
	Quintile 3	-19%	-19%	-17%	-18%	-11%	-10%	-5%	-2%	0%	-3%
	Quintile 4	-13%	-12%	-10%	-13%	-8%	-9%	-3%	0%	0%	-1%
	Quintile 5	-11%	-12%	-9%	-12%	-9%	-9%	-4%	-1%	0%	-1%





P.5 Placed 18 year old applicants from England by POLAR3 quintile: 1 day after A level results day

Placed 18 year old applicants: entry rate

Applicant Status	POLAR3	2009	2010	2011	2012	2013	2014	2015	2016	2017	2018
Placed	Quintile 1	11.5%	12.0%	12.9%	12.9%	14.3%	15.4%	15.9%	17.1%	17.7%	17.8%
	Quintile 2	17.1%	17.5%	18.5%	18.2%	20.3%	21.1%	21.9%	23.0%	23.6%	24.1%
	Quintile 3	21.3%	21.6%	23.1%	22.6%	24.8%	25.4%	26.2%	27.6%	28.3%	28.1%
	Quintile 4	27.4%	28.3%	29.5%	28.0%	30.2%	30.3%	31.8%	33.0%	33.3%	33.8%
	Quintile 5	36.8%	36.5%	38.5%	36.6%	38.5%	39.1%	39.7%	41.5%	42.1%	42.2%

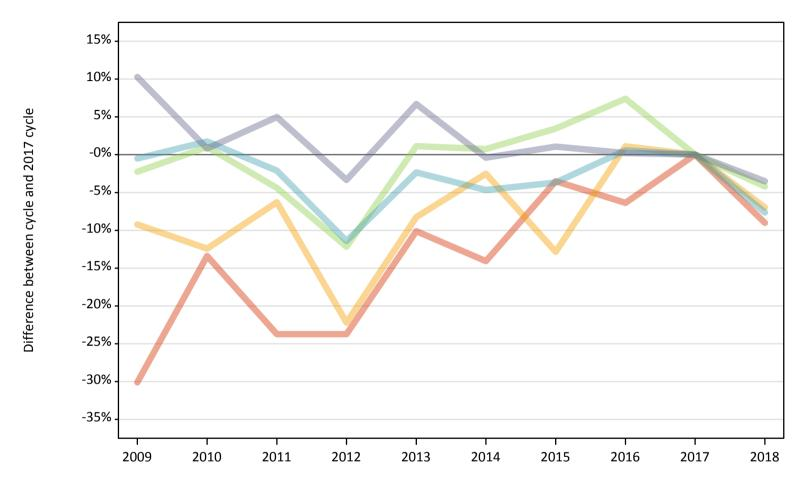
P.6 Placed 18 year old applicants from England by POLAR3 quintile: 1 day after A level results day

Applicant Status	POLAR3	2009	2010	2011	2012	2013	2014	2015	2016	2017	2018
Placed	Quintile 1	100	100	100	100	100	100	100	100	100	100
	Quintile 2	149	145	143	141	142	137	138	135	133	135
	Quintile 3	186	180	179	175	173	165	165	161	160	158
	Quintile 4	238	236	229	216	211	197	200	193	188	190
	Quintile 5	320	304	298	283	269	254	249	243	238	237

P.7 Placed 18 year old applicants from Northern Ireland by POLAR3 quintile: 1 day after A level results day

Placed 18 year old applicants: change relative to 2017 cycle totals





P.8 Placed 18 year old applicants from Northern Ireland by POLAR3 quintile: 1 day after A level results day

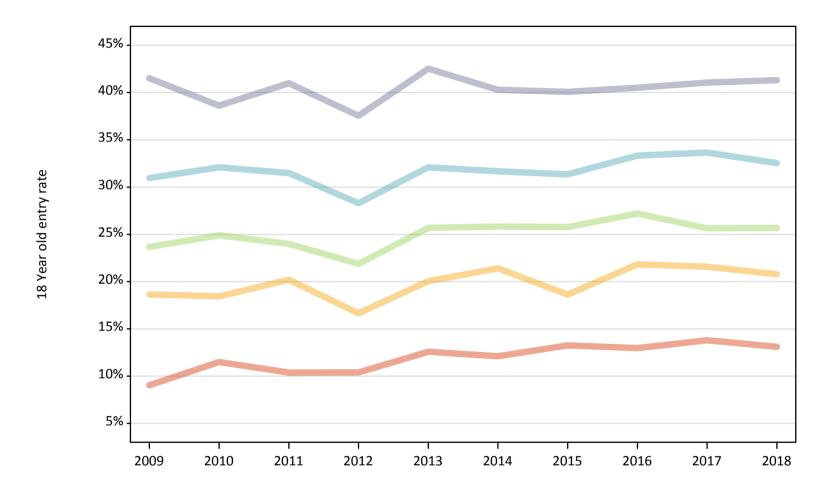
Applicant Status	POLAR3	2009	2010	2011	2012	2013	2014	2015	2016	2017	2018
Placed	Quintile 1	320	390	350	350	410	390	440	430	460	410
	Quintile 2	650	630	670	560	660	700	620	720	720	670
	Quintile 3	1,040	1,080	1,020	940	1,080	1,080	1,110	1,150	1,070	1,020
	Quintile 4	2,220	2,270	2,180	1,970	2,180	2,120	2,150	2,240	2,230	2,060
	Quintile 5	3,080	2,810	2,930	2,700	2,980	2,780	2,820	2,800	2,790	2,690

P.9 Placed 18 year old applicants from Northern Ireland by POLAR3 quintile: 1 day after A level results day

Placed 18 year old applicants: change relative to 2017 cycle totals

A	Applicant Status	POLAR3	2009	2010	2011	2012	2013	2014	2015	2016	2017	2018
F	Placed	Quintile 1	-30%	-13%	-24%	-24%	-10%	-14%	-4%	-6%	0%	-9%
		Quintile 2	-9%	-12%	-6%	-22%	-8%	-3%	-13%	1%	0%	-7%
		Quintile 3	-2%	1%	-4%	-12%	1%	1%	3%	7%	0%	-4%
		Quintile 4	-0%	2%	-2%	-11%	-2%	-5%	-4%	1%	0%	-8%
		Quintile 5	10%	1%	5%	-3%	7%	-0%	1%	0%	0%	-4%





P.11 Placed 18 year old applicants from Northern Ireland by POLAR3 quintile: 1 day after A level results day

Placed 18 year old applicants: entry rate

Applicant Status	POLAR3	2009	2010	2011	2012	2013	2014	2015	2016	2017	2018
Placed	Quintile 1	9.0%	11.5%	10.4%	10.4%	12.6%	12.1%	13.2%	13.0%	13.8%	13.1%
	Quintile 2	18.6%	18.4%	20.2%	16.6%	20.0%	21.4%	18.6%	21.8%	21.6%	20.8%
	Quintile 3	23.7%	24.9%	24.0%	21.9%	25.7%	25.8%	25.8%	27.2%	25.6%	25.7%
	Quintile 4	31.0%	32.1%	31.5%	28.3%	32.1%	31.7%	31.4%	33.3%	33.7%	32.5%
	Quintile 5	41.5%	38.6%	41.0%	37.5%	42.5%	40.3%	40.1%	40.5%	41.1%	41.3%

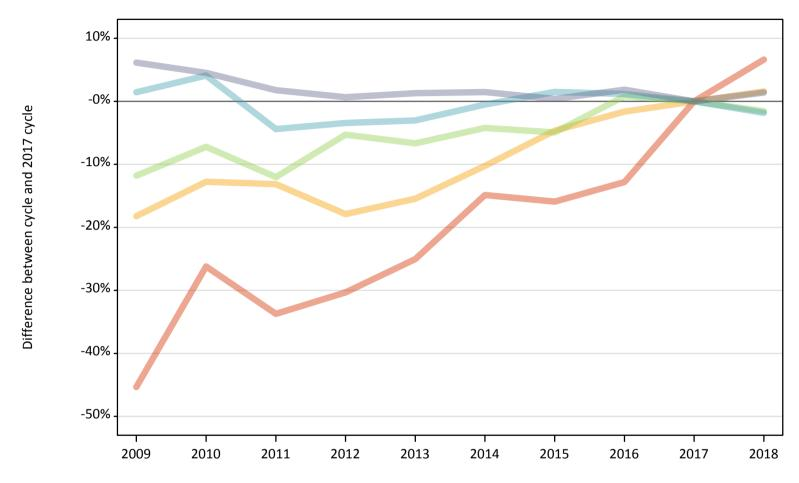
P.12 Placed 18 year old applicants from Northern Ireland by POLAR3 quintile: 1 day after A level results day

Applicant Status	POLAR3	2009	2010	2011	2012	2013	2014	2015	2016	2017	2018
Placed	Quintile 1	100	100	100	100	100	100	100	100	100	100
	Quintile 2	206	160	195	160	159	177	141	168	156	159
	Quintile 3	262	217	231	210	204	214	194	210	186	196
	Quintile 4	342	279	304	272	255	262	237	257	244	248
	Quintile 5	459	336	395	361	338	333	303	313	297	315

P.13 Placed 18 year old applicants from Scotland by POLAR3 quintile: 1 day after A level results day

Placed 18 year old applicants: change relative to 2017 cycle totals





P.14 Placed 18 year old applicants from Scotland by POLAR3 quintile: 1 day after A level results day

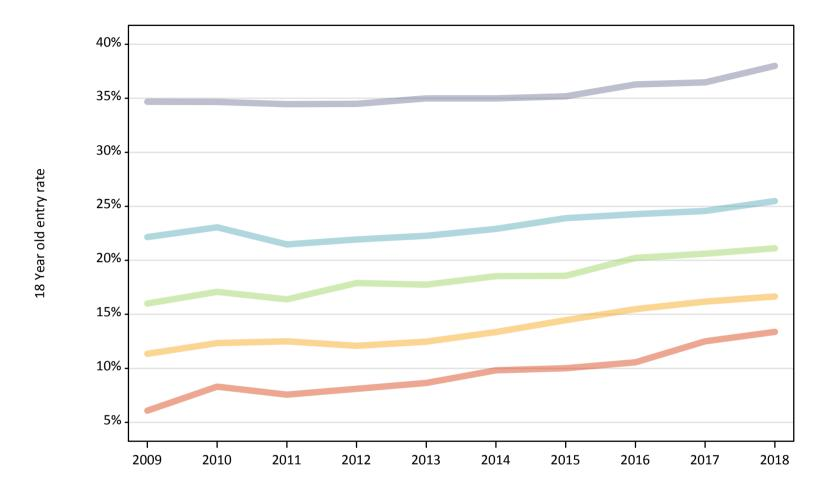
Applicant Status	POLAR3	2009	2010	2011	2012	2013	2014	2015	2016	2017	2018
Placed	Quintile 1	370	500	450	470	510	580	570	590	680	720
	Quintile 2	1,240	1,330	1,320	1,250	1,290	1,360	1,450	1,500	1,520	1,540
	Quintile 3	1,990	2,090	1,980	2,130	2,100	2,160	2,140	2,270	2,250	2,220
	Quintile 4	3,390	3,470	3,190	3,220	3,240	3,320	3,390	3,380	3,340	3,280
	Quintile 5	6,970	6,870	6,690	6,610	6,650	6,670	6,600	6,690	6,570	6,660

P.15 Placed 18 year old applicants from Scotland by POLAR3 quintile: 1 day after A level results day

Placed 18 year old applicants: change relative to 2017 cycle totals

Applicant Status	POLAR3	2009	2010	2011	2012	2013	2014	2015	2016	2017	2018
Placed	Quintile 1	-45%	-26%	-34%	-30%	-25%	-15%	-16%	-13%	0%	7%
	Quintile 2	-18%	-13%	-13%	-18%	-15%	-10%	-5%	-2%	0%	2%
	Quintile 3	-12%	-7%	-12%	-5%	-7%	-4%	-5%	1%	0%	-2%
	Quintile 4	1%	4%	-4%	-3%	-3%	-1%	1%	1%	0%	-2%
	Quintile 5	6%	5%	2%	1%	1%	1%	0%	2%	0%	1%





P.17 Placed 18 year old applicants from Scotland by POLAR3 quintile: 1 day after A level results day

Placed 18 year old applicants: entry rate

Applicant Status	POLAR3	2009	2010	2011	2012	2013	2014	2015	2016	2017	2018
Placed	Quintile 1	6.1%	8.3%	7.6%	8.1%	8.7%	9.8%	10.0%	10.6%	12.5%	13.4%
	Quintile 2	11.3%	12.3%	12.5%	12.1%	12.5%	13.4%	14.5%	15.5%	16.2%	16.7%
	Quintile 3	16.0%	17.1%	16.4%	17.9%	17.8%	18.5%	18.6%	20.2%	20.6%	21.1%
	Quintile 4	22.2%	23.1%	21.5%	21.9%	22.3%	22.9%	23.9%	24.3%	24.6%	25.5%
	Quintile 5	34.7%	34.7%	34.5%	34.5%	35.0%	35.0%	35.2%	36.3%	36.5%	38.0%

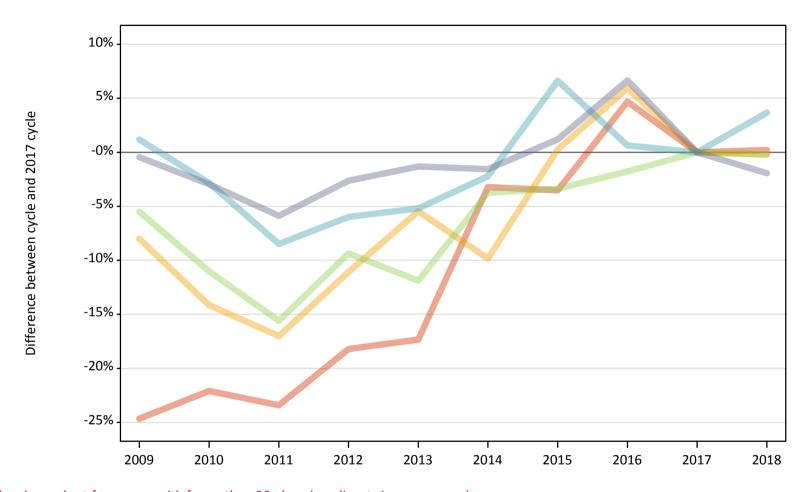
P.18 Placed 18 year old applicants from Scotland by POLAR3 quintile: 1 day after A level results day

Applicant Status	POLAR3	2009	2010	2011	2012	2013	2014	2015	2016	2017	2018
Placed	Quintile 1	100	100	100	100	100	100	100	100	100	100
	Quintile 2	186	148	165	149	144	136	145	147	129	125
	Quintile 3	263	205	217	221	205	189	186	192	165	158
	Quintile 4	364	277	284	271	257	233	239	230	197	191
	Quintile 5	570	417	455	426	404	356	352	344	292	284

P.19 Placed 18 year old applicants from Wales by POLAR3 quintile: 1 day after A level results day

Placed 18 year old applicants: change relative to 2017 cycle totals






P.20 Placed 18 year old applicants from Wales by POLAR3 quintile: 1 day after A level results day

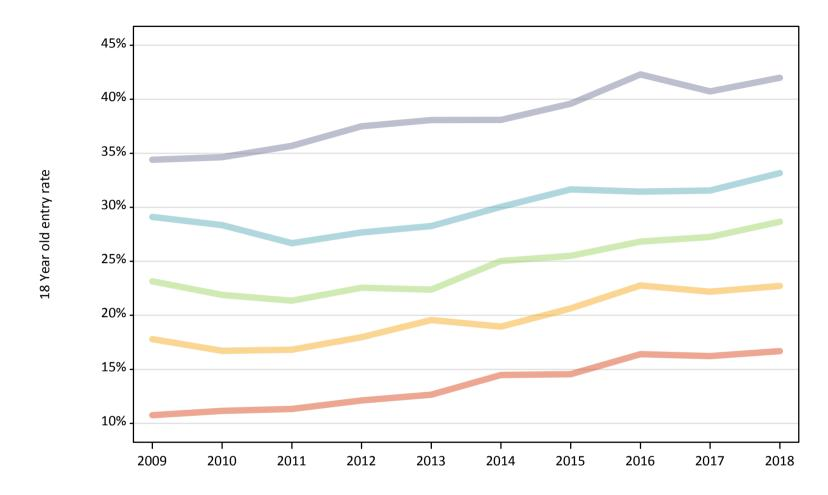
Applicant Status	POLAR3	2009	2010	2011	2012	2013	2014	2015	2016	2017	2018
Placed	Quintile 1	1,030	1,070	1,050	1,120	1,130	1,320	1,320	1,430	1,370	1,370
	Quintile 2	1,770	1,650	1,600	1,710	1,820	1,730	1,930	2,040	1,920	1,920
	Quintile 3	1,540	1,450	1,380	1,480	1,440	1,570	1,580	1,610	1,630	1,630
	Quintile 4	2,060	1,980	1,870	1,920	1,930	2,000	2,180	2,050	2,040	2,120
	Quintile 5	2,420	2,360	2,290	2,370	2,400	2,400	2,460	2,600	2,430	2,390

P.21 Placed 18 year old applicants from Wales by POLAR3 quintile: 1 day after A level results day

Placed 18 year old applicants: change relative to 2017 cycle totals

Applicant Status	POLAR3	2009	2010	2011	2012	2013	2014	2015	2016	2017	2018
Placed	Quintile 1	-25%	-22%	-23%	-18%	-17%	-3%	-4%	5%	0%	0%
	Quintile 2	-8%	-14%	-17%	-11%	-5%	-10%	0%	6%	0%	-0%
	Quintile 3	-6%	-11%	-16%	-9%	-12%	-4%	-3%	-2%	0%	-0%
	Quintile 4	1%	-3%	-8%	-6%	-5%	-2%	7%	1%	0%	4%
	Quintile 5	-0%	-3%	-6%	-3%	-1%	-2%	1%	7%	0%	-2%





P.23 Placed 18 year old applicants from Wales by POLAR3 quintile: 1 day after A level results day

Placed 18 year old applicants: entry rate

Applicant Status	POLAR3	2009	2010	2011	2012	2013	2014	2015	2016	2017	2018
Placed	Quintile 1	10.8%	11.2%	11.3%	12.1%	12.7%	14.5%	14.5%	16.4%	16.2%	16.7%
	Quintile 2	17.8%	16.7%	16.8%	18.0%	19.6%	19.0%	20.6%	22.8%	22.2%	22.7%
	Quintile 3	23.1%	21.9%	21.4%	22.6%	22.4%	25.0%	25.5%	26.8%	27.3%	28.7%
	Quintile 4	29.1%	28.4%	26.7%	27.7%	28.3%	30.0%	31.7%	31.5%	31.6%	33.2%
	Quintile 5	34.4%	34.6%	35.7%	37.5%	38.1%	38.1%	39.6%	42.3%	40.7%	42.0%

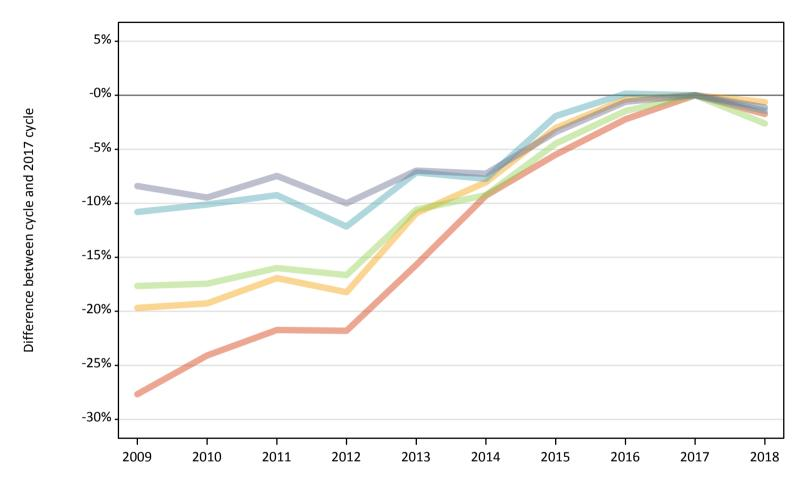
P.24 Placed 18 year old applicants from Wales by POLAR3 quintile: 1 day after A level results day

Applicant Status	POLAR3	2009	2010	2011	2012	2013	2014	2015	2016	2017	2018
Placed	Quintile 1	100	100	100	100	100	100	100	100	100	100
	Quintile 2	166	150	148	148	155	131	142	139	137	136
	Quintile 3	215	196	188	186	177	173	175	163	168	172
	Quintile 4	271	254	235	228	223	208	218	192	194	199
	Quintile 5	320	310	315	309	301	263	272	258	251	252

P.25 Placed 18 year old applicants from the UK by POLAR3 quintile: 1 day after A level results day

Placed 18 year old applicants: change relative to 2017 cycle totals





P.26 Placed 18 year old applicants from the UK by POLAR3 quintile: 1 day after A level results day

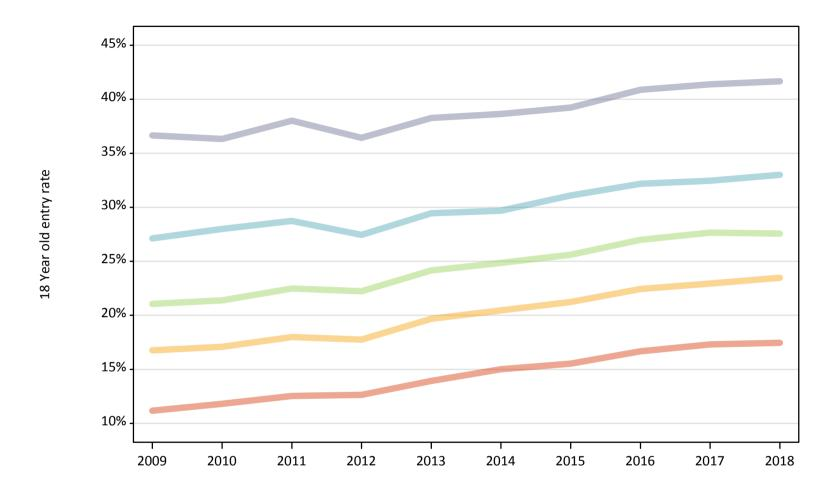
Applicant Status	POLAR3	2009	2010	2011	2012	2013	2014	2015	2016	2017	2018
Placed	Quintile 1	16,640	17,470	18,010	18,000	19,400	20,880	21,750	22,500	23,010	22,610
	Quintile 2	26,120	26,260	27,020	26,590	28,970	29,910	31,540	32,410	32,520	32,320
	Quintile 3	33,930	34,020	34,620	34,350	36,850	37,400	39,360	40,610	41,210	40,130
	Quintile 4	44,240	44,580	45,010	43,570	46,060	45,760	48,650	49,670	49,600	48,890
	Quintile 5	62,330	61,600	62,970	61,240	63,300	63,100	65,720	67,630	68,040	67,280

P.27 Placed 18 year old applicants from the UK by POLAR3 quintile: 1 day after A level results day

Placed 18 year old applicants: change relative to 2017 cycle totals

Applicant Sta	itus POLAR3	2009	2010	2011	2012	2013	2014	2015	2016	2017	2018
Placed	Quintile 1	-28%	-24%	-22%	-22%	-16%	-9%	-5%	-2%	0%	-2%
	Quintile 2	-20%	-19%	-17%	-18%	-11%	-8%	-3%	-0%	0%	-1%
	Quintile 3	-18%	-17%	-16%	-17%	-11%	-9%	-4%	-1%	0%	-3%
	Quintile 4	-11%	-10%	-9%	-12%	-7%	-8%	-2%	0%	0%	-1%
	Quintile 5	-8%	-9%	-7%	-10%	-7%	-7%	-3%	-1%	0%	-1%





P.29 Placed 18 year old applicants from the UK by POLAR3 quintile: 1 day after A level results day

Placed 18 year old applicants: entry rate

Applicant Status	POLAR3	2009	2010	2011	2012	2013	2014	2015	2016	2017	2018
Placed	Quintile 1	11.2%	11.8%	12.5%	12.6%	13.9%	15.0%	15.5%	16.7%	17.3%	17.5%
	Quintile 2	16.8%	17.1%	18.0%	17.7%	19.7%	20.5%	21.2%	22.4%	22.9%	23.5%
	Quintile 3	21.1%	21.4%	22.5%	22.2%	24.2%	24.8%	25.6%	27.0%	27.7%	27.6%
	Quintile 4	27.1%	28.0%	28.7%	27.5%	29.4%	29.7%	31.1%	32.2%	32.5%	33.0%
	Quintile 5	36.7%	36.3%	38.0%	36.4%	38.3%	38.6%	39.2%	40.9%	41.4%	41.7%

P.30 Placed 18 year old applicants from the UK by POLAR3 quintile: 1 day after A level results day

Applicant Status	POLAR3	2009	2010	2011	2012	2013	2014	2015	2016	2017	2018
Placed	Quintile 1	100	100	100	100	100	100	100	100	100	100
	Quintile 2	150	145	143	140	141	136	137	135	133	134
	Quintile 3	189	181	179	176	173	166	165	162	160	158
	Quintile 4	243	237	229	217	211	198	200	193	188	189
	Quintile 5	328	308	303	288	275	258	2 53	245	239	239