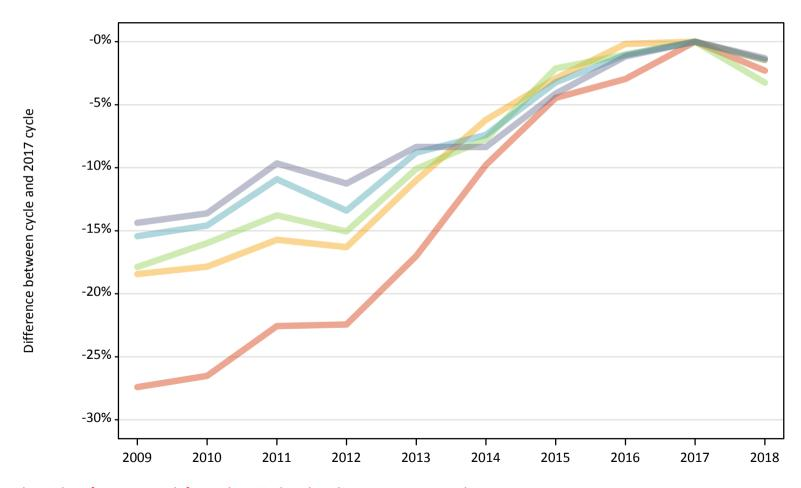
Daily Clearing Analysis: POLAR4



Analysis at 00:05 on Monday 20 August 2018 (4 days after A level results day)

P.1 Placed 18 year old applicants from England by POLAR4 quintile: 4 days after A level results day Placed 18 year old applicants: change relative to 2017 cycle totals





P.2 Placed 18 year old applicants from England by POLAR4 quintile: 4 days after A level results day

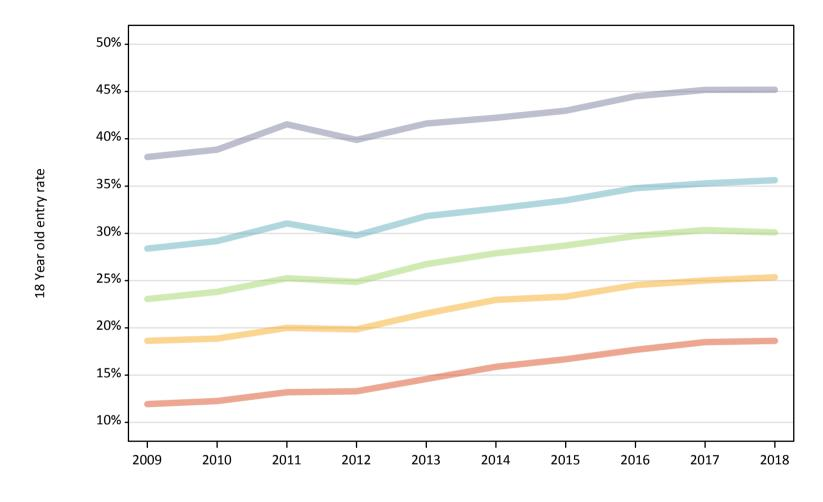
Applicant Status	POLAR4	2009	2010	2011	2012	2013	2014	2015	2016	2017	2018
Placed	Quintile 1	15,480	15,670	16,510	16,540	17,700	19,240	20,370	20,690	21,330	20,840
	Quintile 2	24,130	24,300	24,930	24,760	26,330	27,750	28,720	29,530	29,580	29,150
	Quintile 3	30,120	30,810	31,620	31,150	32,970	33,840	35,900	36,300	36,670	35,480
	Quintile 4	37,910	38,290	39,930	38,820	40,880	41,510	43,380	44,350	44,830	44,180
	Quintile 5	55,040	55,530	58,080	57,050	58,910	58,910	61,640	63,530	64,280	63,440

P.3 Placed 18 year old applicants from England by POLAR4 quintile: 4 days after A level results day

Placed 18 year old applicants: change relative to 2017 cycle totals

Applicant Status	POLAR4	2009	2010	2011	2012	2013	2014	2015	2016	2017	2018
Placed	Quintile 1	-27%	-27%	-23%	-22%	-17%	-10%	-4%	-3%	0%	-2%
	Quintile 2	-18%	-18%	-16%	-16%	-11%	-6%	-3%	-0%	0%	-1%
	Quintile 3	-18%	-16%	-14%	-15%	-10%	-8%	-2%	-1%	0%	-3%
	Quintile 4	-15%	-15%	-11%	-13%	-9%	-7%	-3%	-1%	0%	-1%
	Quintile 5	-14%	-14%	-10%	-11%	-8%	-8%	-4%	-1%	0%	-1%





P.5 Placed 18 year old applicants from England by POLAR4 quintile: 4 days after A level results day

Placed 18 year old applicants: entry rate

Applicant Status	POLAR4	2009	2010	2011	2012	2013	2014	2015	2016	2017	2018
Placed	Quintile 1	11.9%	12.3%	13.2%	13.3%	14.6%	15.9%	16.7%	17.7%	18.5%	18.6%
	Quintile 2	18.6%	18.9%	20.0%	19.8%	21.5%	23.0%	23.3%	24.5%	25.0%	25.4%
	Quintile 3	23.0%	23.8%	25.2%	24.9%	26.7%	27.9%	28.7%	29.7%	30.3%	30.1%
	Quintile 4	28.4%	29.2%	31.0%	29.8%	31.8%	32.6%	33.5%	34.8%	35.3%	35.6%
	Quintile 5	38.1%	38.9%	41.5%	39.9%	41.6%	42.2%	43.0%	44.5%	45.2%	45.2%

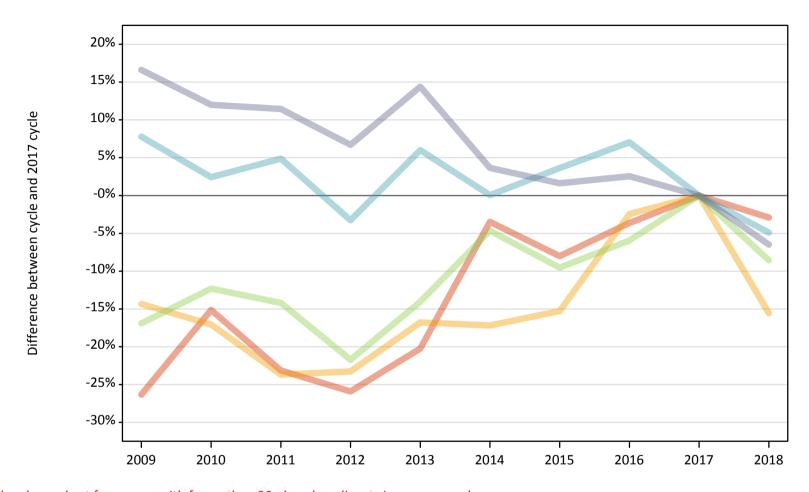
P.6 Placed 18 year old applicants from England by POLAR4 quintile: 4 days after A level results day

Applicant Status	POLAR4	2009	2010	2011	2012	2013	2014	2015	2016	2017	2018
Placed	Quintile 1	100	100	100	100	100	100	100	100	100	100
	Quintile 2	156	154	152	149	148	145	140	139	135	136
	Quintile 3	193	194	191	187	183	176	172	168	164	162
	Quintile 4	238	238	235	224	218	206	201	197	191	191
	Quintile 5	319	317	315	300	286	266	258	252	244	243

P.7 Placed 18 year old applicants from Northern Ireland by POLAR4 quintile: 4 days after A level results day

Placed 18 year old applicants: change relative to 2017 cycle totals





P.8 Placed 18 year old applicants from Northern Ireland by POLAR4 quintile: 4 days after A level results day

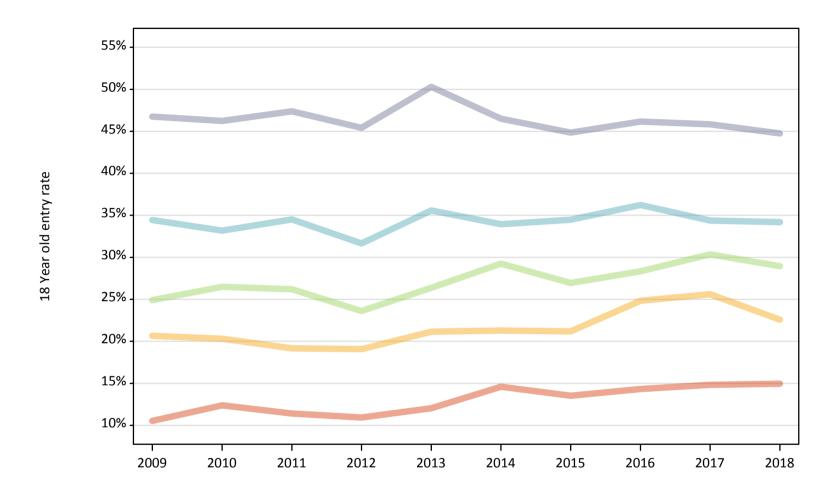
Applicant Status	POLAR4	2009	2010	2011	2012	2013	2014	2015	2016	2017	2018
Placed	Quintile 1	510	580	530	510	550	660	630	660	690	670
	Quintile 2	630	610	560	570	620	610	630	720	740	620
	Quintile 3	1,110	1,170	1,140	1,040	1,140	1,270	1,200	1,250	1,330	1,220
	Quintile 4	2,050	1,950	1,990	1,840	2,020	1,900	1,970	2,040	1,900	1,810
	Quintile 5	3,620	3,470	3,460	3,310	3,550	3,210	3,150	3,180	3,100	2,900

P.9 Placed 18 year old applicants from Northern Ireland by POLAR4 quintile: 4 days after A level results day

Placed 18 year old applicants: change relative to 2017 cycle totals

A	Applicant Status	POLAR4	2009	2010	2011	2012	2013	2014	2015	2016	2017	2018
F	Placed	Quintile 1	-26%	-15%	-23%	-26%	-20%	-3%	-8%	-4%	0%	-3%
		Quintile 2	-14%	-17%	-24%	-23%	-17%	-17%	-15%	-2%	0%	-16%
		Quintile 3	-17%	-12%	-14%	-22%	-14%	-5%	-10%	-6%	0%	-9%
		Quintile 4	8%	2%	5%	-3%	6%	0%	4%	7%	0%	-5%
		Quintile 5	17%	12%	11%	7%	14%	4%	2%	3%	0%	-6%





P.11 Placed 18 year old applicants from Northern Ireland by POLAR4 quintile: 4 days after A level results day

Placed 18 year old applicants: entry rate

Applicant Status	POLAR4	2009	2010	2011	2012	2013	2014	2015	2016	2017	2018
Placed	Quintile 1	10.5%	12.4%	11.4%	10.9%	12.0%	14.6%	13.5%	14.3%	14.8%	15.0%
	Quintile 2	20.7%	20.3%	19.2%	19.1%	21.2%	21.3%	21.2%	24.8%	25.6%	22.6%
	Quintile 3	24.9%	26.5%	26.2%	23.6%	26.4%	29.2%	26.9%	28.3%	30.4%	28.9%
	Quintile 4	34.4%	33.2%	34.5%	31.7%	35.6%	33.9%	34.5%	36.2%	34.4%	34.2%
	Quintile 5	46.8%	46.2%	47.4%	45.4%	50.3%	46.5%	44.8%	46.2%	45.8%	44.8%

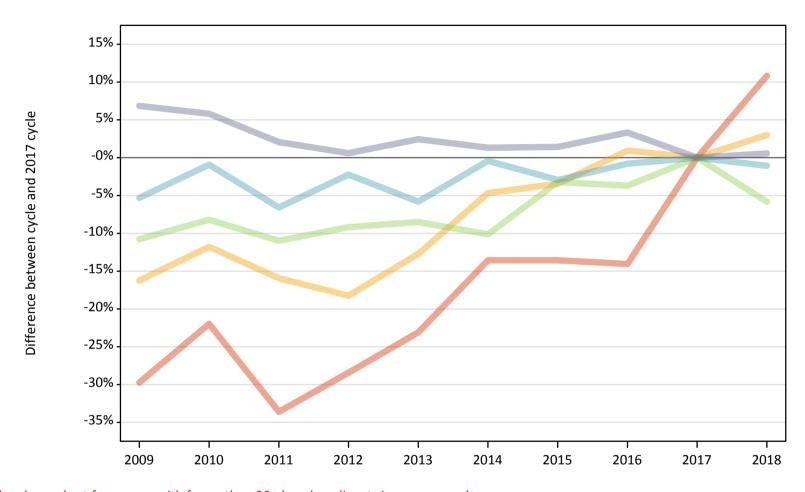
P.12 Placed 18 year old applicants from Northern Ireland by POLAR4 quintile: 4 days after A level results day

Applicant Status	POLAR4	2009	2010	2011	2012	2013	2014	2015	2016	2017	2018
Placed	Quintile 1	100	100	100	100	100	100	100	100	100	100
	Quintile 2	196	164	168	174	176	146	157	173	173	151
	Quintile 3	237	214	230	216	219	200	199	198	205	194
	Quintile 4	327	268	303	289	296	232	255	253	232	229
	Quintile 5	444	374	415	415	418	318	332	322	309	299

P.13 Placed 18 year old applicants from Scotland by POLAR4 quintile: 4 days after A level results day

Placed 18 year old applicants: change relative to 2017 cycle totals





P.14 Placed 18 year old applicants from Scotland by POLAR4 quintile: 4 days after A level results day

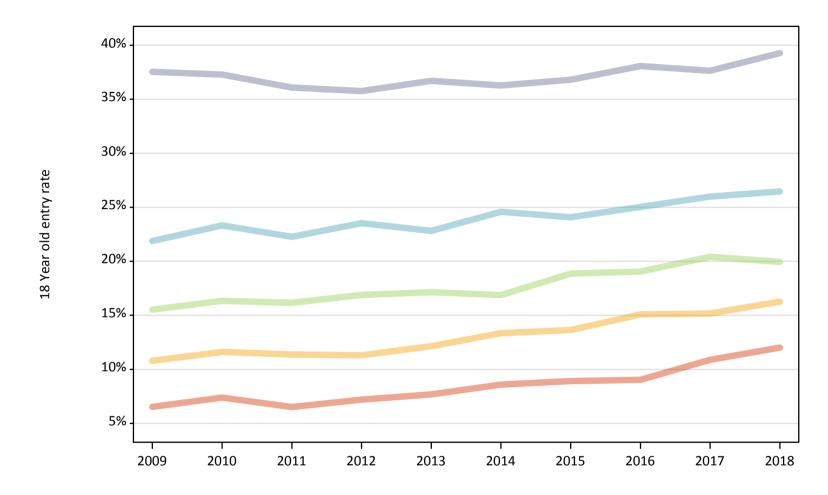
Applicant Status	POLAR4	2009	2010	2011	2012	2013	2014	2015	2016	2017	2018
Placed	Quintile 1	440	480	410	440	480	540	540	530	620	690
	Quintile 2	1,170	1,230	1,170	1,140	1,220	1,330	1,340	1,410	1,390	1,430
	Quintile 3	2,120	2,180	2,120	2,160	2,170	2,140	2,300	2,290	2,380	2,240
	Quintile 4	3,190	3,340	3,150	3,300	3,170	3,360	3,270	3,340	3,370	3,330
	Quintile 5	7,190	7,120	6,870	6,770	6,900	6,820	6,830	6,960	6,730	6,770

P.15 Placed 18 year old applicants from Scotland by POLAR4 quintile: 4 days after A level results day

Placed 18 year old applicants: change relative to 2017 cycle totals

Applicant Status	POLAR4	2009	2010	2011	2012	2013	2014	2015	2016	2017	2018
Placed	Quintile 1	-30%	-22%	-34%	-28%	-23%	-14%	-14%	-14%	0%	11%
	Quintile 2	-16%	-12%	-16%	-18%	-13%	-5%	-3%	1%	0%	3%
	Quintile 3	-11%	-8%	-11%	-9%	-9%	-10%	-3%	-4%	0%	-6%
	Quintile 4	-5%	-1%	-7%	-2%	-6%	-0%	-3%	-1%	0%	-1%
	Quintile 5	7%	6%	2%	1%	2%	1%	1%	3%	0%	1%





P.17 Placed 18 year old applicants from Scotland by POLAR4 quintile: 4 days after A level results day

Placed 18 year old applicants: entry rate

Applicant Status	POLAR4	2009	2010	2011	2012	2013	2014	2015	2016	2017	2018
Placed	Quintile 1	6.5%	7.4%	6.5%	7.2%	7.7%	8.6%	8.9%	9.0%	10.9%	12.0%
	Quintile 2	10.8%	11.6%	11.4%	11.3%	12.1%	13.3%	13.6%	15.1%	15.2%	16.3%
	Quintile 3	15.5%	16.3%	16.2%	16.9%	17.1%	16.9%	18.9%	19.0%	20.4%	20.0%
	Quintile 4	21.9%	23.3%	22.3%	23.5%	22.8%	24.6%	24.1%	25.0%	26.0%	26.5%
	Quintile 5	37.5%	37.3%	36.1%	35.8%	36.7%	36.3%	36.8%	38.1%	37.7%	39.3%

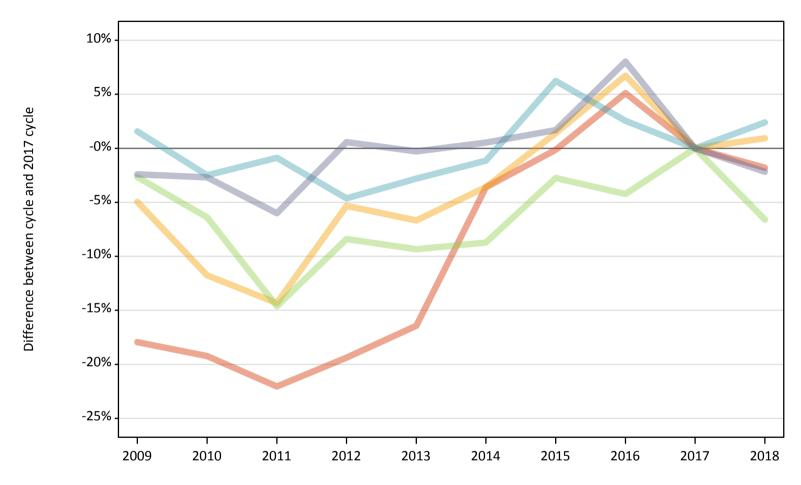
P.18 Placed 18 year old applicants from Scotland by POLAR4 quintile: 4 days after A level results day

Applicant Status	POLAR4	2009	2010	2011	2012	2013	2014	2015	2016	2017	2018
Placed	Quintile 1	100	100	100	100	100	100	100	100	100	100
	Quintile 2	166	157	174	157	158	155	153	167	139	135
	Quintile 3	238	221	248	235	223	196	211	211	188	166
	Quintile 4	336	316	342	327	297	286	270	277	239	220
	Quintile 5	576	505	554	497	478	422	413	422	346	327

P.19 Placed 18 year old applicants from Wales by POLAR4 quintile: 4 days after A level results day

Placed 18 year old applicants: change relative to 2017 cycle totals






P.20 Placed 18 year old applicants from Wales by POLAR4 quintile: 4 days after A level results day

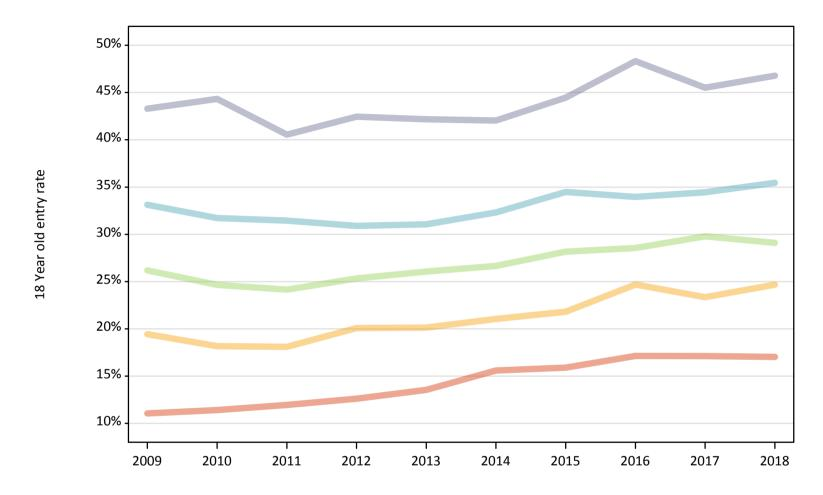
Applicant Status	POLAR4	2009	2010	2011	2012	2013	2014	2015	2016	2017	2018
Placed	Quintile 1	1,140	1,120	1,080	1,120	1,160	1,340	1,390	1,460	1,390	1,360
	Quintile 2	2,040	1,890	1,840	2,030	2,000	2,070	2,170	2,290	2,140	2,160
	Quintile 3	2,340	2,250	2,060	2,210	2,180	2,200	2,340	2,310	2,410	2,250
	Quintile 4	1,950	1,880	1,910	1,830	1,870	1,900	2,040	1,970	1,920	1,970
	Quintile 5	2,030	2,030	1,960	2,090	2,080	2,090	2,120	2,250	2,080	2,040

P.21 Placed 18 year old applicants from Wales by POLAR4 quintile: 4 days after A level results day

Placed 18 year old applicants: change relative to 2017 cycle totals

,	Applicant Status	POLAR4	2009	2010	2011	2012	2013	2014	2015	2016	2017	2018
I	Placed	Quintile 1	-18%	-19%	-22%	-19%	-16%	-4%	-0%	5%	0%	-2%
		Quintile 2	-5%	-12%	-14%	-5%	-7%	-4%	1%	7%	0%	1%
		Quintile 3	-3%	-6%	-15%	-8%	-9%	-9%	-3%	-4%	0%	-7%
		Quintile 4	2%	-2%	-1%	-5%	-3%	-1%	6%	3%	0%	2%
		Quintile 5	-2%	-3%	-6%	1%	-0%	1%	2%	8%	0%	-2%





P.23 Placed 18 year old applicants from Wales by POLAR4 quintile: 4 days after A level results day

Placed 18 year old applicants: entry rate

Applicant Status	POLAR4	2009	2010	2011	2012	2013	2014	2015	2016	2017	2018
Placed	Quintile 1	11.1%	11.4%	11.9%	12.6%	13.5%	15.6%	15.9%	17.1%	17.1%	17.0%
	Quintile 2	19.4%	18.2%	18.1%	20.1%	20.1%	21.1%	21.8%	24.7%	23.3%	24.7%
	Quintile 3	26.2%	24.7%	24.1%	25.3%	26.1%	26.7%	28.2%	28.5%	29.8%	29.1%
	Quintile 4	33.1%	31.7%	31.4%	30.9%	31.1%	32.3%	34.5%	34.0%	34.4%	35.5%
	Quintile 5	43.3%	44.3%	40.6%	42.5%	42.2%	42.0%	44.5%	48.3%	45.5%	46.8%

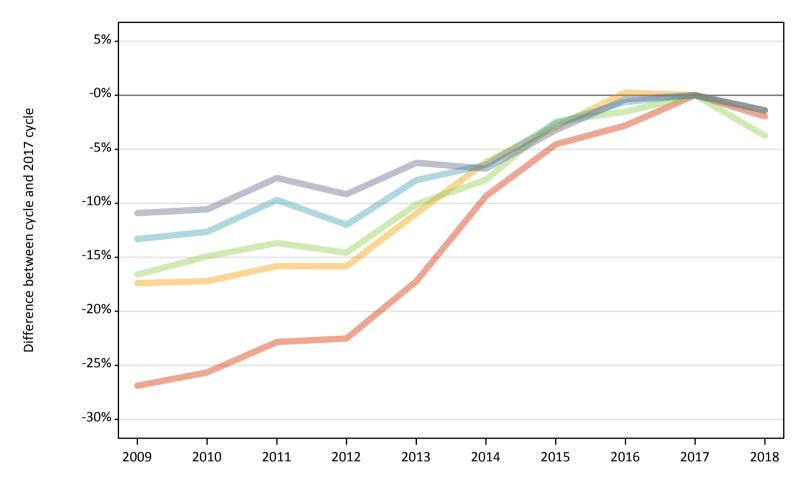
P.24 Placed 18 year old applicants from Wales by POLAR4 quintile: 4 days after A level results day

Applicant Status	POLAR4	2009	2010	2011	2012	2013	2014	2015	2016	2017	2018
Placed	Quintile 1	100	100	100	100	100	100	100	100	100	100
	Quintile 2	176	159	151	159	149	135	137	144	136	145
	Quintile 3	237	216	202	201	192	171	177	167	174	171
	Quintile 4	300	278	263	245	229	207	217	198	201	208
	Quintile 5	392	389	339	337	312	270	280	282	266	275

P.25 Placed 18 year old applicants from the UK by POLAR4 quintile: 4 days after A level results day

Placed 18 year old applicants: change relative to 2017 cycle totals






P.26 Placed 18 year old applicants from the UK by POLAR4 quintile: 4 days after A level results day

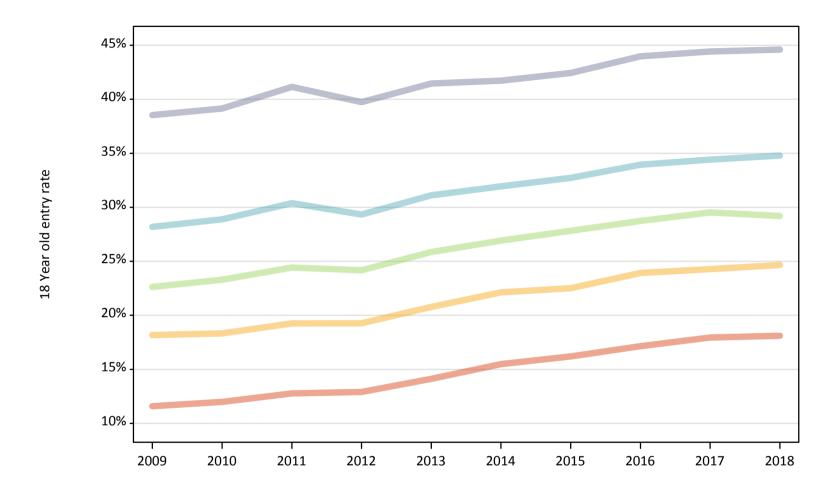
Applicant Status	POLAR4	2009	2010	2011	2012	2013	2014	2015	2016	2017	2018
Placed	Quintile 1	17,560	17,860	18,530	18,610	19,880	21,780	22,930	23,350	24,020	23,550
	Quintile 2	27,960	28,030	28,500	28,490	30,160	31,750	32,860	33,940	33,850	33,370
	Quintile 3	35,690	36,410	36,930	36,550	38,470	39,440	41,740	42,140	42,790	41,190
	Quintile 4	45,100	45,450	46,980	45,780	47,940	48,670	50,670	51,700	52,020	51,290
	Quintile 5	67,880	68,150	70,360	69,220	71,430	71,030	73,740	75,920	76,200	75,140

P.27 Placed 18 year old applicants from the UK by POLAR4 quintile: 4 days after A level results day

Placed 18 year old applicants: change relative to 2017 cycle totals

A	pplicant Status	POLAR4	2009	2010	2011	2012	2013	2014	2015	2016	2017	2018
P	laced	Quintile 1	-27%	-26%	-23%	-23%	-17%	-9%	-5%	-3%	0%	-2%
		Quintile 2	-17%	-17%	-16%	-16%	-11%	-6%	-3%	0%	0%	-1%
		Quintile 3	-17%	-15%	-14%	-15%	-10%	-8%	-2%	-2%	0%	-4%
		Quintile 4	-13%	-13%	-10%	-12%	-8%	-6%	-3%	-1%	0%	-1%
		Quintile 5	-11%	-11%	-8%	-9%	-6%	-7%	-3%	-0%	0%	-1%





P.29 Placed 18 year old applicants from the UK by POLAR4 quintile: 4 days after A level results day

Placed 18 year old applicants: entry rate

Applicant Status	POLAR4	2009	2010	2011	2012	2013	2014	2015	2016	2017	2018
Placed	Quintile 1	11.6%	12.0%	12.8%	12.9%	14.1%	15.5%	16.2%	17.2%	17.9%	18.1%
	Quintile 2	18.2%	18.3%	19.2%	19.3%	20.8%	22.1%	22.5%	23.9%	24.3%	24.7%
	Quintile 3	22.6%	23.3%	24.4%	24.2%	25.9%	26.9%	27.8%	28.7%	29.5%	29.2%
	Quintile 4	28.2%	28.9%	30.4%	29.3%	31.1%	31.9%	32.7%	33.9%	34.4%	34.8%
	Quintile 5	38.5%	39.1%	41.1%	39.7%	41.5%	41.7%	42.4%	44.0%	44.4%	44.6%

P.30 Placed 18 year old applicants from the UK by POLAR4 quintile: 4 days after A level results day

Applicant Status	POLAR4	2009	2010	2011	2012	2013	2014	2015	2016	2017	2018
Placed	Quintile 1	100	100	100	100	100	100	100	100	100	100
	Quintile 2	157	153	151	149	147	143	139	139	135	136
	Quintile 3	195	194	191	187	183	174	172	168	164	161
	Quintile 4	243	241	238	227	220	206	202	198	192	192
	Quintile 5	333	327	322	308	294	269	262	256	247	246