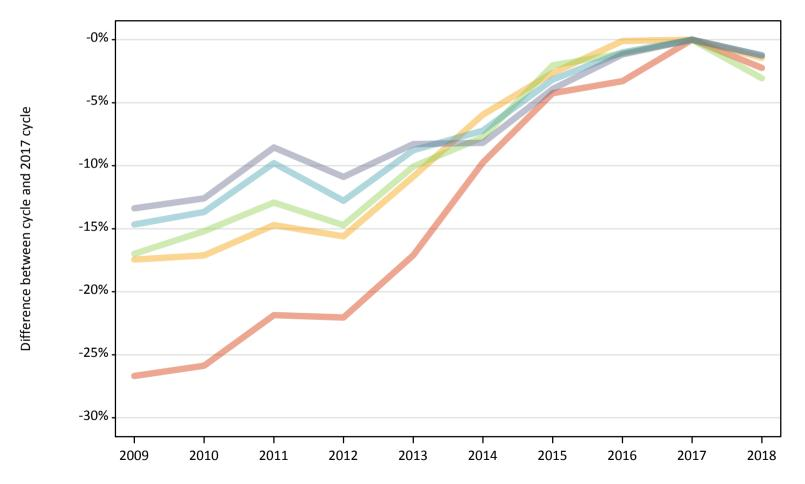
Daily Clearing Analysis: POLAR4



Analysis at 00:05 on Tuesday 21 August 2018 (5 days after A level results day)

P.1 Placed 18 year old applicants from England by POLAR4 quintile: 5 days after A level results day Placed 18 year old applicants: change relative to 2017 cycle totals





P.2 Placed 18 year old applicants from England by POLAR4 quintile: 5 days after A level results day

Applicant Status	POLAR4	2009	2010	2011	2012	2013	2014	2015	2016	2017	2018
Placed	Quintile 1	15,860	16,040	16,900	16,860	17,930	19,520	20,710	20,920	21,630	21,150
	Quintile 2	24,700	24,810	25,520	25,260	26,680	28,150	29,130	29,900	29,930	29,500
	Quintile 3	30,900	31,570	32,410	31,740	33,480	34,350	36,470	36,820	37,220	36,080
	Quintile 4	38,850	39,300	41,060	39,700	41,530	42,230	44,080	45,060	45,520	44,960
	Quintile 5	56,500	57,020	59,650	58,130	59,830	59,890	62,680	64,480	65,230	64,420

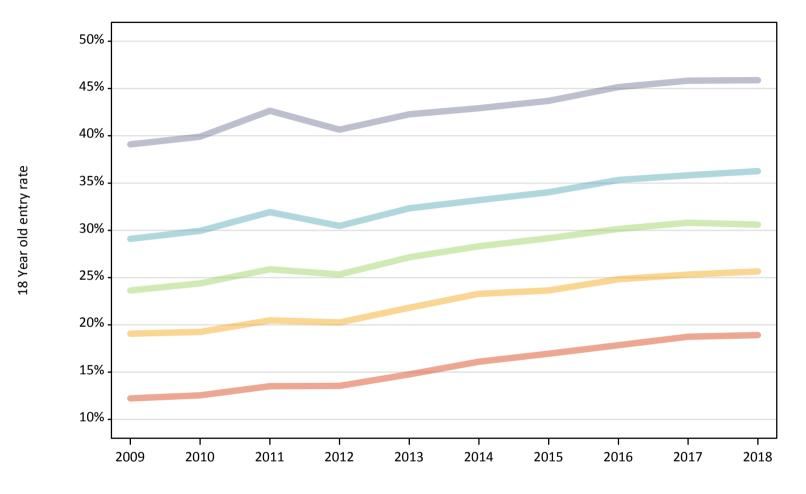
P.3 Placed 18 year old applicants from England by POLAR4 quintile: 5 days after A level results day

Placed 18 year old applicants: change relative to 2017 cycle totals

Applicant Status	POLAR4	2009	2010	2011	2012	2013	2014	2015	2016	2017	2018
Placed	Quintile 1	-27%	-26%	-22%	-22%	-17%	-10%	-4%	-3%	0%	-2%
	Quintile 2	-17%	-17%	-15%	-16%	-11%	-6%	-3%	-0%	0%	-1%
	Quintile 3	-17%	-15%	-13%	-15%	-10%	-8%	-2%	-1%	0%	-3%
	Quintile 4	-15%	-14%	-10%	-13%	-9%	-7%	-3%	-1%	0%	-1%
	Quintile 5	-13%	-13%	-9%	-11%	-8%	-8%	-4%	-1%	0%	-1%

P.4 Placed 18 year old applicants from England by POLAR4 quintile: 5 days after A level results day Placed 18 year old applicants: entry rate





P.5 Placed 18 year old applicants from England by POLAR4 quintile: 5 days after A level results day

Placed 18 year old applicants: entry rate

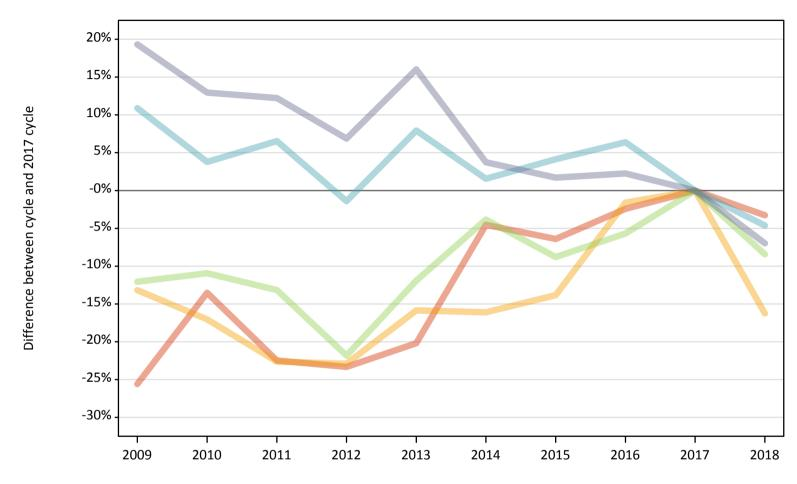
Applicant Status	POLAR4	2009	2010	2011	2012	2013	2014	2015	2016	2017	2018
Placed	Quintile 1	12.2%	12.5%	13.5%	13.5%	14.8%	16.1%	17.0%	17.9%	18.7%	18.9%
	Quintile 2	19.1%	19.3%	20.5%	20.2%	21.8%	23.3%	23.6%	24.8%	25.3%	25.7%
	Quintile 3	23.6%	24.4%	25.9%	25.3%	27.1%	28.3%	29.2%	30.1%	30.8%	30.6%
	Quintile 4	29.1%	29.9%	31.9%	30.5%	32.3%	33.2%	34.0%	35.3%	35.8%	36.3%
	Quintile 5	39.1%	39.9%	42.7%	40.6%	42.3%	42.9%	43.7%	45.2%	45.8%	45.9%

P.6 Placed 18 year old applicants from England by POLAR4 quintile: 5 days after A level results day

Applicant Status	POLAR4	2009	2010	2011	2012	2013	2014	2015	2016	2017	2018
Placed	Quintile 1	100	100	100	100	100	100	100	100	100	100
	Quintile 2	156	154	152	149	148	145	139	139	135	136
	Quintile 3	193	195	192	187	184	176	172	169	164	162
	Quintile 4	238	239	236	225	219	206	201	198	191	192
	Quintile 5	320	318	316	300	286	267	258	253	245	243

P.7 Placed 18 year old applicants from Northern Ireland by POLAR4 quintile: 5 days after A level results day Placed 18 year old applicants: change relative to 2017 cycle totals

Quintile 1 Quintile 2 Quintile 3 Quintile 4 Quintile 5



P.8 Placed 18 year old applicants from Northern Ireland by POLAR4 quintile: 5 days after A level results day

Applicant Status	POLAR4	2009	2010	2011	2012	2013	2014	2015	2016	2017	2018
Placed	Quintile 1	520	610	550	540	560	670	660	690	700	680
	Quintile 2	650	620	580	580	630	630	650	740	750	630
	Quintile 3	1,190	1,200	1,170	1,060	1,190	1,300	1,230	1,280	1,350	1,240
	Quintile 4	2,140	2,000	2,050	1,900	2,080	1,960	2,010	2,050	1,930	1,840
	Quintile 5	3,770	3,570	3,540	3,370	3,660	3,280	3,210	3,230	3,160	2,940

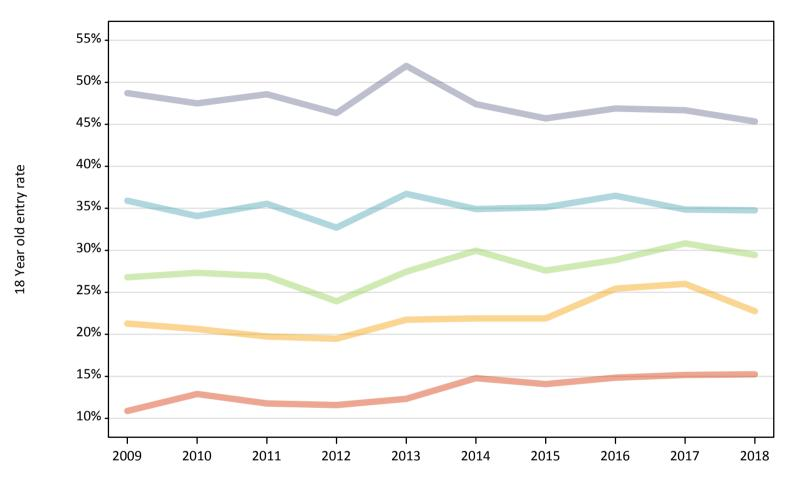
P.9 Placed 18 year old applicants from Northern Ireland by POLAR4 quintile: 5 days after A level results day

Placed 18 year old applicants: change relative to 2017 cycle totals

Applicant Status	POLAR4	2009	2010	2011	2012	2013	2014	2015	2016	2017	2018
Placed	Quintile 1	-26%	-14%	-22%	-23%	-20%	-5%	-6%	-2%	0%	-3%
	Quintile 2	-13%	-17%	-23%	-23%	-16%	-16%	-14%	-2%	0%	-16%
	Quintile 3	-12%	-11%	-13%	-22%	-12%	-4%	-9%	-6%	0%	-8%
	Quintile 4	11%	4%	7%	-1%	8%	2%	4%	6%	0%	-5%
	Quintile 5	19%	13%	12%	7%	16%	4%	2%	2%	0%	-7%

P.10 Placed 18 year old applicants from Northern Ireland by POLAR4 quintile: 5 days after A level results day Placed 18 year old applicants: entry rate





P.11 Placed 18 year old applicants from Northern Ireland by POLAR4 quintile: 5 days after A level results day

Placed 18 year old applicants: entry rate

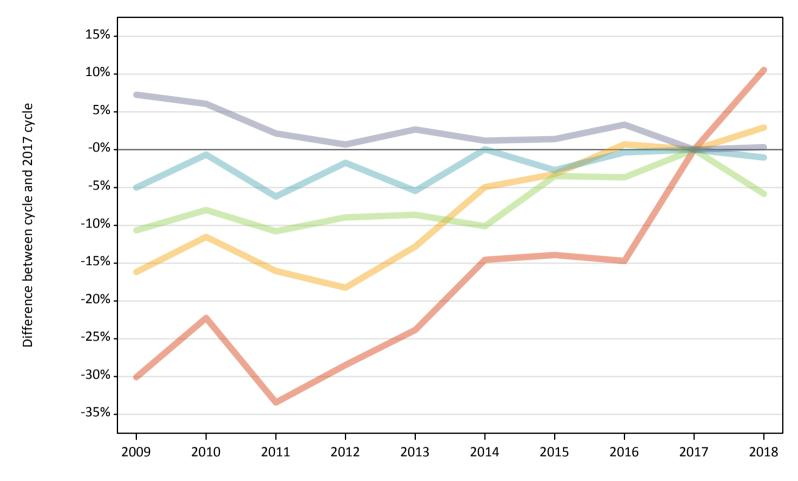
Applicant Status	POLAR4	2009	2010	2011	2012	2013	2014	2015	2016	2017	2018
Placed	Quintile 1	10.9%	12.9%	11.8%	11.6%	12.3%	14.8%	14.1%	14.8%	15.2%	15.2%
	Quintile 2	21.3%	20.6%	19.7%	19.5%	21.7%	21.9%	21.9%	25.4%	26.0%	22.8%
	Quintile 3	26.8%	27.3%	26.9%	23.9%	27.5%	30.0%	27.6%	28.8%	30.8%	29.4%
	Quintile 4	35.9%	34.1%	35.5%	32.7%	36.7%	34.9%	35.1%	36.5%	34.8%	34.8%
	Quintile 5	48.7%	47.5%	48.6%	46.3%	52.0%	47.4%	45.7%	46.9%	46.7%	45.3%

P.12 Placed 18 year old applicants from Northern Ireland by POLAR4 quintile: 5 days after A level results day

Applicant Status	POLAR4	2009	2010	2011	2012	2013	2014	2015	2016	2017	2018
Placed	Quintile 1	100	100	100	100	100	100	100	100	100	100
	Quintile 2	196	160	168	168	176	148	155	171	172	149
	Quintile 3	246	212	229	207	223	203	196	194	203	193
	Quintile 4	330	264	302	282	298	236	249	246	230	228
	Quintile 5	448	368	413	400	422	321	325	316	308	297

P.13 Placed 18 year old applicants from Scotland by POLAR4 quintile: 5 days after A level results day Placed 18 year old applicants: change relative to 2017 cycle totals

Quintile 1 Quintile 2 Quintile 3 Quintile 4 Quintile 5



P.14 Placed 18 year old applicants from Scotland by POLAR4 quintile: 5 days after A level results day

Applicant Status	POLAR4	2009	2010	2011	2012	2013	2014	2015	2016	2017	2018
Placed	Quintile 1	440	490	420	450	480	530	540	530	630	690
	Quintile 2	1,170	1,240	1,170	1,140	1,220	1,330	1,350	1,410	1,400	1,440
	Quintile 3	2,130	2,190	2,120	2,170	2,180	2,140	2,300	2,290	2,380	2,240
	Quintile 4	3,200	3,350	3,160	3,310	3,190	3,370	3,280	3,360	3,370	3,330
	Quintile 5	7,240	7,160	6,890	6,790	6,930	6,830	6,840	6,970	6,750	6,770

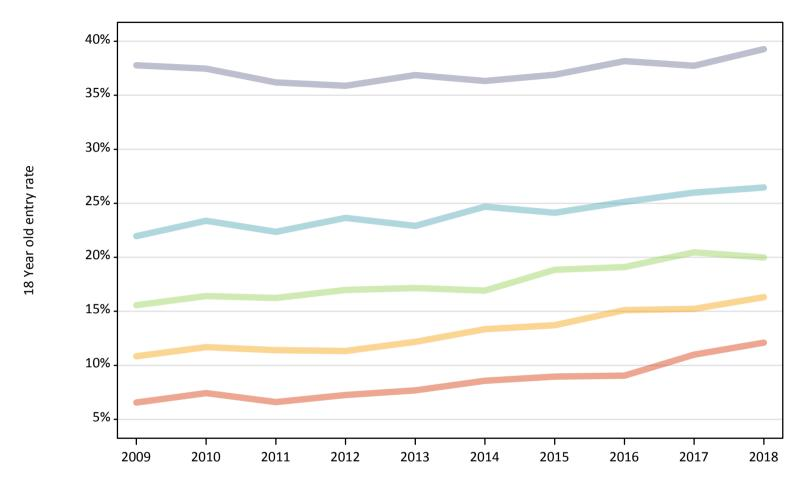
P.15 Placed 18 year old applicants from Scotland by POLAR4 quintile: 5 days after A level results day

Placed 18 year old applicants: change relative to 2017 cycle totals

Applicant Status	POLAR4	2009	2010	2011	2012	2013	2014	2015	2016	2017	2018
Placed	Quintile 1	-30%	-22%	-33%	-28%	-24%	-15%	-14%	-15%	0%	11%
	Quintile 2	-16%	-12%	-16%	-18%	-13%	-5%	-3%	1%	0%	3%
	Quintile 3	-11%	-8%	-11%	-9%	-9%	-10%	-3%	-4%	0%	-6%
	Quintile 4	-5%	-1%	-6%	-2%	-5%	0%	-3%	-0%	0%	-1%
	Quintile 5	7%	6%	2%	1%	3%	1%	1%	3%	0%	0%

P.16 Placed 18 year old applicants from Scotland by POLAR4 quintile: 5 days after A level results day Placed 18 year old applicants: entry rate





P.17 Placed 18 year old applicants from Scotland by POLAR4 quintile: 5 days after A level results day

Placed 18 year old applicants: entry rate

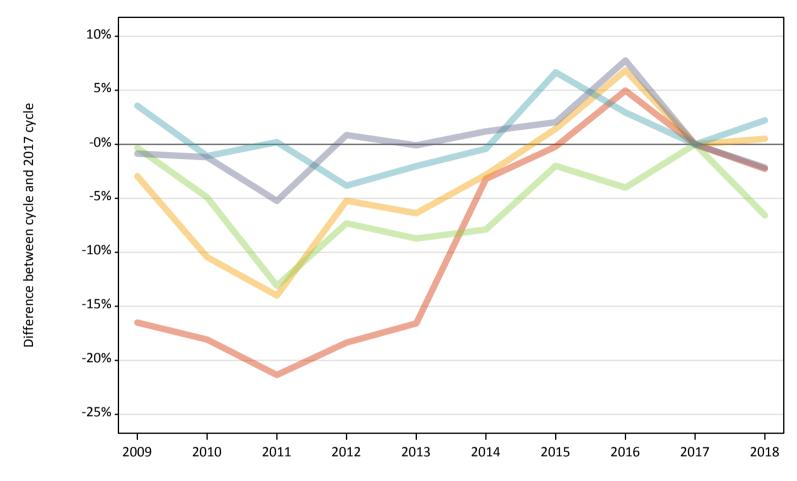
Applicant Status	POLAR4	2009	2010	2011	2012	2013	2014	2015	2016	2017	2018
Placed	Quintile 1	6.5%	7.4%	6.6%	7.3%	7.7%	8.6%	9.0%	9.0%	11.0%	12.1%
	Quintile 2	10.8%	11.7%	11.4%	11.3%	12.2%	13.4%	13.7%	15.1%	15.2%	16.3%
	Quintile 3	15.6%	16.4%	16.2%	17.0%	17.2%	16.9%	18.8%	19.1%	20.5%	20.0%
	Quintile 4	22.0%	23.4%	22.4%	23.7%	22.9%	24.7%	24.1%	25.1%	26.0%	26.5%
	Quintile 5	37.8%	37.5%	36.2%	35.9%	36.9%	36.3%	36.9%	38.2%	37.7%	39.3%

P.18 Placed 18 year old applicants from Scotland by POLAR4 quintile: 5 days after A level results day

Applicant Status	POLAR4	2009	2010	2011	2012	2013	2014	2015	2016	2017	2018
Placed	Quintile 1	100	100	100	100	100	100	100	100	100	100
	Quintile 2	166	157	173	156	159	156	153	167	139	135
	Quintile 3	238	221	246	234	224	197	210	211	186	165
	Quintile 4	335	314	339	326	298	288	269	278	236	219
	Quintile 5	577	504	549	494	480	424	412	422	343	325

P.19 Placed 18 year old applicants from Wales by POLAR4 quintile: 5 days after A level results day Placed 18 year old applicants: change relative to 2017 cycle totals





P.20 Placed 18 year old applicants from Wales by POLAR4 quintile: 5 days after A level results day

Applicant Status	POLAR4	2009	2010	2011	2012	2013	2014	2015	2016	2017	2018
Placed	Quintile 1	1,170	1,150	1,110	1,150	1,170	1,360	1,400	1,480	1,410	1,370
	Quintile 2	2,100	1,940	1,860	2,050	2,030	2,100	2,200	2,310	2,160	2,180
	Quintile 3	2,410	2,300	2,100	2,240	2,210	2,230	2,370	2,320	2,420	2,260
	Quintile 4	2,000	1,910	1,940	1,860	1,900	1,930	2,060	1,990	1,940	1,980
	Quintile 5	2,080	2,080	1,990	2,120	2,100	2,130	2,140	2,260	2,100	2,060

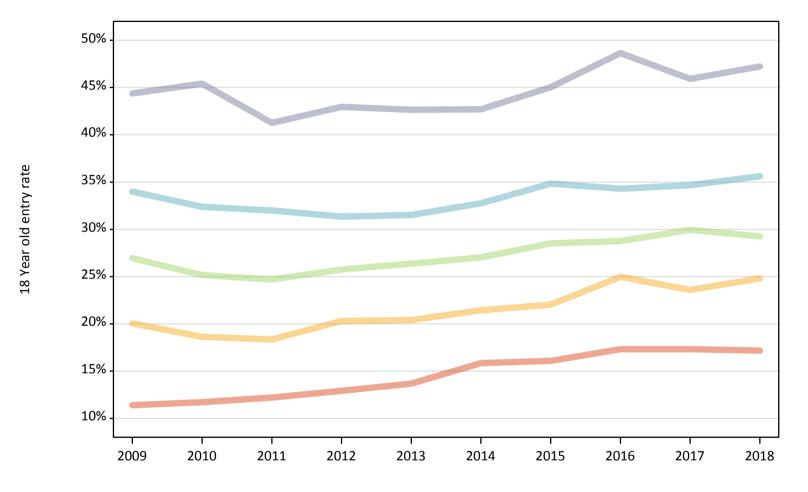
P.21 Placed 18 year old applicants from Wales by POLAR4 quintile: 5 days after A level results day

Placed 18 year old applicants: change relative to 2017 cycle totals

Applicant Status	POLAR4	2009	2010	2011	2012	2013	2014	2015	2016	2017	2018
Placed	Quintile 1	-17%	-18%	-21%	-18%	-17%	-3%	-0%	5%	0%	-2%
	Quintile 2	-3%	-10%	-14%	-5%	-6%	-3%	1%	7%	0%	1%
	Quintile 3	-0%	-5%	-13%	-7%	-9%	-8%	-2%	-4%	0%	-7%
	Quintile 4	4%	-1%	0%	-4%	-2%	-0%	7%	3%	0%	2%
	Quintile 5	-1%	-1%	-5%	1%	-0%	1%	2%	8%	0%	-2%

P.22 Placed 18 year old applicants from Wales by POLAR4 quintile: 5 days after A level results day Placed 18 year old applicants: entry rate





P.23 Placed 18 year old applicants from Wales by POLAR4 quintile: 5 days after A level results day

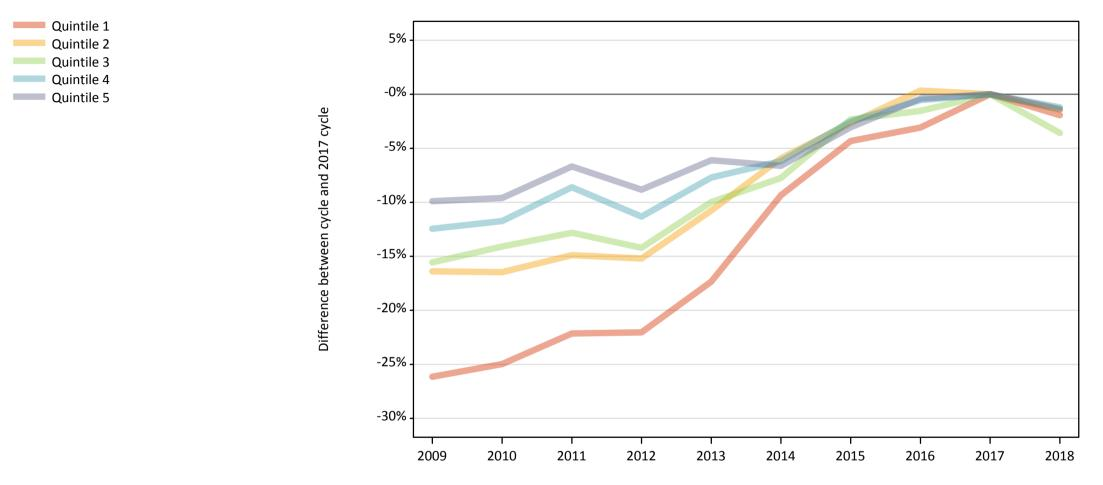
Placed 18 year old applicants: entry rate

Applicant Status	POLAR4	2009	2010	2011	2012	2013	2014	2015	2016	2017	2018
Placed	Quintile 1	11.4%	11.7%	12.2%	12.9%	13.7%	15.9%	16.1%	17.3%	17.3%	17.2%
	Quintile 2	20.0%	18.6%	18.4%	20.3%	20.4%	21.4%	22.0%	25.0%	23.6%	24.8%
	Quintile 3	26.9%	25.2%	24.7%	25.8%	26.4%	27.0%	28.5%	28.8%	29.9%	29.2%
	Quintile 4	34.0%	32.4%	32.0%	31.3%	31.5%	32.8%	34.8%	34.3%	34.7%	35.6%
	Quintile 5	44.4%	45.4%	41.3%	43.0%	42.6%	42.7%	45.0%	48.7%	45.9%	47.2%

P.24 Placed 18 year old applicants from Wales by POLAR4 quintile: 5 days after A level results day

Applicant Status	POLAR4	2009	2010	2011	2012	2013	2014	2015	2016	2017	2018
Placed	Quintile 1	100	100	100	100	100	100	100	100	100	100
	Quintile 2	176	159	150	157	149	135	137	144	136	145
	Quintile 3	237	215	202	199	193	171	177	166	173	170
	Quintile 4	299	277	262	243	230	207	217	198	200	208
	Quintile 5	390	388	338	333	312	269	280	281	265	275

P.25 Placed 18 year old applicants from the UK by POLAR4 quintile: 5 days after A level results day Placed 18 year old applicants: change relative to 2017 cycle totals



P.26 Placed 18 year old applicants from the UK by POLAR4 quintile: 5 days after A level results day

Applicant Status	POLAR4	2009	2010	2011	2012	2013	2014	2015	2016	2017	2018
Placed	Quintile 1	17,990	18,280	18,970	19,000	20,140	22,090	23,310	23,610	24,360	23,890
	Quintile 2	28,630	28,600	29,140	29,030	30,550	32,210	33,330	34,350	34,240	33,740
	Quintile 3	36,630	37,260	37,820	37,210	39,050	40,020	42,370	42,710	43,380	41,820
	Quintile 4	46,190	46,560	48,210	46,780	48,690	49,490	51,430	52,460	52,750	52,110
	Quintile 5	69,590	69,820	72,080	70,420	72,520	72,120	74,880	76,940	77,240	76,180

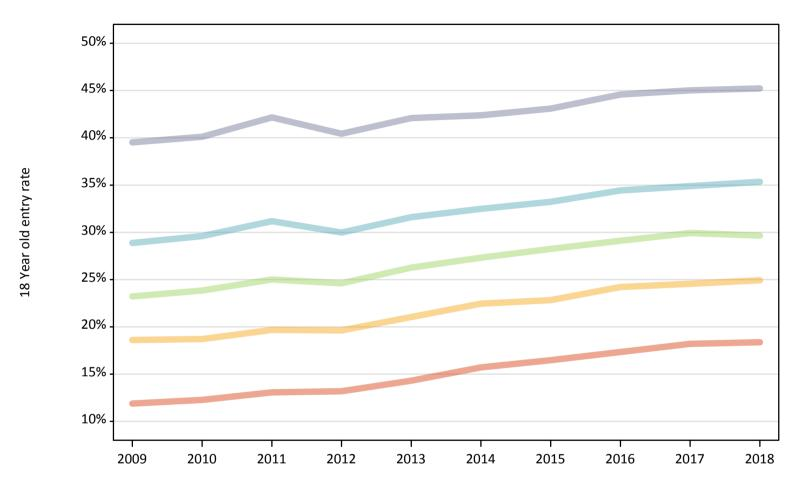
P.27 Placed 18 year old applicants from the UK by POLAR4 quintile: 5 days after A level results day

Placed 18 year old applicants: change relative to 2017 cycle totals

Applicant Status	POLAR4	2009	2010	2011	2012	2013	2014	2015	2016	2017	2018
Placed	Quintile 1	-26%	-25%	-22%	-22%	-17%	-9%	-4%	-3%	0%	-2%
	Quintile 2	-16%	-16%	-15%	-15%	-11%	-6%	-3%	0%	0%	-1%
	Quintile 3	-16%	-14%	-13%	-14%	-10%	-8%	-2%	-2%	0%	-4%
	Quintile 4	-12%	-12%	-9%	-11%	-8%	-6%	-3%	-1%	0%	-1%
	Quintile 5	-10%	-10%	-7%	-9%	-6%	-7%	-3%	-0%	0%	-1%

P.28 Placed 18 year old applicants from the UK by POLAR4 quintile: 5 days after A level results day Placed 18 year old applicants: entry rate





P.29 Placed 18 year old applicants from the UK by POLAR4 quintile: 5 days after A level results day

Placed 18 year old applicants: entry rate

Applicant Status	POLAR4	2009	2010	2011	2012	2013	2014	2015	2016	2017	2018
Placed	Quintile 1	11.9%	12.3%	13.1%	13.2%	14.3%	15.7%	16.5%	17.3%	18.2%	18.4%
	Quintile 2	18.6%	18.7%	19.7%	19.6%	21.1%	22.4%	22.8%	24.2%	24.5%	24.9%
	Quintile 3	23.2%	23.8%	25.0%	24.6%	26.3%	27.3%	28.2%	29.1%	29.9%	29.6%
	Quintile 4	28.9%	29.6%	31.2%	30.0%	31.6%	32.5%	33.2%	34.4%	34.9%	35.3%
	Quintile 5	39.5%	40.1%	42.2%	40.4%	42.1%	42.4%	43.1%	44.6%	45.0%	45.2%

P.30 Placed 18 year old applicants from the UK by POLAR4 quintile: 5 days after A level results day

Applicant Status	POLAR4	2009	2010	2011	2012	2013	2014	2015	2016	2017	2018
Placed	Quintile 1	100	100	100	100	100	100	100	100	100	100
	Quintile 2	157	153	151	149	147	143	139	140	135	136
	Quintile 3	196	194	191	187	184	174	172	168	164	161
	Quintile 4	243	241	239	227	221	207	202	199	192	192
	Quintile 5	333	327	323	307	294	270	262	257	247	246