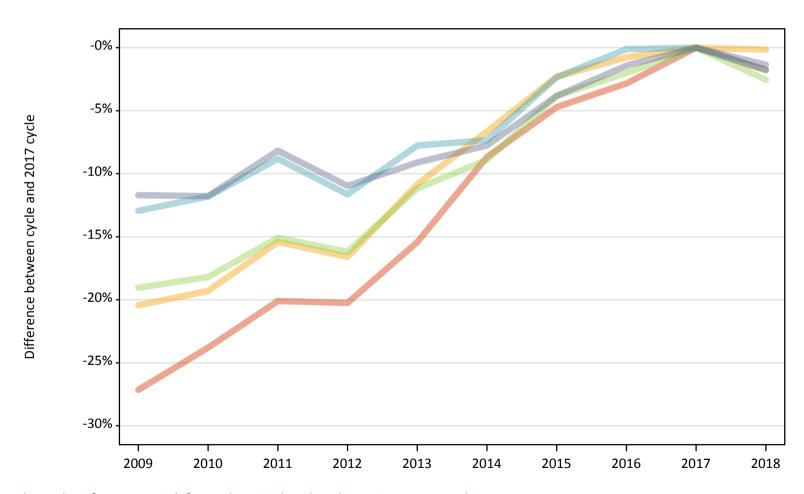
# **Daily Clearing Analysis: POLAR3**



# Analysis at 00:05 on Tuesday 21 August 2018 (5 days after A level results day)

P.1 Placed 18 year old applicants from England by POLAR3 quintile: 5 days after A level results day Placed 18 year old applicants: change relative to 2017 cycle totals





#### P.2 Placed 18 year old applicants from England by POLAR3 quintile: 5 days after A level results day

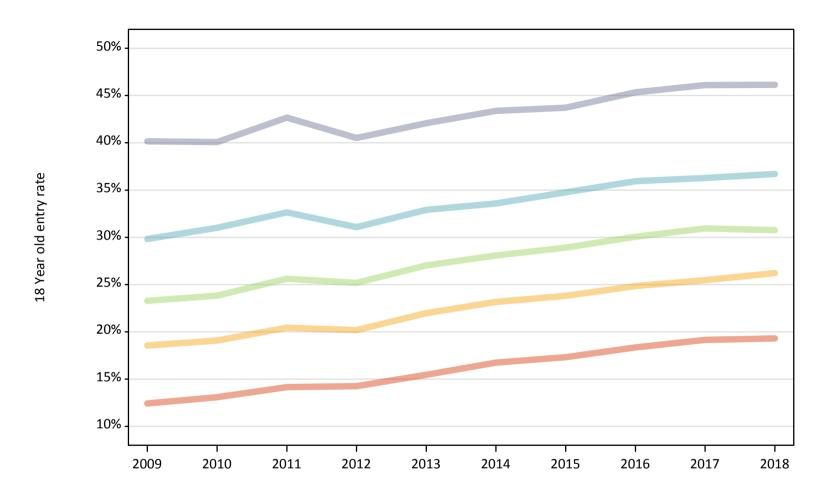
Applicant Status	POLAR3	2009	2010	2011	2012	2013	2014	2015	2016	2017	2018
Placed	Quintile 1	16,140	16,890	17,710	17,670	18,740	20,240	21,120	21,530	22,160	21,770
	Quintile 2	24,390	24,740	25,930	25,570	27,330	28,620	29,950	30,420	30,660	30,610
	Quintile 3	32,040	32,380	33,610	33,160	35,160	36,050	38,060	38,780	39,570	38,570
	Quintile 4	39,840	40,370	41,730	40,440	42,220	42,410	44,700	45,710	45,770	44,970
	Quintile 5	54,400	54,360	56,580	54,860	56,000	56,830	59,260	60,740	61,610	60,780

## P.3 Placed 18 year old applicants from England by POLAR3 quintile: 5 days after A level results day

Placed 18 year old applicants: change relative to 2017 cycle totals

Applicant Status	POLAR3	2009	2010	2011	2012	2013	2014	2015	2016	2017	2018
Placed	Quintile 1	-27%	-24%	-20%	-20%	-15%	-9%	-5%	-3%	0%	-2%
	Quintile 2	-20%	-19%	-15%	-17%	-11%	-7%	-2%	-1%	0%	-0%
	Quintile 3	-19%	-18%	-15%	-16%	-11%	-9%	-4%	-2%	0%	-3%
	Quintile 4	-13%	-12%	-9%	-12%	-8%	-7%	-2%	-0%	0%	-2%
	Quintile 5	-12%	-12%	-8%	-11%	-9%	-8%	-4%	-1%	0%	-1%





## P.5 Placed 18 year old applicants from England by POLAR3 quintile: 5 days after A level results day

Placed 18 year old applicants: entry rate

Applicant Status	POLAR3	2009	2010	2011	2012	2013	2014	2015	2016	2017	2018
Placed	Quintile 1	12.4%	13.1%	14.1%	14.2%	15.5%	16.7%	17.3%	18.4%	19.1%	19.3%
	Quintile 2	18.6%	19.1%	20.4%	20.2%	22.0%	23.2%	23.8%	24.8%	25.5%	26.2%
	Quintile 3	23.3%	23.8%	25.6%	25.2%	27.0%	28.1%	28.9%	30.1%	30.9%	30.8%
	Quintile 4	29.8%	31.0%	32.6%	31.1%	32.9%	33.6%	34.8%	35.9%	36.3%	36.7%
	Quintile 5	40.2%	40.1%	42.7%	40.5%	42.1%	43.4%	43.7%	45.4%	46.1%	46.1%

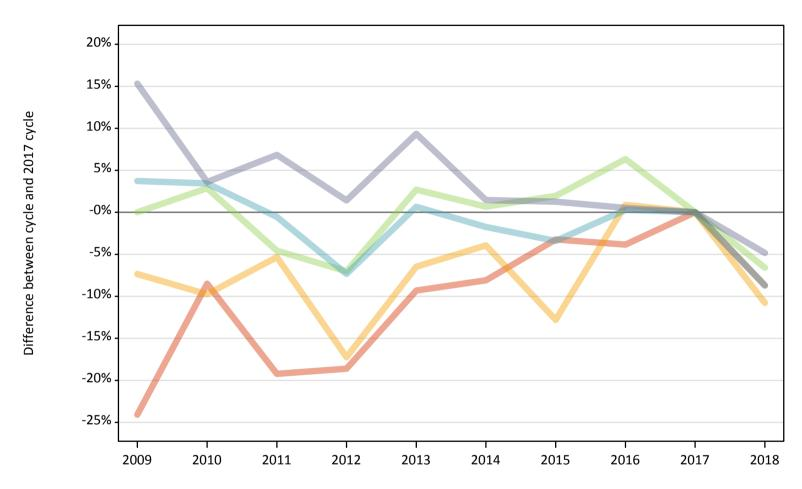
## P.6 Placed 18 year old applicants from England by POLAR3 quintile: 5 days after A level results day

Applicant Status	POLAR3	2009	2010	2011	2012	2013	2014	2015	2016	2017	2018
Placed	Quintile 1	100	100	100	100	100	100	100	100	100	100
	Quintile 2	149	146	145	142	142	138	138	135	133	136
	Quintile 3	187	182	181	177	175	168	167	164	162	159
	Quintile 4	240	237	231	218	213	201	201	196	190	190
	Quintile 5	323	306	302	284	272	259	252	247	241	239

#### P.7 Placed 18 year old applicants from Northern Ireland by POLAR3 quintile: 5 days after A level results day

Placed 18 year old applicants: change relative to 2017 cycle totals





#### P.8 Placed 18 year old applicants from Northern Ireland by POLAR3 quintile: 5 days after A level results day

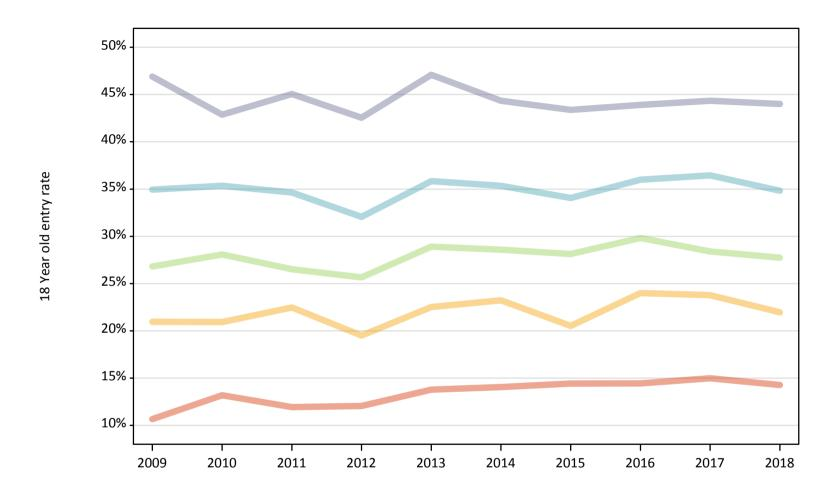
Applicant Status	POLAR3	2009	2010	2011	2012	2013	2014	2015	2016	2017	2018
Placed	Quintile 1	380	450	400	400	450	450	480	480	490	450
	Quintile 2	730	710	750	650	740	760	690	800	790	700
	Quintile 3	1,180	1,220	1,130	1,100	1,220	1,190	1,210	1,260	1,180	1,110
	Quintile 4	2,500	2,500	2,400	2,240	2,430	2,370	2,330	2,420	2,410	2,200
	Quintile 5	3,480	3,120	3,220	3,060	3,300	3,060	3,050	3,030	3,020	2,870

## P.9 Placed 18 year old applicants from Northern Ireland by POLAR3 quintile: 5 days after A level results day

Placed 18 year old applicants: change relative to 2017 cycle totals

Applicant Status	POLAR3	2009	2010	2011	2012	2013	2014	2015	2016	2017	2018
Placed	Quintile 1	-24%	-9%	-19%	-19%	-9%	-8%	-3%	-4%	0%	-9%
	Quintile 2	-7%	-10%	-5%	-17%	-6%	-4%	-13%	1%	0%	-11%
	Quintile 3	0%	3%	-5%	-7%	3%	1%	2%	6%	0%	-7%
	Quintile 4	4%	3%	-1%	-7%	1%	-2%	-3%	0%	0%	-9%
	Quintile 5	15%	4%	7%	1%	9%	1%	1%	1%	0%	-5%





# P.11 Placed 18 year old applicants from Northern Ireland by POLAR3 quintile: 5 days after A level results day

Placed 18 year old applicants: entry rate

Applicant Status	POLAR3	2009	2010	2011	2012	2013	2014	2015	2016	2017	2018
Placed	Quintile 1	10.7%	13.2%	11.9%	12.0%	13.8%	14.0%	14.4%	14.4%	15.0%	14.3%
	Quintile 2	21.0%	20.9%	22.5%	19.5%	22.5%	23.2%	20.5%	24.0%	23.8%	22.0%
	Quintile 3	26.8%	28.1%	26.5%	25.7%	28.9%	28.6%	28.1%	29.8%	28.4%	27.7%
	Quintile 4	34.9%	35.3%	34.6%	32.1%	35.8%	35.3%	34.1%	36.0%	36.5%	34.8%
	Quintile 5	46.9%	42.9%	45.1%	42.6%	47.1%	44.3%	43.4%	43.9%	44.3%	44.0%

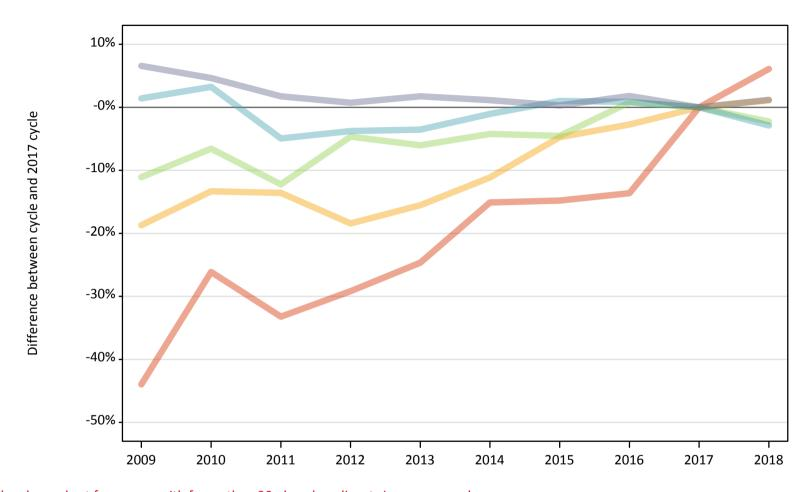
## P.12 Placed 18 year old applicants from Northern Ireland by POLAR3 quintile: 5 days after A level results day

Applicant Status	POLAR3	2009	2010	2011	2012	2013	2014	2015	2016	2017	2018
Placed	Quintile 1	100	100	100	100	100	100	100	100	100	100
	Quintile 2	197	159	189	162	163	165	142	166	159	154
	Quintile 3	252	213	222	213	210	204	195	206	190	194
	Quintile 4	328	268	291	266	260	252	236	249	243	244
	Quintile 5	440	325	378	353	342	316	301	304	296	308

#### P.13 Placed 18 year old applicants from Scotland by POLAR3 quintile: 5 days after A level results day

Placed 18 year old applicants: change relative to 2017 cycle totals





#### P.14 Placed 18 year old applicants from Scotland by POLAR3 quintile: 5 days after A level results day

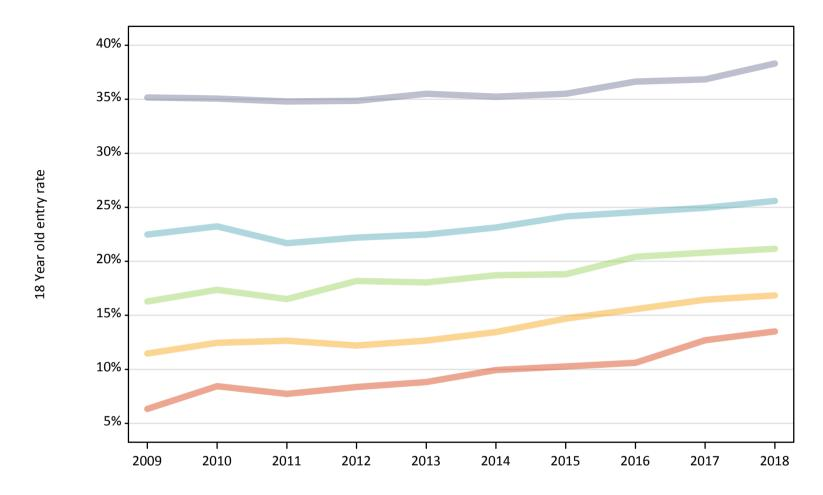
Applicant Status	POLAR3	2009	2010	2011	2012	2013	2014	2015	2016	2017	2018
Placed	Quintile 1	390	510	460	490	520	590	590	600	690	730
	Quintile 2	1,260	1,340	1,340	1,260	1,310	1,370	1,470	1,500	1,550	1,560
	Quintile 3	2,020	2,120	2,000	2,170	2,140	2,180	2,170	2,290	2,270	2,220
	Quintile 4	3,440	3,500	3,220	3,260	3,270	3,350	3,420	3,420	3,390	3,290
	Quintile 5	7,070	6,950	6,750	6,690	6,750	6,710	6,660	6,760	6,640	6,720

## P.15 Placed 18 year old applicants from Scotland by POLAR3 quintile: 5 days after A level results day

Placed 18 year old applicants: change relative to 2017 cycle totals

Applicant Status	POLAR3	2009	2010	2011	2012	2013	2014	2015	2016	2017	2018
Placed	Quintile 1	-44%	-26%	-33%	-29%	-25%	-15%	-15%	-14%	0%	6%
	Quintile 2	-19%	-13%	-14%	-18%	-16%	-11%	-5%	-3%	0%	1%
	Quintile 3	-11%	-7%	-12%	-5%	-6%	-4%	-5%	1%	0%	-2%
	Quintile 4	1%	3%	-5%	-4%	-4%	-1%	1%	1%	0%	-3%
	Quintile 5	7%	5%	2%	1%	2%	1%	0%	2%	0%	1%





# P.17 Placed 18 year old applicants from Scotland by POLAR3 quintile: 5 days after A level results day

Placed 18 year old applicants: entry rate

Applicant Status	POLAR3	2009	2010	2011	2012	2013	2014	2015	2016	2017	2018
Placed	Quintile 1	6.3%	8.4%	7.7%	8.4%	8.8%	9.9%	10.3%	10.6%	12.7%	13.5%
	Quintile 2	11.5%	12.5%	12.6%	12.2%	12.7%	13.4%	14.7%	15.6%	16.4%	16.8%
	Quintile 3	16.3%	17.4%	16.5%	18.2%	18.0%	18.7%	18.8%	20.4%	20.8%	21.2%
	Quintile 4	22.5%	23.2%	21.7%	22.2%	22.5%	23.1%	24.2%	24.6%	24.9%	25.6%
	Quintile 5	35.2%	35.1%	34.8%	34.9%	35.5%	35.2%	35.5%	36.6%	36.9%	38.3%

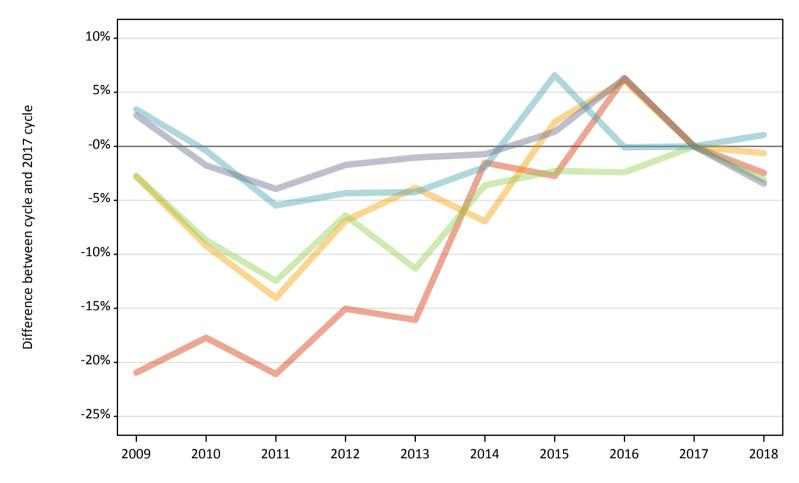
# P.18 Placed 18 year old applicants from Scotland by POLAR3 quintile: 5 days after A level results day

Applicant Status	POLAR3	2009	2010	2011	2012	2013	2014	2015	2016	2017	2018
Placed	Quintile 1	100	100	100	100	100	100	100	100	100	100
	Quintile 2	181	147	163	146	144	135	143	147	130	125
	Quintile 3	257	206	213	218	205	188	183	192	164	157
	Quintile 4	355	275	280	266	255	233	235	231	197	190
	Quintile 5	555	415	450	417	403	355	345	345	290	284

# P.19 Placed 18 year old applicants from Wales by POLAR3 quintile: 5 days after A level results day

Placed 18 year old applicants: change relative to 2017 cycle totals






#### P.20 Placed 18 year old applicants from Wales by POLAR3 quintile: 5 days after A level results day

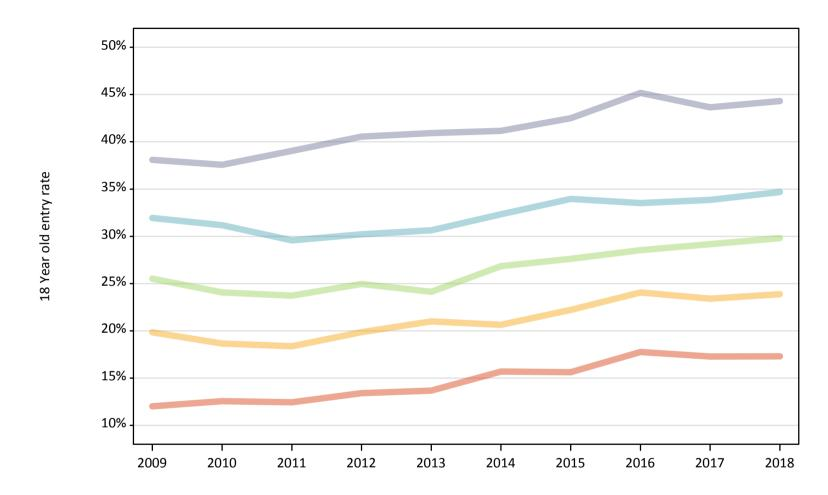
Applicant Status	POLAR3	2009	2010	2011	2012	2013	2014	2015	2016	2017	2018
Placed	Quintile 1	1,150	1,200	1,150	1,240	1,220	1,430	1,420	1,550	1,460	1,420
	Quintile 2	1,970	1,840	1,740	1,890	1,950	1,890	2,080	2,150	2,030	2,020
	Quintile 3	1,700	1,600	1,530	1,640	1,550	1,690	1,710	1,710	1,750	1,700
	Quintile 4	2,260	2,180	2,070	2,090	2,100	2,150	2,330	2,190	2,190	2,210
	Quintile 5	2,680	2,560	2,500	2,560	2,580	2,590	2,640	2,770	2,610	2,520

## P.21 Placed 18 year old applicants from Wales by POLAR3 quintile: 5 days after A level results day

Placed 18 year old applicants: change relative to 2017 cycle totals

Applicant Status	POLAR3	2009	2010	2011	2012	2013	2014	2015	2016	2017	2018
Placed	Quintile 1	-21%	-18%	-21%	-15%	-16%	-2%	-3%	6%	0%	-2%
	Quintile 2	-3%	-9%	-14%	-7%	-4%	-7%	2%	6%	0%	-1%
	Quintile 3	-3%	-9%	-12%	-6%	-11%	-4%	-2%	-2%	0%	-3%
	Quintile 4	3%	-0%	-5%	-4%	-4%	-2%	7%	-0%	0%	1%
	Quintile 5	3%	-2%	-4%	-2%	-1%	-1%	1%	6%	0%	-3%





# P.23 Placed 18 year old applicants from Wales by POLAR3 quintile: 5 days after A level results day

Placed 18 year old applicants: entry rate

Applicant Status	POLAR3	2009	2010	2011	2012	2013	2014	2015	2016	2017	2018
Placed	Quintile 1	12.0%	12.6%	12.4%	13.4%	13.7%	15.7%	15.6%	17.8%	17.3%	17.3%
	Quintile 2	19.8%	18.7%	18.4%	19.9%	21.0%	20.6%	22.2%	24.1%	23.4%	23.9%
	Quintile 3	25.5%	24.1%	23.7%	25.0%	24.1%	26.8%	27.6%	28.5%	29.2%	29.8%
	Quintile 4	31.9%	31.2%	29.6%	30.2%	30.6%	32.3%	34.0%	33.5%	33.9%	34.7%
	Quintile 5	38.1%	37.6%	39.0%	40.5%	40.9%	41.2%	42.5%	45.2%	43.6%	44.3%

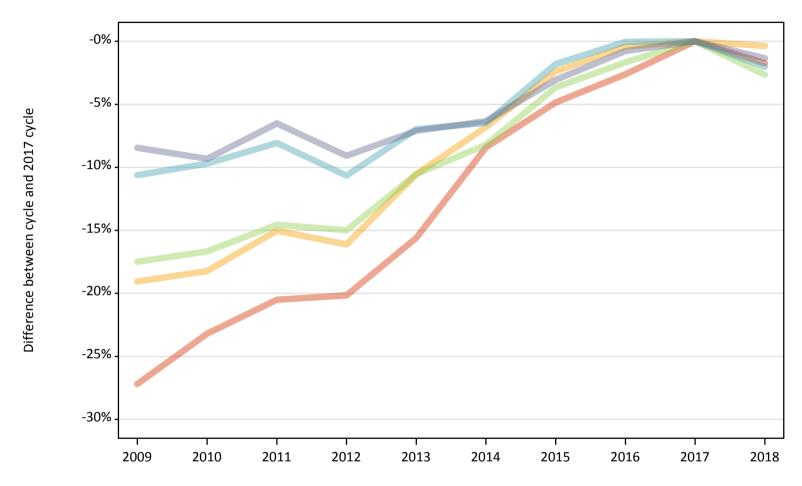
# P.24 Placed 18 year old applicants from Wales by POLAR3 quintile: 5 days after A level results day

Applicant Status	POLAR3	2009	2010	2011	2012	2013	2014	2015	2016	2017	2018
Placed	Quintile 1	100	100	100	100	100	100	100	100	100	100
	Quintile 2	165	149	148	148	153	132	142	136	135	138
	Quintile 3	212	192	191	186	176	171	177	161	169	172
	Quintile 4	266	248	238	225	224	206	217	189	196	201
	Quintile 5	317	299	314	302	299	262	272	254	252	256

#### P.25 Placed 18 year old applicants from the UK by POLAR3 quintile: 5 days after A level results day

Placed 18 year old applicants: change relative to 2017 cycle totals





#### P.26 Placed 18 year old applicants from the UK by POLAR3 quintile: 5 days after A level results day

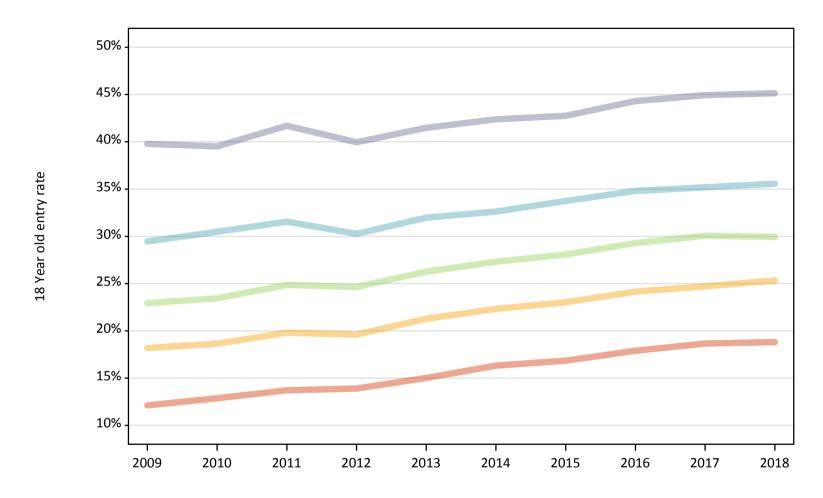
Applicant Status	POLAR3	2009	2010	2011	2012	2013	2014	2015	2016	2017	2018
Placed	Quintile 1	18,060	19,050	19,710	19,800	20,930	22,710	23,600	24,150	24,800	24,370
	Quintile 2	28,350	28,630	29,760	29,370	31,330	32,630	34,180	34,870	35,020	34,890
	Quintile 3	36,950	37,320	38,260	38,070	40,060	41,100	43,140	44,040	44,780	43,590
	Quintile 4	48,050	48,540	49,420	48,030	50,010	50,280	52,790	53,740	53,760	52,670
	Quintile 5	67,640	66,990	69,060	67,160	68,630	69,200	71,610	73,300	73,870	72,880

## P.27 Placed 18 year old applicants from the UK by POLAR3 quintile: 5 days after A level results day

Placed 18 year old applicants: change relative to 2017 cycle totals

Applicant Status	POLAR3	2009	2010	2011	2012	2013	2014	2015	2016	2017	2018
Placed	Quintile 1	-27%	-23%	-21%	-20%	-16%	-8%	-5%	-3%	0%	-2%
	Quintile 2	-19%	-18%	-15%	-16%	-11%	-7%	-2%	-0%	0%	-0%
	Quintile 3	-17%	-17%	-15%	-15%	-11%	-8%	-4%	-2%	0%	-3%
	Quintile 4	-11%	-10%	-8%	-11%	-7%	-6%	-2%	-0%	0%	-2%
	Quintile 5	-8%	-9%	-7%	-9%	-7%	-6%	-3%	-1%	0%	-1%





## P.29 Placed 18 year old applicants from the UK by POLAR3 quintile: 5 days after A level results day

Placed 18 year old applicants: entry rate

Applicant Status	POLAR3	2009	2010	2011	2012	2013	2014	2015	2016	2017	2018
Placed	Quintile 1	12.1%	12.9%	13.7%	13.9%	15.0%	16.3%	16.9%	17.9%	18.7%	18.8%
	Quintile 2	18.2%	18.6%	19.8%	19.6%	21.3%	22.3%	23.0%	24.2%	24.7%	25.3%
	Quintile 3	22.9%	23.5%	24.9%	24.6%	26.3%	27.3%	28.1%	29.3%	30.1%	29.9%
	Quintile 4	29.5%	30.5%	31.5%	30.3%	32.0%	32.6%	33.7%	34.8%	35.2%	35.6%
	Quintile 5	39.8%	39.5%	41.7%	40.0%	41.5%	42.4%	42.7%	44.3%	44.9%	45.1%

# P.30 Placed 18 year old applicants from the UK by POLAR3 quintile: 5 days after A level results day

Applicant Status	POLAR3	2009	2010	2011	2012	2013	2014	2015	2016	2017	2018
Placed	Quintile 1	100	100	100	100	100	100	100	100	100	100
	Quintile 2	150	145	144	141	142	137	137	135	132	135
	Quintile 3	189	182	181	177	175	167	167	164	161	159
	Quintile 4	243	237	230	218	213	200	200	195	189	189
	Quintile 5	328	307	304	288	276	260	254	248	241	240