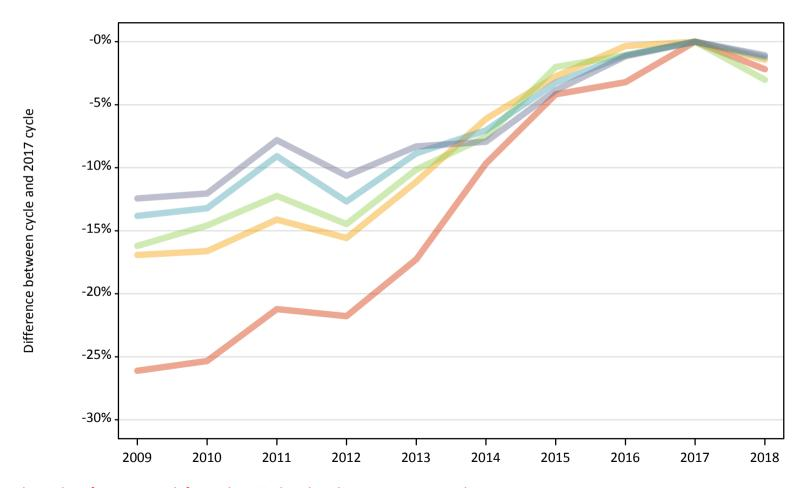
Daily Clearing Analysis: POLAR4



Analysis at 00:05 on Wednesday 22 August 2018 (6 days after A level results day)

P.1 Placed 18 year old applicants from England by POLAR4 quintile: 6 days after A level results day Placed 18 year old applicants: change relative to 2017 cycle totals





P.2 Placed 18 year old applicants from England by POLAR4 quintile: 6 days after A level results day

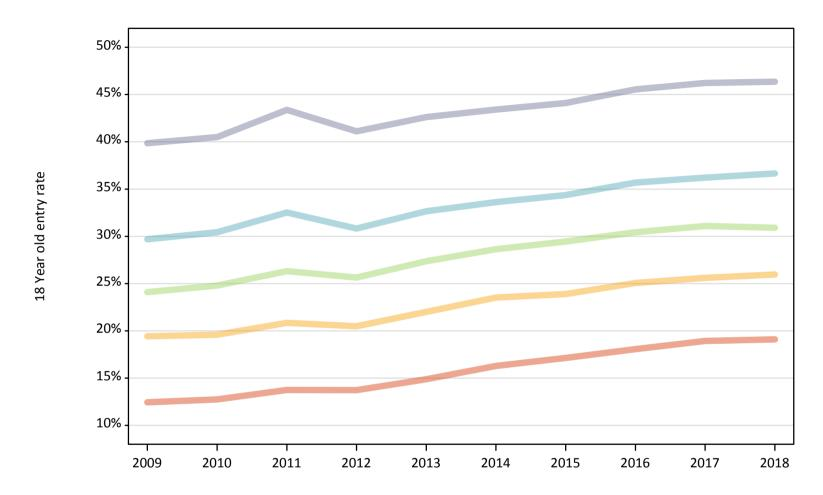
| Applicant Status | POLAR4 | 2009 | 2010 | 2011 | 2012 | 2013 | 2014 | 2015 | 2016 | 2017 | 2018 |
|------------------|------------|--------|--------|--------|--------|--------|--------|--------|--------|--------|--------|
| Placed | Quintile 1 | 16,140 | 16,310 | 17,210 | 17,090 | 18,070 | 19,730 | 20,930 | 21,140 | 21,840 | 21,370 |
| | Quintile 2 | 25,150 | 25,250 | 26,000 | 25,560 | 26,910 | 28,420 | 29,440 | 30,170 | 30,280 | 29,840 |
| | Quintile 3 | 31,480 | 32,090 | 32,970 | 32,130 | 33,760 | 34,730 | 36,820 | 37,170 | 37,570 | 36,440 |
| | Quintile 4 | 39,650 | 39,940 | 41,830 | 40,180 | 41,940 | 42,780 | 44,520 | 45,520 | 46,010 | 45,450 |
| | Quintile 5 | 57,610 | 57,870 | 60,650 | 58,800 | 60,330 | 60,570 | 63,250 | 65,030 | 65,790 | 65,080 |

P.3 Placed 18 year old applicants from England by POLAR4 quintile: 6 days after A level results day

Placed 18 year old applicants: change relative to 2017 cycle totals

| Applicant Status | POLAR4 | 2009 | 2010 | 2011 | 2012 | 2013 | 2014 | 2015 | 2016 | 2017 | 2018 |
|------------------|------------|------|------|------|------|------|------|------|------|------|------|
| Placed | Quintile 1 | -26% | -25% | -21% | -22% | -17% | -10% | -4% | -3% | 0% | -2% |
| | Quintile 2 | -17% | -17% | -14% | -16% | -11% | -6% | -3% | -0% | 0% | -1% |
| | Quintile 3 | -16% | -15% | -12% | -14% | -10% | -8% | -2% | -1% | 0% | -3% |
| | Quintile 4 | -14% | -13% | -9% | -13% | -9% | -7% | -3% | -1% | 0% | -1% |
| | Quintile 5 | -12% | -12% | -8% | -11% | -8% | -8% | -4% | -1% | 0% | -1% |





P.5 Placed 18 year old applicants from England by POLAR4 quintile: 6 days after A level results day

Placed 18 year old applicants: entry rate

| Applicant Status | POLAR4 | 2009 | 2010 | 2011 | 2012 | 2013 | 2014 | 2015 | 2016 | 2017 | 2018 |
|------------------|------------|-------|-------|-------|-------|-------|-------|-------|-------|-------|-------|
| Placed | Quintile 1 | 12.4% | 12.8% | 13.7% | 13.7% | 14.9% | 16.3% | 17.1% | 18.1% | 18.9% | 19.1% |
| | Quintile 2 | 19.4% | 19.6% | 20.8% | 20.5% | 22.0% | 23.5% | 23.9% | 25.1% | 25.6% | 26.0% |
| | Quintile 3 | 24.1% | 24.8% | 26.3% | 25.6% | 27.4% | 28.6% | 29.5% | 30.4% | 31.1% | 30.9% |
| | Quintile 4 | 29.7% | 30.4% | 32.5% | 30.8% | 32.6% | 33.6% | 34.4% | 35.7% | 36.2% | 36.6% |
| | Quintile 5 | 39.9% | 40.5% | 43.4% | 41.1% | 42.6% | 43.4% | 44.1% | 45.5% | 46.2% | 46.4% |

P.6 Placed 18 year old applicants from England by POLAR4 quintile: 6 days after A level results day

| Applicant Status | POLAR4 | 2009 | 2010 | 2011 | 2012 | 2013 | 2014 | 2015 | 2016 | 2017 | 2018 |
|------------------|------------|------|------|------|------|------|------|------|------|------|------|
| Placed | Quintile 1 | 100 | 100 | 100 | 100 | 100 | 100 | 100 | 100 | 100 | 100 |
| | Quintile 2 | 156 | 154 | 152 | 149 | 148 | 144 | 139 | 139 | 135 | 136 |
| | Quintile 3 | 194 | 194 | 192 | 187 | 184 | 176 | 172 | 169 | 164 | 162 |
| | Quintile 4 | 239 | 239 | 237 | 225 | 219 | 207 | 201 | 198 | 191 | 192 |
| | Quintile 5 | 320 | 318 | 316 | 299 | 286 | 267 | 257 | 252 | 244 | 243 |

P.7 Placed 18 year old applicants from Northern Ireland by POLAR4 quintile: 6 days after A level results day

Placed 18 year old applicants: change relative to 2017 cycle totals






P.8 Placed 18 year old applicants from Northern Ireland by POLAR4 quintile: 6 days after A level results day

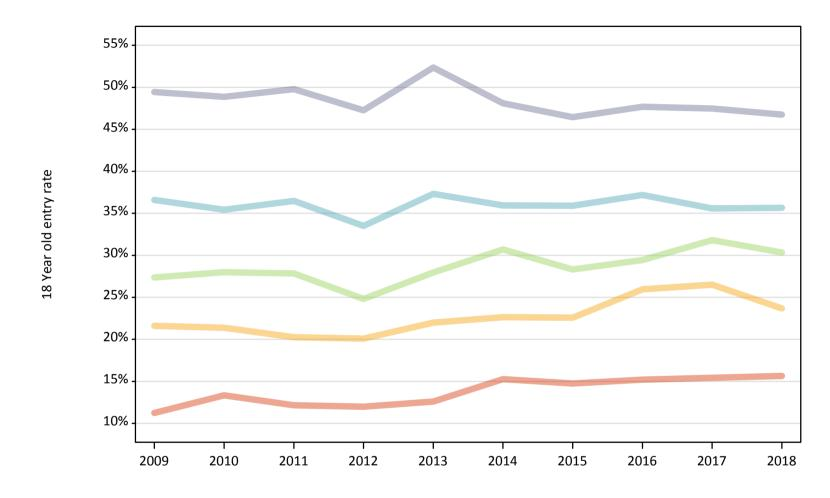
| Applicant Status | POLAR4 | 2009 | 2010 | 2011 | 2012 | 2013 | 2014 | 2015 | 2016 | 2017 | 2018 |
|------------------|------------|-------|-------|-------|-------|-------|-------|-------|-------|-------|-------|
| Placed | Quintile 1 | 540 | 630 | 560 | 560 | 570 | 690 | 690 | 700 | 720 | 700 |
| | Quintile 2 | 660 | 650 | 600 | 600 | 640 | 650 | 670 | 750 | 770 | 660 |
| | Quintile 3 | 1,220 | 1,230 | 1,210 | 1,100 | 1,210 | 1,330 | 1,270 | 1,300 | 1,400 | 1,280 |
| | Quintile 4 | 2,180 | 2,080 | 2,110 | 1,950 | 2,110 | 2,010 | 2,050 | 2,090 | 1,970 | 1,890 |
| | Quintile 5 | 3,820 | 3,670 | 3,630 | 3,440 | 3,690 | 3,320 | 3,260 | 3,280 | 3,210 | 3,030 |

P.9 Placed 18 year old applicants from Northern Ireland by POLAR4 quintile: 6 days after A level results day

Placed 18 year old applicants: change relative to 2017 cycle totals

| Applicant Status | POLAR4 | 2009 | 2010 | 2011 | 2012 | 2013 | 2014 | 2015 | 2016 | 2017 | 2018 |
|------------------|------------|------|------|------|------|------|------|------|------|------|------|
| Placed | Quintile 1 | -25% | -12% | -21% | -22% | -20% | -3% | -4% | -2% | 0% | -3% |
| | Quintile 2 | -13% | -16% | -22% | -22% | -16% | -15% | -13% | -1% | 0% | -14% |
| | Quintile 3 | -13% | -12% | -13% | -22% | -13% | -5% | -9% | -7% | 0% | -9% |
| | Quintile 4 | 11% | 6% | 7% | -1% | 7% | 2% | 4% | 6% | 0% | -4% |
| | Quintile 5 | 19% | 14% | 13% | 7% | 15% | 4% | 2% | 2% | 0% | -6% |





P.11 Placed 18 year old applicants from Northern Ireland by POLAR4 quintile: 6 days after A level results day

Placed 18 year old applicants: entry rate

| Applicant Status | POLAR4 | 2009 | 2010 | 2011 | 2012 | 2013 | 2014 | 2015 | 2016 | 2017 | 2018 |
|------------------|------------|-------|-------|-------|-------|-------|-------|-------|-------|-------|-------|
| Placed | Quintile 1 | 11.2% | 13.3% | 12.2% | 12.0% | 12.6% | 15.3% | 14.7% | 15.2% | 15.4% | 15.6% |
| | Quintile 2 | 21.6% | 21.4% | 20.3% | 20.1% | 22.0% | 22.6% | 22.6% | 26.0% | 26.5% | 23.7% |
| | Quintile 3 | 27.4% | 28.0% | 27.8% | 24.8% | 28.0% | 30.7% | 28.3% | 29.4% | 31.8% | 30.3% |
| | Quintile 4 | 36.6% | 35.4% | 36.5% | 33.5% | 37.3% | 35.9% | 35.9% | 37.2% | 35.6% | 35.7% |
| | Quintile 5 | 49.4% | 48.9% | 49.8% | 47.3% | 52.4% | 48.1% | 46.4% | 47.7% | 47.5% | 46.7% |

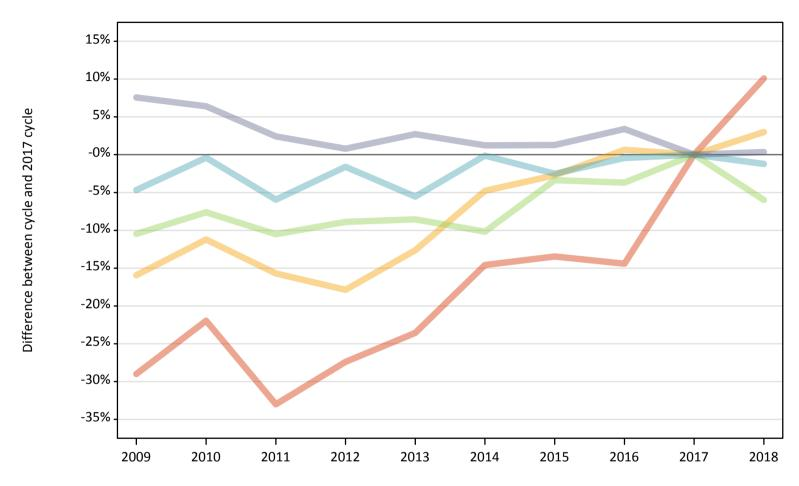
P.12 Placed 18 year old applicants from Northern Ireland by POLAR4 quintile: 6 days after A level results day

| Applicant Status | POLAR4 | 2009 | 2010 | 2011 | 2012 | 2013 | 2014 | 2015 | 2016 | 2017 | 2018 |
|------------------|------------|------|------|------|------|------|------|------|------|------|------|
| Placed | Quintile 1 | 100 | 100 | 100 | 100 | 100 | 100 | 100 | 100 | 100 | 100 |
| | Quintile 2 | 192 | 160 | 167 | 168 | 175 | 148 | 153 | 171 | 172 | 151 |
| | Quintile 3 | 244 | 210 | 229 | 207 | 222 | 201 | 192 | 194 | 206 | 194 |
| | Quintile 4 | 326 | 266 | 300 | 279 | 297 | 235 | 244 | 245 | 230 | 228 |
| | Quintile 5 | 440 | 367 | 409 | 394 | 416 | 315 | 315 | 314 | 307 | 299 |

P.13 Placed 18 year old applicants from Scotland by POLAR4 quintile: 6 days after A level results day

Placed 18 year old applicants: change relative to 2017 cycle totals





P.14 Placed 18 year old applicants from Scotland by POLAR4 quintile: 6 days after A level results day

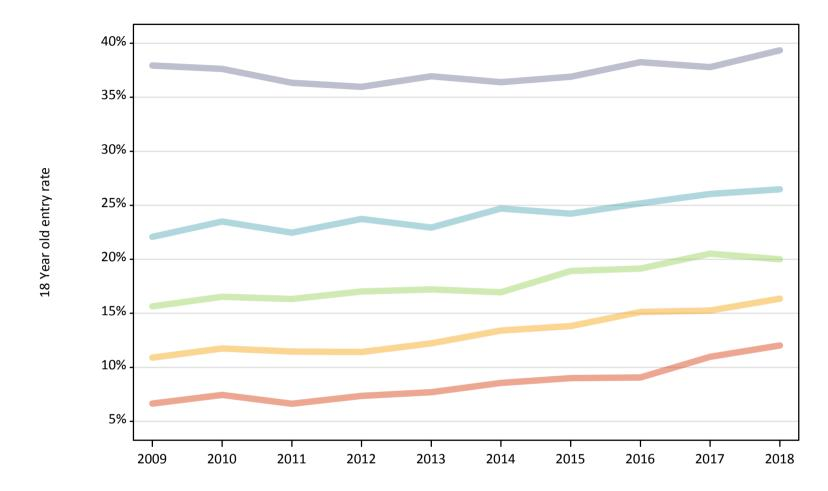
| Applicant Status | POLAR4 | 2009 | 2010 | 2011 | 2012 | 2013 | 2014 | 2015 | 2016 | 2017 | 2018 |
|------------------|------------|-------|-------|-------|-------|-------|-------|-------|-------|-------|-------|
| Placed | Quintile 1 | 440 | 490 | 420 | 450 | 480 | 530 | 540 | 530 | 620 | 690 |
| | Quintile 2 | 1,180 | 1,240 | 1,180 | 1,150 | 1,220 | 1,330 | 1,360 | 1,410 | 1,400 | 1,440 |
| | Quintile 3 | 2,140 | 2,210 | 2,140 | 2,180 | 2,180 | 2,140 | 2,310 | 2,300 | 2,390 | 2,240 |
| | Quintile 4 | 3,220 | 3,360 | 3,180 | 3,320 | 3,190 | 3,370 | 3,290 | 3,360 | 3,380 | 3,340 |
| | Quintile 5 | 7,270 | 7,190 | 6,920 | 6,810 | 6,940 | 6,840 | 6,840 | 6,990 | 6,760 | 6,780 |

P.15 Placed 18 year old applicants from Scotland by POLAR4 quintile: 6 days after A level results day

Placed 18 year old applicants: change relative to 2017 cycle totals

| Applicant S | itatus POLAR4 | 2009 | 2010 | 2011 | 2012 | 2013 | 2014 | 2015 | 2016 | 2017 | 2018 |
|-------------|---------------|------|------|------|------|------|------|------|------|------|------|
| Placed | Quintile 1 | -29% | -22% | -33% | -27% | -24% | -15% | -13% | -14% | 0% | 10% |
| | Quintile 2 | -16% | -11% | -16% | -18% | -13% | -5% | -3% | 1% | 0% | 3% |
| | Quintile 3 | -10% | -8% | -11% | -9% | -9% | -10% | -3% | -4% | 0% | -6% |
| | Quintile 4 | -5% | -0% | -6% | -2% | -6% | -0% | -3% | -0% | 0% | -1% |
| | Quintile 5 | 8% | 6% | 2% | 1% | 3% | 1% | 1% | 3% | 0% | 0% |





P.17 Placed 18 year old applicants from Scotland by POLAR4 quintile: 6 days after A level results day

Placed 18 year old applicants: entry rate

| Applicant Status | POLAR4 | 2009 | 2010 | 2011 | 2012 | 2013 | 2014 | 2015 | 2016 | 2017 | 2018 |
|------------------|------------|-------|-------|-------|-------|-------|-------|-------|-------|-------|-------|
| Placed | Quintile 1 | 6.6% | 7.5% | 6.6% | 7.4% | 7.7% | 8.6% | 9.0% | 9.1% | 11.0% | 12.0% |
| | Quintile 2 | 10.9% | 11.7% | 11.5% | 11.4% | 12.2% | 13.4% | 13.8% | 15.1% | 15.3% | 16.4% |
| | Quintile 3 | 15.6% | 16.5% | 16.3% | 17.0% | 17.2% | 16.9% | 18.9% | 19.1% | 20.5% | 20.0% |
| | Quintile 4 | 22.1% | 23.5% | 22.5% | 23.7% | 22.9% | 24.7% | 24.2% | 25.2% | 26.0% | 26.5% |
| | Quintile 5 | 37.9% | 37.6% | 36.3% | 36.0% | 36.9% | 36.4% | 36.9% | 38.2% | 37.8% | 39.3% |

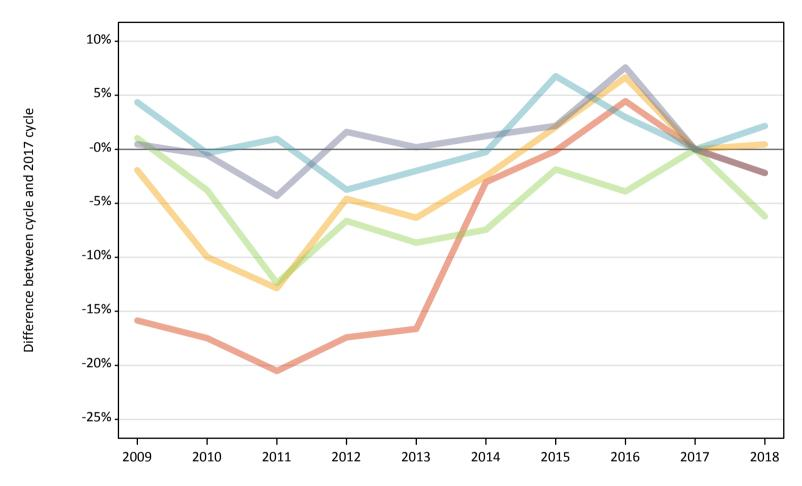
P.18 Placed 18 year old applicants from Scotland by POLAR4 quintile: 6 days after A level results day

| Applicant Status | POLAR4 | 2009 | 2010 | 2011 | 2012 | 2013 | 2014 | 2015 | 2016 | 2017 | 2018 |
|------------------|------------|------|------|------|------|------|------|------|------|------|------|
| Placed | Quintile 1 | 100 | 100 | 100 | 100 | 100 | 100 | 100 | 100 | 100 | 100 |
| | Quintile 2 | 164 | 158 | 173 | 155 | 159 | 157 | 154 | 167 | 139 | 136 |
| | Quintile 3 | 236 | 222 | 246 | 232 | 224 | 198 | 210 | 211 | 187 | 166 |
| | Quintile 4 | 333 | 315 | 339 | 323 | 298 | 289 | 269 | 278 | 237 | 220 |
| | Quintile 5 | 571 | 505 | 548 | 489 | 480 | 425 | 410 | 422 | 344 | 327 |

P.19 Placed 18 year old applicants from Wales by POLAR4 quintile: 6 days after A level results day

Placed 18 year old applicants: change relative to 2017 cycle totals





P.20 Placed 18 year old applicants from Wales by POLAR4 quintile: 6 days after A level results day

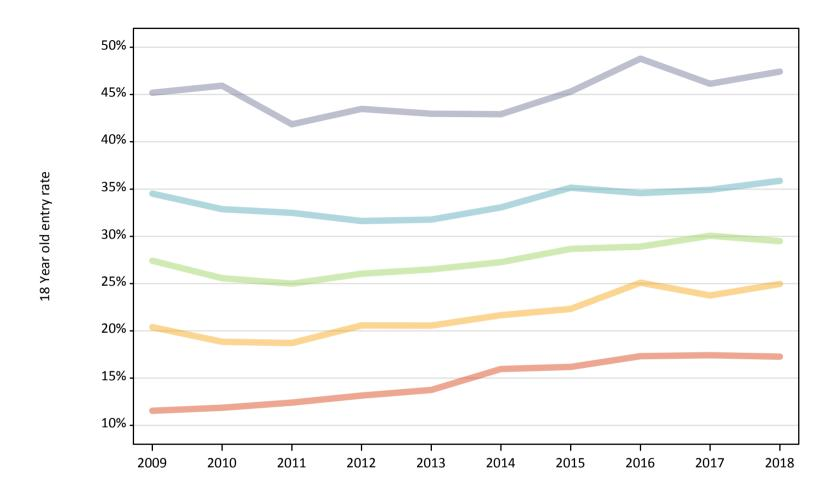
| Applicant Stat | tus POLAR4 | 2009 | 2010 | 2011 | 2012 | 2013 | 2014 | 2015 | 2016 | 2017 | 2018 |
|----------------|------------|-------|-------|-------|-------|-------|-------|-------|-------|-------|-------|
| Placed | Quintile 1 | 1,190 | 1,170 | 1,120 | 1,170 | 1,180 | 1,370 | 1,410 | 1,480 | 1,410 | 1,380 |
| | Quintile 2 | 2,140 | 1,960 | 1,900 | 2,080 | 2,040 | 2,120 | 2,220 | 2,320 | 2,180 | 2,190 |
| | Quintile 3 | 2,460 | 2,340 | 2,130 | 2,270 | 2,220 | 2,250 | 2,390 | 2,340 | 2,430 | 2,280 |
| | Quintile 4 | 2,040 | 1,940 | 1,970 | 1,880 | 1,910 | 1,950 | 2,080 | 2,010 | 1,950 | 1,990 |
| | Quintile 5 | 2,120 | 2,100 | 2,020 | 2,140 | 2,110 | 2,140 | 2,160 | 2,270 | 2,110 | 2,060 |

P.21 Placed 18 year old applicants from Wales by POLAR4 quintile: 6 days after A level results day

Placed 18 year old applicants: change relative to 2017 cycle totals

| Applicant Status | POLAR4 | 2009 | 2010 | 2011 | 2012 | 2013 | 2014 | 2015 | 2016 | 2017 | 2018 |
|------------------|------------|------|------|------|------|------|------|------|------|------|------|
| Placed | Quintile 1 | -16% | -17% | -21% | -17% | -17% | -3% | -0% | 4% | 0% | -2% |
| | Quintile 2 | -2% | -10% | -13% | -5% | -6% | -2% | 2% | 7% | 0% | 0% |
| | Quintile 3 | 1% | -4% | -12% | -7% | -9% | -7% | -2% | -4% | 0% | -6% |
| | Quintile 4 | 4% | -0% | 1% | -4% | -2% | -0% | 7% | 3% | 0% | 2% |
| | Quintile 5 | 0% | -1% | -4% | 2% | 0% | 1% | 2% | 8% | 0% | -2% |





P.23 Placed 18 year old applicants from Wales by POLAR4 quintile: 6 days after A level results day

Placed 18 year old applicants: entry rate

| Applicant Status | POLAR4 | 2009 | 2010 | 2011 | 2012 | 2013 | 2014 | 2015 | 2016 | 2017 | 2018 |
|------------------|------------|-------|-------|-------|-------|-------|-------|-------|-------|-------|-------|
| Placed | Quintile 1 | 11.5% | 11.9% | 12.4% | 13.1% | 13.8% | 16.0% | 16.2% | 17.3% | 17.4% | 17.3% |
| | Quintile 2 | 20.4% | 18.8% | 18.7% | 20.6% | 20.6% | 21.7% | 22.3% | 25.1% | 23.7% | 25.0% |
| | Quintile 3 | 27.4% | 25.6% | 25.0% | 26.0% | 26.5% | 27.3% | 28.7% | 28.9% | 30.1% | 29.5% |
| | Quintile 4 | 34.5% | 32.9% | 32.5% | 31.6% | 31.8% | 33.1% | 35.1% | 34.6% | 34.9% | 35.9% |
| | Quintile 5 | 45.2% | 45.9% | 41.9% | 43.5% | 43.0% | 42.9% | 45.3% | 48.8% | 46.1% | 47.4% |

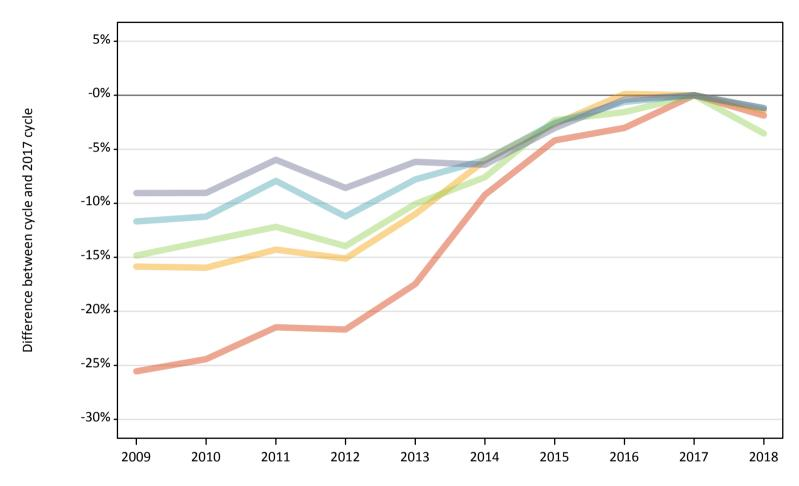
P.24 Placed 18 year old applicants from Wales by POLAR4 quintile: 6 days after A level results day

| Applicant Status | POLAR4 | 2009 | 2010 | 2011 | 2012 | 2013 | 2014 | 2015 | 2016 | 2017 | 2018 |
|------------------|------------|------|------|------|------|------|------|------|------|------|------|
| Placed | Quintile 1 | 100 | 100 | 100 | 100 | 100 | 100 | 100 | 100 | 100 | 100 |
| | Quintile 2 | 177 | 159 | 151 | 157 | 149 | 136 | 138 | 145 | 136 | 145 |
| | Quintile 3 | 238 | 216 | 202 | 198 | 193 | 171 | 177 | 167 | 173 | 171 |
| | Quintile 4 | 299 | 277 | 262 | 241 | 231 | 207 | 217 | 200 | 201 | 208 |
| | Quintile 5 | 392 | 387 | 338 | 331 | 313 | 269 | 280 | 282 | 265 | 275 |

P.25 Placed 18 year old applicants from the UK by POLAR4 quintile: 6 days after A level results day

Placed 18 year old applicants: change relative to 2017 cycle totals





P.26 Placed 18 year old applicants from the UK by POLAR4 quintile: 6 days after A level results day

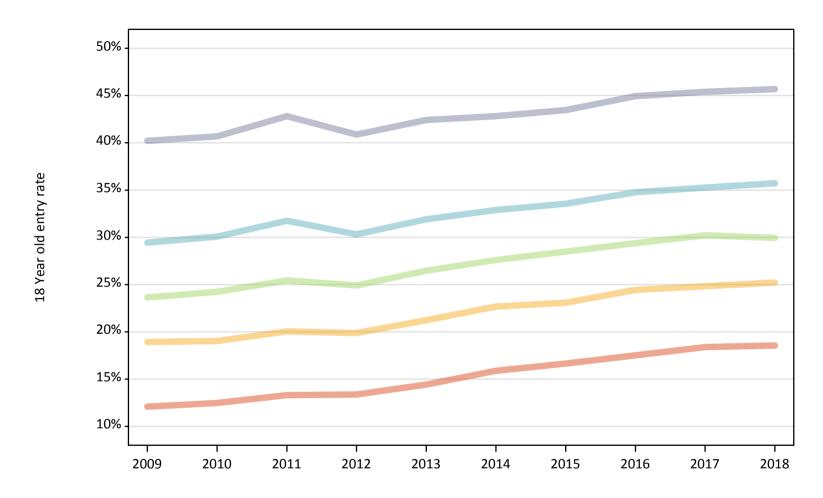
| Applicant Status | POLAR4 | 2009 | 2010 | 2011 | 2012 | 2013 | 2014 | 2015 | 2016 | 2017 | 2018 |
|------------------|------------|--------|--------|--------|--------|--------|--------|--------|--------|--------|--------|
| Placed | Quintile 1 | 18,310 | 18,590 | 19,310 | 19,260 | 20,300 | 22,330 | 23,570 | 23,860 | 24,600 | 24,130 |
| | Quintile 2 | 29,130 | 29,090 | 29,680 | 29,390 | 30,810 | 32,530 | 33,700 | 34,660 | 34,620 | 34,130 |
| | Quintile 3 | 37,290 | 37,870 | 38,450 | 37,670 | 39,380 | 40,460 | 42,780 | 43,100 | 43,780 | 42,240 |
| | Quintile 4 | 47,080 | 47,320 | 49,090 | 47,330 | 49,160 | 50,110 | 51,950 | 52,980 | 53,310 | 52,660 |
| | Quintile 5 | 70,820 | 70,830 | 73,220 | 71,190 | 73,070 | 72,870 | 75,510 | 77,570 | 77,870 | 76,960 |

P.27 Placed 18 year old applicants from the UK by POLAR4 quintile: 6 days after A level results day

Placed 18 year old applicants: change relative to 2017 cycle totals

| Applicant Status | POLAR4 | 2009 | 2010 | 2011 | 2012 | 2013 | 2014 | 2015 | 2016 | 2017 | 2018 |
|------------------|------------|------|------|------|------|------|------|------|------|------|------|
| Placed | Quintile 1 | -26% | -24% | -21% | -22% | -17% | -9% | -4% | -3% | 0% | -2% |
| | Quintile 2 | -16% | -16% | -14% | -15% | -11% | -6% | -3% | 0% | 0% | -1% |
| | Quintile 3 | -15% | -14% | -12% | -14% | -10% | -8% | -2% | -2% | 0% | -4% |
| | Quintile 4 | -12% | -11% | -8% | -11% | -8% | -6% | -3% | -1% | 0% | -1% |
| | Quintile 5 | -9% | -9% | -6% | -9% | -6% | -6% | -3% | -0% | 0% | -1% |





P.29 Placed 18 year old applicants from the UK by POLAR4 quintile: 6 days after A level results day

Placed 18 year old applicants: entry rate

| Applicant Status | POLAR4 | 2009 | 2010 | 2011 | 2012 | 2013 | 2014 | 2015 | 2016 | 2017 | 2018 |
|------------------|------------|-------|-------|-------|-------|-------|-------|-------|-------|-------|-------|
| Placed | Quintile 1 | 12.1% | 12.5% | 13.3% | 13.4% | 14.4% | 15.9% | 16.6% | 17.5% | 18.4% | 18.6% |
| | Quintile 2 | 18.9% | 19.0% | 20.0% | 19.9% | 21.2% | 22.7% | 23.1% | 24.4% | 24.8% | 25.2% |
| | Quintile 3 | 23.6% | 24.2% | 25.4% | 24.9% | 26.5% | 27.6% | 28.5% | 29.4% | 30.2% | 29.9% |
| | Quintile 4 | 29.4% | 30.1% | 31.7% | 30.3% | 31.9% | 32.9% | 33.6% | 34.8% | 35.3% | 35.7% |
| | Quintile 5 | 40.2% | 40.7% | 42.8% | 40.9% | 42.4% | 42.8% | 43.5% | 44.9% | 45.4% | 45.7% |

P.30 Placed 18 year old applicants from the UK by POLAR4 quintile: 6 days after A level results day

| Applicant Status | POLAR4 | 2009 | 2010 | 2011 | 2012 | 2013 | 2014 | 2015 | 2016 | 2017 | 2018 |
|------------------|------------|------|------|------|------|------|------|------|------|------|------|
| Placed | Quintile 1 | 100 | 100 | 100 | 100 | 100 | 100 | 100 | 100 | 100 | 100 |
| | Quintile 2 | 157 | 153 | 151 | 149 | 147 | 143 | 139 | 139 | 135 | 136 |
| | Quintile 3 | 196 | 194 | 191 | 186 | 184 | 174 | 171 | 168 | 164 | 161 |
| | Quintile 4 | 244 | 241 | 239 | 227 | 221 | 207 | 202 | 198 | 192 | 192 |
| | Quintile 5 | 333 | 326 | 322 | 306 | 294 | 270 | 261 | 256 | 247 | 246 |