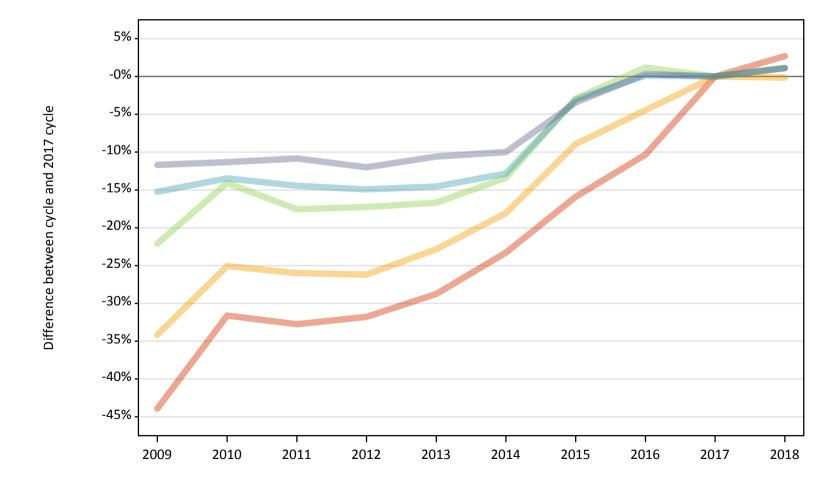
Daily Clearing Analysis: SIMD16



Analysis at 00:05 on Thursday 23 August 2018 (7 days after A level results day)

J.1 Placed applicants from Scotland by SIMD16 quintile: 7 days after A level results day Placed applicants: change relative to 2017 cycle totals





Note: The percentage change is not plotted in the above chart for groups with fewer than 30 placed applicants in any one cycle.

J.2 Placed applicants from Scotland by SIMD16 quintile: 7 days after A level results day

Applicant Status	SIMD16	2009	2010	2011	2012	2013	2014	2015	2016	2017	2018
Placed	Quintile 1	2,730	3,330	3,270	3,320	3,470	3,730	4,090	4,360	4,870	5,000
	Quintile 2	3,500	3,980	3,930	3,920	4,100	4,350	4,840	5,070	5,310	5,300
	Quintile 3	4,770	5,260	5,050	5,070	5,100	5,300	5,950	6,200	6,120	6,190
	Quintile 4	6,430	6,570	6,490	6,460	6,480	6,610	7,360	7,600	7,590	7,670
	Quintile 5	8,570	8,610	8,660	8,540	8,680	8,740	9,370	9,740	9,710	9,810

J.3 Placed applicants from Scotland by SIMD16 quintile: 7 days after A level results day

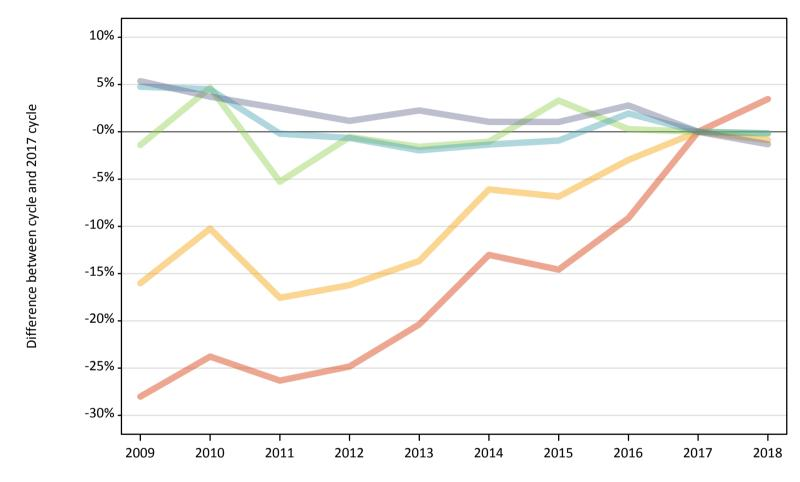
Placed applicants: change relative to 2017 cycle totals

Applicant Status	SIMD16	2009	2010	2011	2012	2013	2014	2015	2016	2017	2018
Placed	Quintile 1	-44%	-32%	-33%	-32%	-29%	-23%	-16%	-10%	0%	3%
	Quintile 2	-34%	-25%	-26%	-26%	-23%	-18%	-9%	-4%	0%	-0%
	Quintile 3	-22%	-14%	-18%	-17%	-17%	-13%	-3%	1%	0%	1%
	Quintile 4	-15%	-13%	-14%	-15%	-15%	-13%	-3%	0%	0%	1%
	Quintile 5	-12%	-11%	-11%	-12%	-11%	-10%	-3%	0%	0%	1%

Note: The percentage change is not recorded in the above table for groups with fewer than 10 placed applicants in that cycle or in the 2017 cycle.

J.4 Placed 18 year old applicants from Scotland by SIMD16 quintile: 7 days after A level results day Placed 18 year old applicants: change relative to 2017 cycle totals





Note: The percentage change is not plotted in the above chart for groups with fewer than 30 placed applicants in any one cycle.

J.5 Placed 18 year old applicants from Scotland by SIMD16 quintile: 7 days after A level results day

Applicant Status	SIMD16	2009	2010	2011	2012	2013	2014	2015	2016	2017	2018
Placed	Quintile 1	1,020	1,080	1,040	1,060	1,130	1,230	1,210	1,280	1,410	1,460
	Quintile 2	1,640	1,750	1,610	1,640	1,690	1,830	1,820	1,900	1,950	1,940
	Quintile 3	2,540	2,690	2,440	2,560	2,530	2,550	2,660	2,580	2,570	2,570
	Quintile 4	3,730	3,720	3,550	3,540	3,490	3,510	3,530	3,630	3,560	3,550
	Quintile 5	5,360	5,280	5,210	5,150	5,200	5,140	5,140	5,230	5,090	5,020

J.6 Placed 18 year old applicants from Scotland by SIMD16 quintile: 7 days after A level results day

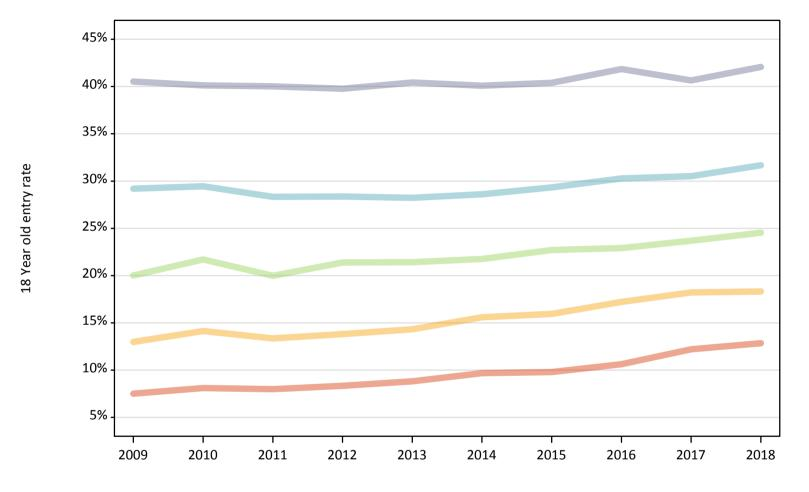
Placed 18 year old applicants: change relative to 2017 cycle totals

Applicant Status	SIMD16	2009	2010	2011	2012	2013	2014	2015	2016	2017	2018
Placed	Quintile 1	-28%	-24%	-26%	-25%	-20%	-13%	-15%	-9%	0%	3%
	Quintile 2	-16%	-10%	-18%	-16%	-14%	-6%	-7%	-3%	0%	-1%
	Quintile 3	-1%	5%	-5%	-1%	-2%	-1%	3%	0%	0%	-0%
	Quintile 4	5%	4%	-0%	-1%	-2%	-1%	-1%	2%	0%	-0%
	Quintile 5	5%	4%	2%	1%	2%	1%	1%	3%	0%	-1%

Note: The percentage change is not recorded in the above table for groups with fewer than 10 placed applicants in that cycle or in the 2017 cycle.

J.7 Placed 18 year old applicants from Scotland by SIMD16 quintile: 7 days after A level results day Placed 18 year old applicants: entry rate





J.8 Placed 18 year old applicants from Scotland by SIMD16 quintile: 7 days after A level results day

Placed 18 year old applicants: entry rate

Applicant Status	SIMD16	2009	2010	2011	2012	2013	2014	2015	2016	2017	2018
Placed	Quintile 1	7.5%	8.1%	8.0%	8.3%	8.8%	9.7%	9.8%	10.6%	12.2%	12.9%
	Quintile 2	13.0%	14.1%	13.3%	13.8%	14.3%	15.6%	15.9%	17.2%	18.2%	18.3%
	Quintile 3	20.0%	21.7%	20.0%	21.4%	21.4%	21.8%	22.7%	22.9%	23.7%	24.5%
	Quintile 4	29.2%	29.4%	28.3%	28.4%	28.2%	28.6%	29.3%	30.3%	30.5%	31.7%
	Quintile 5	40.5%	40.1%	40.0%	39.8%	40.4%	40.1%	40.4%	41.8%	40.6%	42.1%

J.9 Placed 18 year old applicants from Scotland by SIMD16 quintile: 7 days after A level results day

Placed 18 year old applicants: entry rate (indexed to 100 = Quintile 1)

Applicant Status	SIMD16	2009	2010	2011	2012	2013	2014	2015	2016	2017	2018
Placed	Quintile 1	100	100	100	100	100	100	100	100	100	100
	Quintile 2	173	175	167	166	162	161	163	162	149	142
	Quintile 3	267	268	250	256	243	225	232	215	194	191
	Quintile 4	389	364	355	340	320	296	299	285	250	246
	Quintile 5	540	496	501	477	459	414	412	394	333	327