# **Daily Clearing Analysis: Overview**



# B7 Nursing analysis at 00:05 on Thursday 23 August 2018 (7 days after A level results day)

## AB.1 Placed applicants to nursing from Wales, 2018 cycle

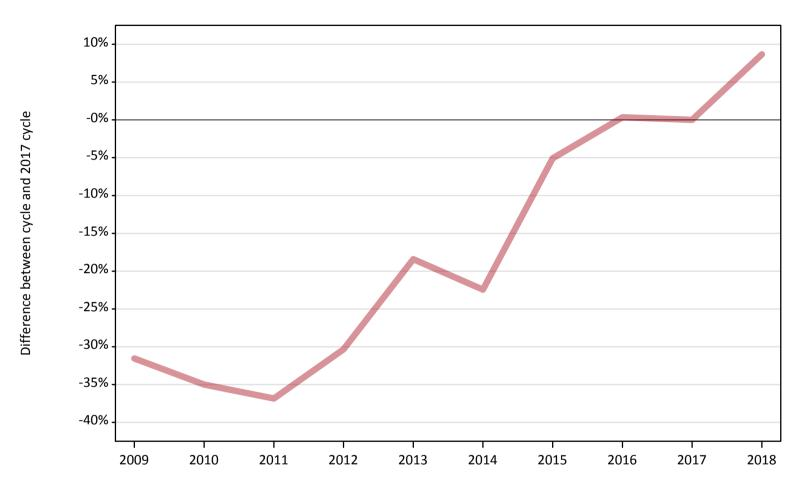
Applicant type	Status	2018
Main scheme	Placed (Clearing)	60
	Placed (Adjustment)	0
	Placed (Firm)	1,380
	Placed (Insurance)	20
	Placed (Other)	50
	Holding offer	270
	Free to be placed in Clearing	860
Direct to Clearing	Placed (Direct to Clearing)	20
	Other (Direct to Clearing)	30
All applicants	Placed	1,540

# AB.2 Summary of nursing applicants who are placed, holding offers or free to be placed in Clearing (Wales)



Placed applicants to nursing: difference between cycle and 2017 cycle





Note: The percentage change is not plotted in the above chart for groups with fewer than 30 placed applicants in any one cycle.

# AB.4 Placed applicants to nursing from Wales: 7 days after A level results day

Placed applicants to nursing: applicants at 7 days after A level results day

Applicant type Status	2009	2010	2011	2012	2013	2014	2015	2016	2017	2018
All applicants Placed	970	920	900	990	1,160	1,100	1,350	1,420	1,420	1,540

#### AB.5 Placed applicants to nursing from Wales: 7 days after A level results day

Placed applicants to nursing: difference between cycle and 2017 cycle

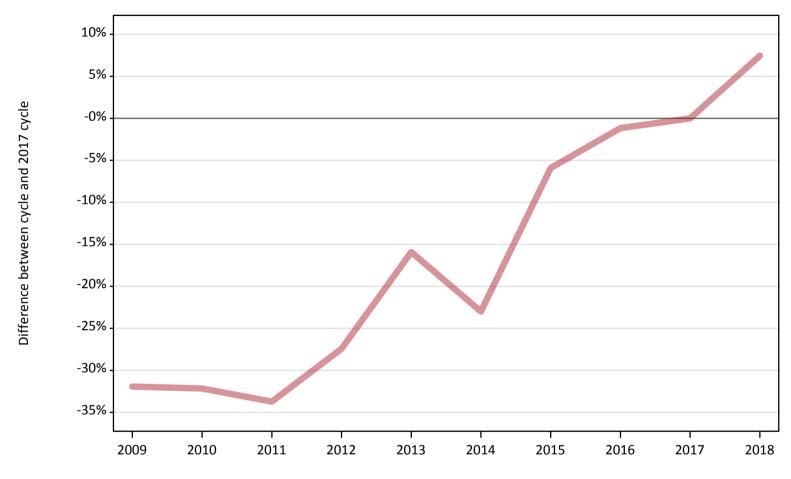
Applicant type Status	2009	2010	2011	2012	2013	2014	2015	2016	2017	2018
All applicants Placed	-32%	-35%	-37%	-30%	-18%	-22%	-5%	0%	0%	9%

Note: The percentage change is not recorded in the above table for groups with fewer than 10 placed applicants in that cycle or in the 2017 cycle.

#### AB.6 Placed main scheme applicants to nursing from Wales: 7 days after A level results day

All Main scheme placed routes (excluding Adjustment): difference between cycle and 2017 cycle





Note: The percentage change is not plotted in the above chart for groups with fewer than 30 placed applicants in any one cycle.

# AB.7 Placed main scheme applicants to nursing from Wales: 7 days after A level results day

All Main scheme placed routes (excluding Adjustment): applicants at 7 days after A level results day

Applicant type	Status	2009	2010	2011	2012	2013	2014	2015	2016	2017	2018
Main scheme	Placed (Clearing)	20	10	20	30	40	70	70	70	50	60
	Placed (Firm)	880	870	850	930	1,080	990	1,210	1,270	1,290	1,380
	Placed (Insurance)	20	20	10	10	10	20	20	30	20	20
	Placed (Other)	60	20	10	20	20	20	30	50	50	50

#### AB.8 Placed main scheme applicants to nursing from Wales: 7 days after A level results day

All Main scheme placed routes (excluding Adjustment): difference between cycle and 2017 cycle

Applicant type	Status	2009	2010	2011	2012	2013	2014	2015	2016	2017	2018
Main scheme	Placed (Clearing)	-72%	-85%	-68%	-53%	-21%	34%	30%	36%	0%	21%
	Placed (Firm)	-32%	-32%	-34%	-27%	-16%	-23%	-6%	-1%	0%	7%
	Placed (Insurance)	13%	27%	-20%	-33%	-40%	7%	53%	67%	0%	60%
	Placed (Other)	22%	-60%	-80%	-64%	-58%	-62%	-38%	-8%	0%	-10%

Note: The percentage change is not recorded in the above table for groups with fewer than 10 placed applicants in that cycle or in the 2017 cycle.

## AB.9 Main scheme applicants placed to nursing through adjustment: 7 days after A level results day

Placed through adjustment: difference between cycle and 2017 cycle

# [This chart is not part of this report]

### AB.10 Main scheme applicants placed to nursing through adjustment: 7 days after A level results day

Placed through adjustment: applicants at 7 days after A level results day

Applicant type Status	2009	2010	2011	2012	2013	2014	2015	2016	2017	2018
Main scheme Placed (Adjustment)	0	0	0	0	0	0	0	0	0	0

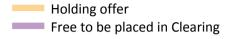
#### AB.11 Main scheme applicants placed to nursing through adjustment: 7 days after A level results day

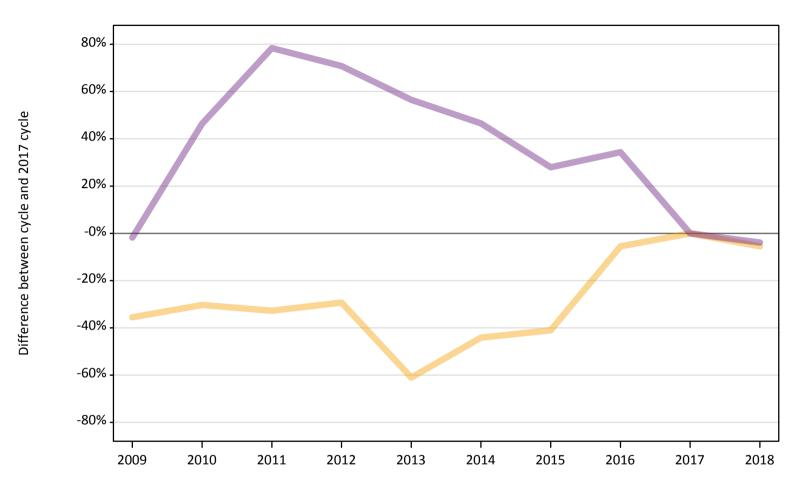
Placed through adjustment: difference between cycle and 2017 cycle

# [This table is not part of this report]

# AB.12 Main scheme applicants to nursing not currently placed from Wales: 7 days after A level results day

Applicants in unplaced states: difference between cycle and 2017 cycle





Note: The percentage change is not plotted in the above chart for groups with fewer than 30 unplaced applicants in any one cycle.

# AB.13 Main scheme applicants to nursing not currently placed from Wales: 7 days after A level results day

Applicants in unplaced states: applicants at 7 days after A level results day

Applicant type	Status	2009	2010	2011	2012	2013	2014	2015	2016	2017	2018
Main scheme	Holding offer	190	200	200	210	110	160	170	270	290	270
	Free to be placed in Clearing	880	1,310	1,600	1,530	1,400	1,310	1,140	1,200	890	860

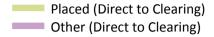
## AB.14 Main scheme applicants to nursing not currently placed from Wales: 7 days after A level results day

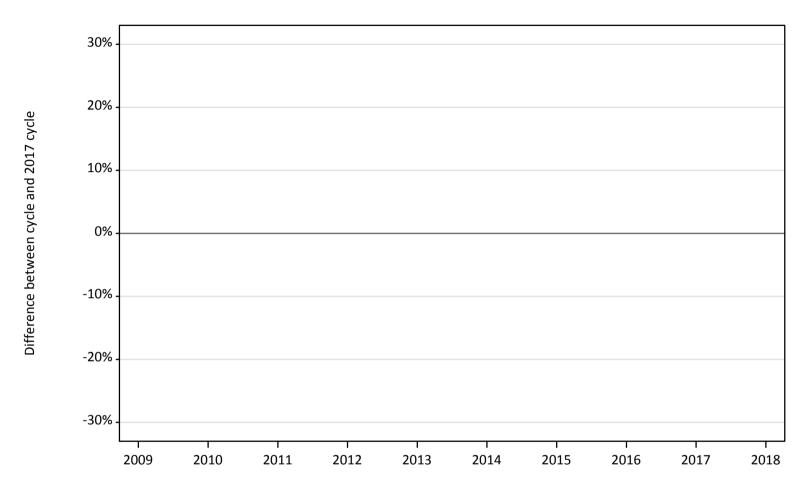
Applicants in unplaced states: difference between cycle and 2017 cycle

Applicant type	Status	2009	2010	2011	2012	2013	2014	2015	2016	2017	2018
Main scheme	Holding offer	-36%	-30%	-33%	-29%	-61%	-44%	-41%	-6%	0%	-6%
	Free to be placed in Clearing	-2%	46%	78%	71%	56%	47%	28%	34%	0%	-4%

Note: The percentage change is not recorded in the above table for groups with fewer than 10 unplaced applicants in that cycle or in the 2017 cycle.

Direct to Clearing: difference between cycle and 2017 cycle





Note: The percentage change is not plotted in the above chart for groups with fewer than 30 placed applicants in any one cycle.

# AB.16 Direct to Clearing applicants from Wales: 7 days after A level results day

Direct to Clearing 7 days after A level results day

Applicant type Status	2009	2010	2011	2012	2013	2014	2015	2016	2017	2018
Direct to Clearing Placed (Direct to Clearing)	0	0	0	0	0	0	10	10	10	20
Other (Direct to Clearing)	0	0	0	0	0	0	0	0	30	30

## AB.17 Direct to Clearing applicants from Wales: 7 days after A level results day

Direct to Clearing: difference between cycle and 2017 cycle

Applicant type	Status	2009	2010	2011	2012	2013	2014	2015	2016	2017	2018
Direct to Clearing	Placed (Direct to Clearing)							0%	-36%	0%	109%
	Other (Direct to Clearing)									0%	-17%

Note: The percentage change is not recorded in the above table for groups with fewer than 10 placed applicants in that cycle or in the 2017 cycle.