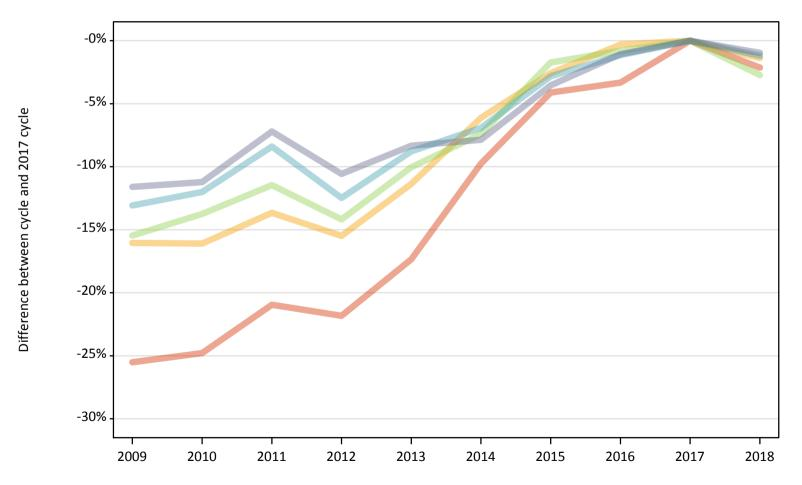
Daily Clearing Analysis: POLAR4



Analysis at 00:05 on Friday 24 August 2018 (8 days after A level results day)

P.1 Placed 18 year old applicants from England by POLAR4 quintile: 8 days after A level results day Placed 18 year old applicants: change relative to 2017 cycle totals





P.2 Placed 18 year old applicants from England by POLAR4 quintile: 8 days after A level results day

Applicant Status	POLAR4	2009	2010	2011	2012	2013	2014	2015	2016	2017	2018
Placed	Quintile 1	16,520	16,680	17,540	17,340	18,340	20,020	21,270	21,450	22,180	21,710
	Quintile 2	25,750	25,740	26,490	25,930	27,190	28,800	29,890	30,590	30,680	30,260
	Quintile 3	32,120	32,780	33,640	32,610	34,180	35,180	37,340	37,690	38,000	36,960
	Quintile 4	40,480	40,980	42,650	40,760	42,480	43,340	45,250	46,030	46,570	46,010
	Quintile 5	58,660	58,920	61,580	59,350	60,840	61,140	64,010	65,660	66,360	65,720

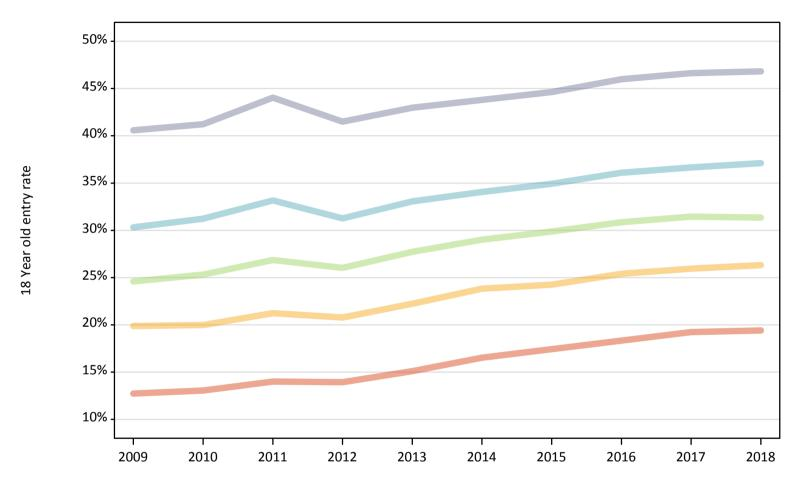
P.3 Placed 18 year old applicants from England by POLAR4 quintile: 8 days after A level results day

Placed 18 year old applicants: change relative to 2017 cycle totals

Applicant Status	POLAR4	2009	2010	2011	2012	2013	2014	2015	2016	2017	2018
Placed	Quintile 1	-26%	-25%	-21%	-22%	-17%	-10%	-4%	-3%	0%	-2%
	Quintile 2	-16%	-16%	-14%	-15%	-11%	-6%	-3%	-0%	0%	-1%
	Quintile 3	-15%	-14%	-11%	-14%	-10%	-7%	-2%	-1%	0%	-3%
	Quintile 4	-13%	-12%	-8%	-12%	-9%	-7%	-3%	-1%	0%	-1%
	Quintile 5	-12%	-11%	-7%	-11%	-8%	-8%	-4%	-1%	0%	-1%

P.4 Placed 18 year old applicants from England by POLAR4 quintile: 8 days after A level results day Placed 18 year old applicants: entry rate





P.5 Placed 18 year old applicants from England by POLAR4 quintile: 8 days after A level results day

Placed 18 year old applicants: entry rate

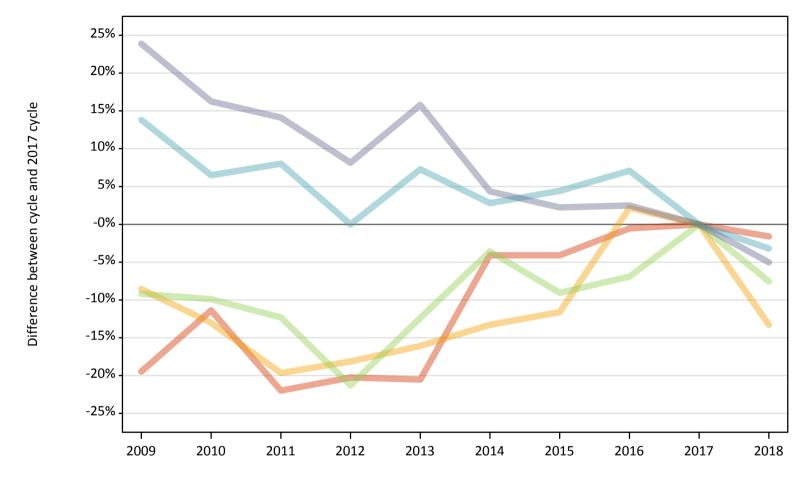
Applicant Status	POLAR4	2009	2010	2011	2012	2013	2014	2015	2016	2017	2018
Placed	Quintile 1	12.7%	13.0%	14.0%	13.9%	15.1%	16.5%	17.4%	18.3%	19.2%	19.4%
	Quintile 2	19.9%	20.0%	21.2%	20.8%	22.2%	23.8%	24.3%	25.4%	25.9%	26.3%
	Quintile 3	24.6%	25.3%	26.9%	26.0%	27.7%	29.0%	29.9%	30.9%	31.4%	31.3%
	Quintile 4	30.3%	31.2%	33.2%	31.3%	33.1%	34.1%	34.9%	36.1%	36.6%	37.1%
	Quintile 5	40.6%	41.2%	44.0%	41.5%	43.0%	43.8%	44.6%	46.0%	46.6%	46.8%

P.6 Placed 18 year old applicants from England by POLAR4 quintile: 8 days after A level results day

Applicant Status	POLAR4	2009	2010	2011	2012	2013	2014	2015	2016	2017	2018
Placed	Quintile 1	100	100	100	100	100	100	100	100	100	100
	Quintile 2	156	153	152	149	147	144	139	139	135	136
	Quintile 3	193	194	192	187	184	176	172	168	164	162
	Quintile 4	238	239	237	224	219	206	201	197	191	191
	Quintile 5	319	316	314	298	285	265	256	251	243	241

P.7 Placed 18 year old applicants from Northern Ireland by POLAR4 quintile: 8 days after A level results day Placed 18 year old applicants: change relative to 2017 cycle totals





P.8 Placed 18 year old applicants from Northern Ireland by POLAR4 quintile: 8 days after A level results day

Applicant Status	POLAR4	2009	2010	2011	2012	2013	2014	2015	2016	2017	2018
Placed	Quintile 1	610	670	590	600	600	720	720	750	760	740
	Quintile 2	720	680	630	640	660	680	690	800	780	680
	Quintile 3	1,310	1,300	1,270	1,140	1,270	1,390	1,320	1,350	1,450	1,340
	Quintile 4	2,310	2,170	2,200	2,030	2,180	2,090	2,120	2,180	2,030	1,970
	Quintile 5	4,090	3,840	3,770	3,570	3,820	3,440	3,370	3,380	3,300	3,130

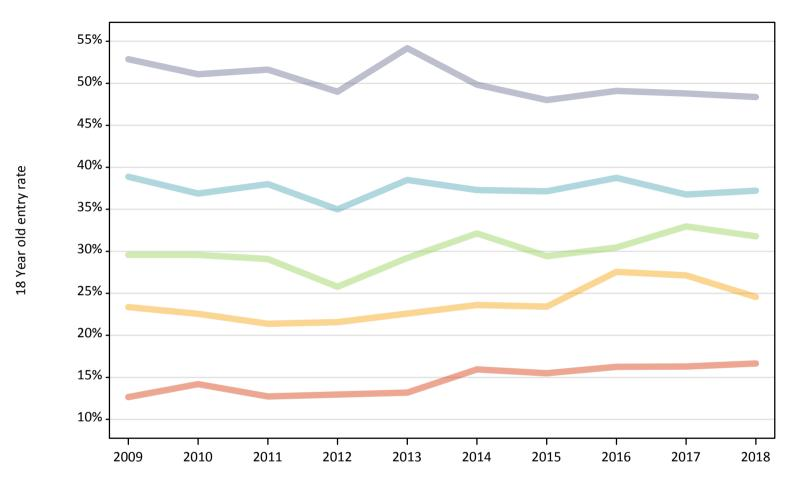
P.9 Placed 18 year old applicants from Northern Ireland by POLAR4 quintile: 8 days after A level results day

Placed 18 year old applicants: change relative to 2017 cycle totals

Applicant Status	POLAR4	2009	2010	2011	2012	2013	2014	2015	2016	2017	2018
Placed	Quintile 1	-19%	-11%	-22%	-20%	-21%	-4%	-4%	-1%	0%	-2%
	Quintile 2	-9%	-13%	-20%	-18%	-16%	-13%	-12%	2%	0%	-13%
	Quintile 3	-9%	-10%	-12%	-21%	-12%	-4%	-9%	-7%	0%	-8%
	Quintile 4	14%	6%	8%	0%	7%	3%	4%	7%	0%	-3%
	Quintile 5	24%	16%	14%	8%	16%	4%	2%	2%	0%	-5%

P.10 Placed 18 year old applicants from Northern Ireland by POLAR4 quintile: 8 days after A level results day Placed 18 year old applicants: entry rate

Quintile 1 Quintile 2 Quintile 3 Quintile 4 Quintile 5



P.11 Placed 18 year old applicants from Northern Ireland by POLAR4 quintile: 8 days after A level results day

Placed 18 year old applicants: entry rate

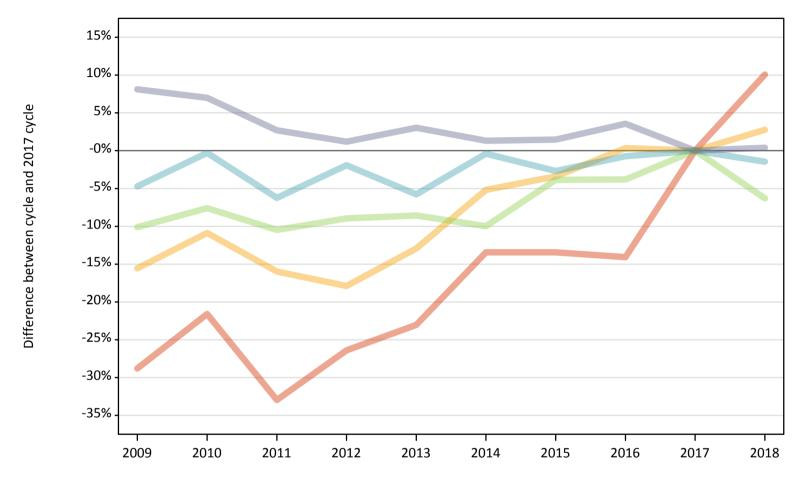
Applicant Status	POLAR4	2009	2010	2011	2012	2013	2014	2015	2016	2017	2018
Placed	Quintile 1	12.6%	14.2%	12.7%	12.9%	13.2%	15.9%	15.5%	16.2%	16.3%	16.7%
	Quintile 2	23.4%	22.6%	21.4%	21.6%	22.6%	23.6%	23.4%	27.5%	27.1%	24.6%
	Quintile 3	29.6%	29.6%	29.1%	25.8%	29.2%	32.1%	29.4%	30.5%	33.0%	31.8%
	Quintile 4	38.9%	36.9%	38.0%	35.0%	38.5%	37.3%	37.1%	38.7%	36.8%	37.2%
	Quintile 5	52.9%	51.1%	51.6%	49.0%	54.2%	49.8%	48.0%	49.1%	48.8%	48.4%

P.12 Placed 18 year old applicants from Northern Ireland by POLAR4 quintile: 8 days after A level results day

Applicant Status	POLAR4	2009	2010	2011	2012	2013	2014	2015	2016	2017	2018
Placed	Quintile 1	100	100	100	100	100	100	100	100	100	100
	Quintile 2	185	159	168	167	171	148	151	170	167	147
	Quintile 3	234	208	229	199	222	201	190	187	203	191
	Quintile 4	307	260	299	271	292	234	240	239	226	223
	Quintile 5	418	360	406	379	411	313	310	302	300	290

P.13 Placed 18 year old applicants from Scotland by POLAR4 quintile: 8 days after A level results day Placed 18 year old applicants: change relative to 2017 cycle totals

Quintile 1 Quintile 2 Quintile 3 Quintile 4 Quintile 5



P.14 Placed 18 year old applicants from Scotland by POLAR4 quintile: 8 days after A level results day

Applicant Status	POLAR4	2009	2010	2011	2012	2013	2014	2015	2016	2017	2018
Placed	Quintile 1	450	490	420	460	480	540	540	540	630	690
	Quintile 2	1,190	1,260	1,180	1,160	1,230	1,340	1,360	1,410	1,410	1,450
	Quintile 3	2,150	2,210	2,140	2,180	2,190	2,160	2,300	2,300	2,390	2,240
	Quintile 4	3,240	3,390	3,180	3,330	3,200	3,380	3,310	3,370	3,400	3,350
	Quintile 5	7,300	7,230	6,940	6,840	6,960	6,840	6,860	7,000	6,760	6,780

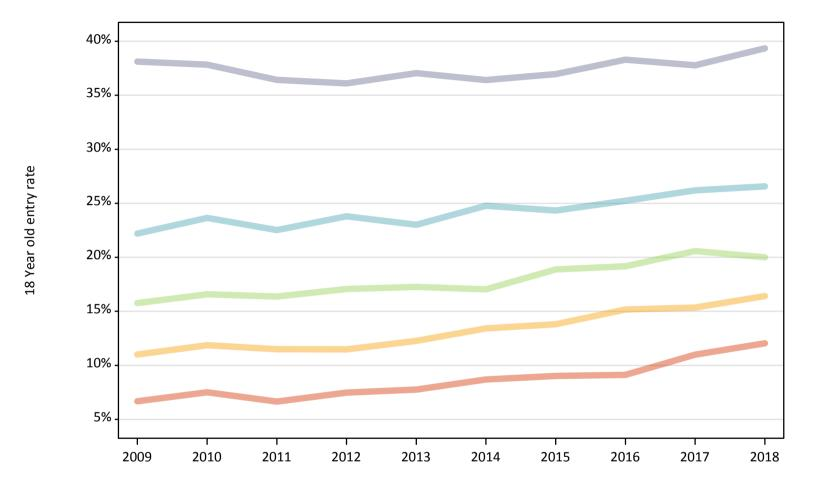
P.15 Placed 18 year old applicants from Scotland by POLAR4 quintile: 8 days after A level results day

Placed 18 year old applicants: change relative to 2017 cycle totals

Applicant Status	POLAR4	2009	2010	2011	2012	2013	2014	2015	2016	2017	2018
Placed	Quintile 1	-29%	-22%	-33%	-26%	-23%	-13%	-13%	-14%	0%	10%
	Quintile 2	-16%	-11%	-16%	-18%	-13%	-5%	-3%	0%	0%	3%
	Quintile 3	-10%	-8%	-10%	-9%	-9%	-10%	-4%	-4%	0%	-6%
	Quintile 4	-5%	-0%	-6%	-2%	-6%	-0%	-3%	-1%	0%	-1%
	Quintile 5	8%	7%	3%	1%	3%	1%	1%	4%	0%	0%

P.16 Placed 18 year old applicants from Scotland by POLAR4 quintile: 8 days after A level results day Placed 18 year old applicants: entry rate





P.17 Placed 18 year old applicants from Scotland by POLAR4 quintile: 8 days after A level results day

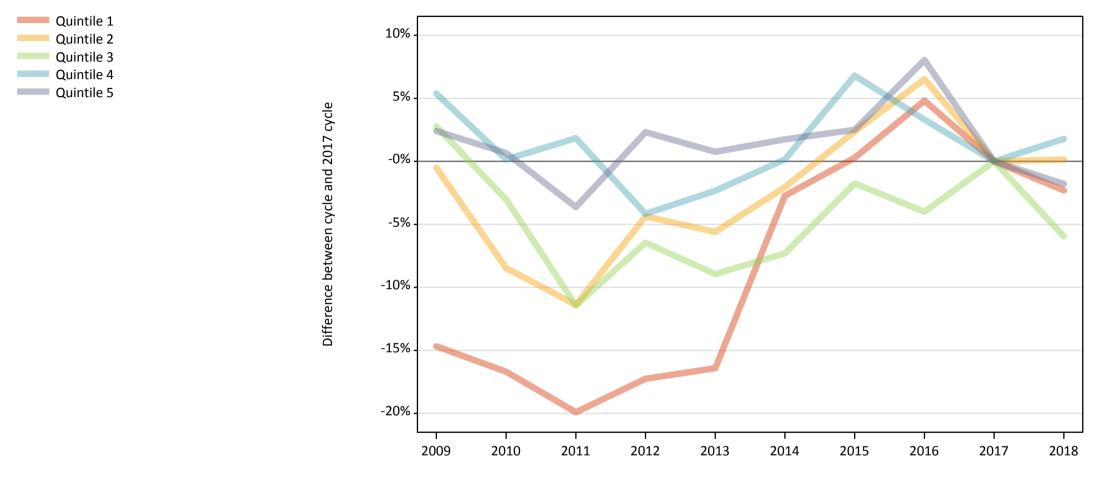
Placed 18 year old applicants: entry rate

Applicant Status	POLAR4	2009	2010	2011	2012	2013	2014	2015	2016	2017	2018
Placed	Quintile 1	6.7%	7.5%	6.6%	7.5%	7.8%	8.7%	9.0%	9.1%	11.0%	12.0%
	Quintile 2	11.0%	11.9%	11.5%	11.5%	12.3%	13.4%	13.8%	15.2%	15.3%	16.4%
	Quintile 3	15.8%	16.6%	16.4%	17.1%	17.3%	17.0%	18.9%	19.2%	20.6%	20.0%
	Quintile 4	22.2%	23.6%	22.5%	23.8%	23.0%	24.8%	24.3%	25.2%	26.2%	26.6%
	Quintile 5	38.1%	37.8%	36.4%	36.1%	37.0%	36.4%	37.0%	38.3%	37.8%	39.3%

P.18 Placed 18 year old applicants from Scotland by POLAR4 quintile: 8 days after A level results day

Applicant Status	POLAR4	2009	2010	2011	2012	2013	2014	2015	2016	2017	2018
Placed	Quintile 1	100	100	100	100	100	100	100	100	100	100
	Quintile 2	165	158	173	154	158	155	153	166	140	136
	Quintile 3	236	221	246	229	223	196	209	210	187	166
	Quintile 4	333	315	339	319	297	285	270	277	238	221
	Quintile 5	571	505	548	483	478	419	410	420	344	327

P.19 Placed 18 year old applicants from Wales by POLAR4 quintile: 8 days after A level results day Placed 18 year old applicants: change relative to 2017 cycle totals



P.20 Placed 18 year old applicants from Wales by POLAR4 quintile: 8 days after A level results day

Applicant Status	POLAR4	2009	2010	2011	2012	2013	2014	2015	2016	2017	2018
Placed	Quintile 1	1,220	1,190	1,150	1,180	1,200	1,390	1,440	1,500	1,430	1,400
	Quintile 2	2,180	2,010	1,950	2,100	2,070	2,150	2,250	2,340	2,200	2,200
	Quintile 3	2,520	2,380	2,170	2,290	2,230	2,270	2,410	2,350	2,450	2,300
	Quintile 4	2,080	1,970	2,010	1,890	1,920	1,970	2,100	2,040	1,970	2,010
	Quintile 5	2,170	2,130	2,040	2,170	2,130	2,150	2,170	2,290	2,120	2,080

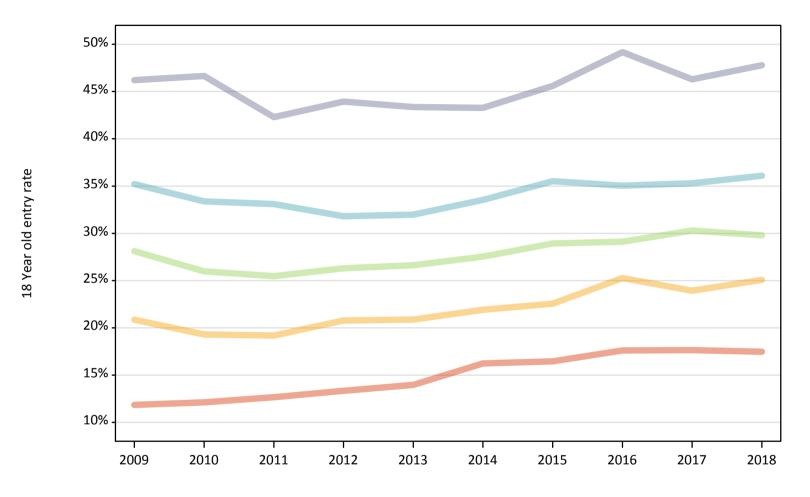
P.21 Placed 18 year old applicants from Wales by POLAR4 quintile: 8 days after A level results day

Placed 18 year old applicants: change relative to 2017 cycle totals

Applicant Status	POLAR4	2009	2010	2011	2012	2013	2014	2015	2016	2017	2018
Placed	Quintile 1	-15%	-17%	-20%	-17%	-16%	-3%	0%	5%	0%	-2%
	Quintile 2	-1%	-8%	-11%	-4%	-6%	-2%	2%	7%	0%	0%
	Quintile 3	3%	-3%	-11%	-6%	-9%	-7%	-2%	-4%	0%	-6%
	Quintile 4	5%	0%	2%	-4%	-2%	0%	7%	3%	0%	2%
	Quintile 5	2%	1%	-4%	2%	1%	2%	3%	8%	0%	-2%

P.22 Placed 18 year old applicants from Wales by POLAR4 quintile: 8 days after A level results day Placed 18 year old applicants: entry rate





P.23 Placed 18 year old applicants from Wales by POLAR4 quintile: 8 days after A level results day

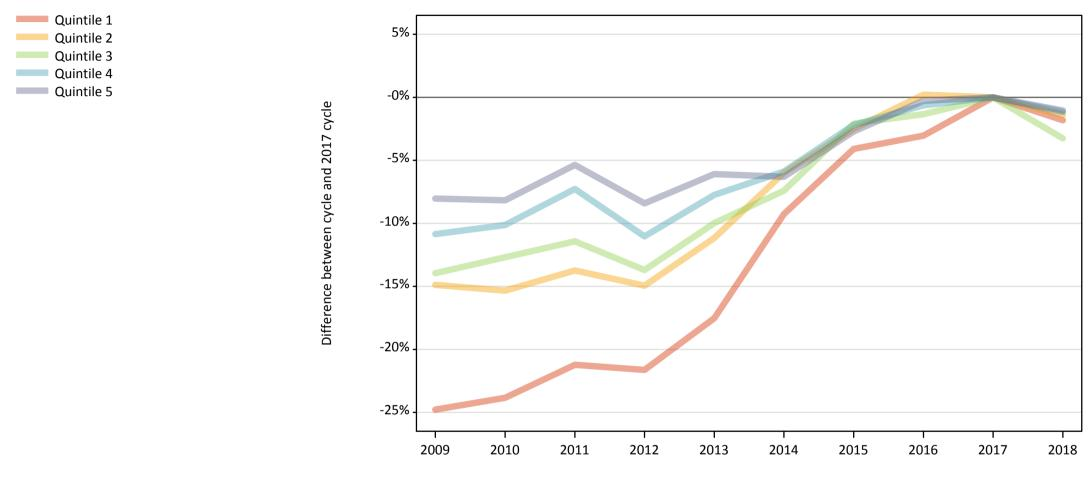
Placed 18 year old applicants: entry rate

Applicant Status	POLAR4	2009	2010	2011	2012	2013	2014	2015	2016	2017	2018
Placed	Quintile 1	11.8%	12.1%	12.7%	13.3%	14.0%	16.2%	16.5%	17.6%	17.6%	17.5%
	Quintile 2	20.9%	19.3%	19.2%	20.8%	20.9%	21.9%	22.6%	25.3%	23.9%	25.1%
	Quintile 3	28.1%	26.0%	25.5%	26.3%	26.6%	27.5%	28.9%	29.1%	30.3%	29.8%
	Quintile 4	35.2%	33.4%	33.1%	31.8%	32.0%	33.5%	35.5%	35.0%	35.3%	36.1%
	Quintile 5	46.2%	46.6%	42.3%	43.9%	43.4%	43.3%	45.6%	49.2%	46.3%	47.8%

P.24 Placed 18 year old applicants from Wales by POLAR4 quintile: 8 days after A level results day

Applicant Status	POLAR4	2009	2010	2011	2012	2013	2014	2015	2016	2017	2018
Placed	Quintile 1	100	100	100	100	100	100	100	100	100	100
	Quintile 2	176	159	152	156	150	135	137	143	136	144
	Quintile 3	237	214	201	197	191	170	176	165	172	170
	Quintile 4	297	275	262	238	229	207	216	199	200	207
	Quintile 5	390	385	334	329	311	267	277	279	262	273

P.25 Placed 18 year old applicants from the UK by POLAR4 quintile: 8 days after A level results day Placed 18 year old applicants: change relative to 2017 cycle totals



P.26 Placed 18 year old applicants from the UK by POLAR4 quintile: 8 days after A level results day

Applicant Status	POLAR4	2009	2010	2011	2012	2013	2014	2015	2016	2017	2018
Placed	Quintile 1	18,800	19,030	19,690	19,590	20,610	22,680	23,970	24,230	24,990	24,540
	Quintile 2	29,840	29,680	30,250	29,820	31,150	32,960	34,190	35,140	35,060	34,580
	Quintile 3	38,110	38,670	39,220	38,220	39,870	41,000	43,360	43,690	44,290	42,840
	Quintile 4	48,100	48,500	50,040	48,010	49,780	50,790	52,790	53,620	53,970	53,330
	Quintile 5	72,220	72,110	74,320	71,920	73,750	73,580	76,410	78,320	78,540	77,720

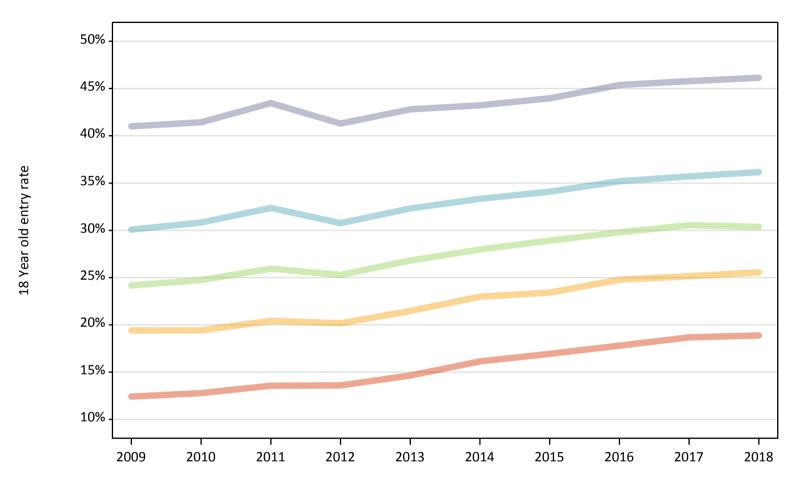
P.27 Placed 18 year old applicants from the UK by POLAR4 quintile: 8 days after A level results day

Placed 18 year old applicants: change relative to 2017 cycle totals

Applicant Status	POLAR4	2009	2010	2011	2012	2013	2014	2015	2016	2017	2018
Placed	Quintile 1	-25%	-24%	-21%	-22%	-18%	-9%	-4%	-3%	0%	-2%
	Quintile 2	-15%	-15%	-14%	-15%	-11%	-6%	-3%	0%	0%	-1%
	Quintile 3	-14%	-13%	-11%	-14%	-10%	-7%	-2%	-1%	0%	-3%
	Quintile 4	-11%	-10%	-7%	-11%	-8%	-6%	-2%	-1%	0%	-1%
	Quintile 5	-8%	-8%	-5%	-8%	-6%	-6%	-3%	-0%	0%	-1%

P.28 Placed 18 year old applicants from the UK by POLAR4 quintile: 8 days after A level results day Placed 18 year old applicants: entry rate





P.29 Placed 18 year old applicants from the UK by POLAR4 quintile: 8 days after A level results day

Placed 18 year old applicants: entry rate

Applicant Status	POLAR4	2009	2010	2011	2012	2013	2014	2015	2016	2017	2018
Placed	Quintile 1	12.4%	12.8%	13.6%	13.6%	14.6%	16.1%	16.9%	17.8%	18.7%	18.9%
	Quintile 2	19.4%	19.4%	20.4%	20.2%	21.5%	23.0%	23.4%	24.8%	25.1%	25.6%
	Quintile 3	24.2%	24.7%	25.9%	25.3%	26.8%	28.0%	28.9%	29.8%	30.6%	30.4%
	Quintile 4	30.1%	30.8%	32.4%	30.8%	32.3%	33.3%	34.1%	35.2%	35.7%	36.2%
	Quintile 5	41.0%	41.4%	43.5%	41.3%	42.8%	43.2%	44.0%	45.4%	45.8%	46.1%

P.30 Placed 18 year old applicants from the UK by POLAR4 quintile: 8 days after A level results day

Applicant Status	POLAR4	2009	2010	2011	2012	2013	2014	2015	2016	2017	2018
Placed	Quintile 1	100	100	100	100	100	100	100	100	100	100
	Quintile 2	156	152	151	148	147	142	138	139	135	135
	Quintile 3	195	194	191	186	183	173	171	167	164	161
	Quintile 4	242	241	239	226	221	207	201	198	191	192
	Quintile 5	331	324	320	304	292	268	260	255	245	244