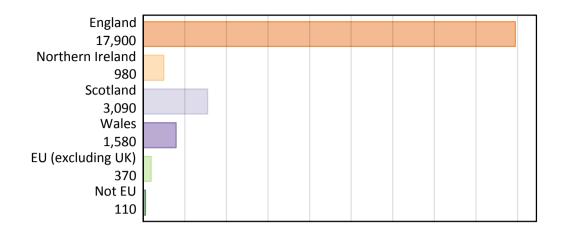


# B7 Nursing analysis at 00:05 on Friday 24 August 2018 (8 days after A level results day)

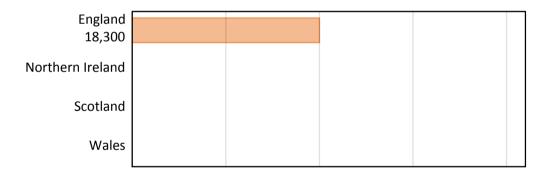
## BB.1 Placed applicants to nursing by country of provider and domicile, 2018 cycle

	Country of provider									
Domicile of applicant	England	Northern Ireland	Scotland	Wales	UK					
England	17,570				17,900					
Northern Ireland	170				980					
Scotland	20				3,090					
Wales	300				1,580					
EU (excluding UK)	150				370					
Not EU	90				110					
All	18,300				24,030					

Note that figures for providers in Northern Ireland, Scotland, and Wales are not reported here.



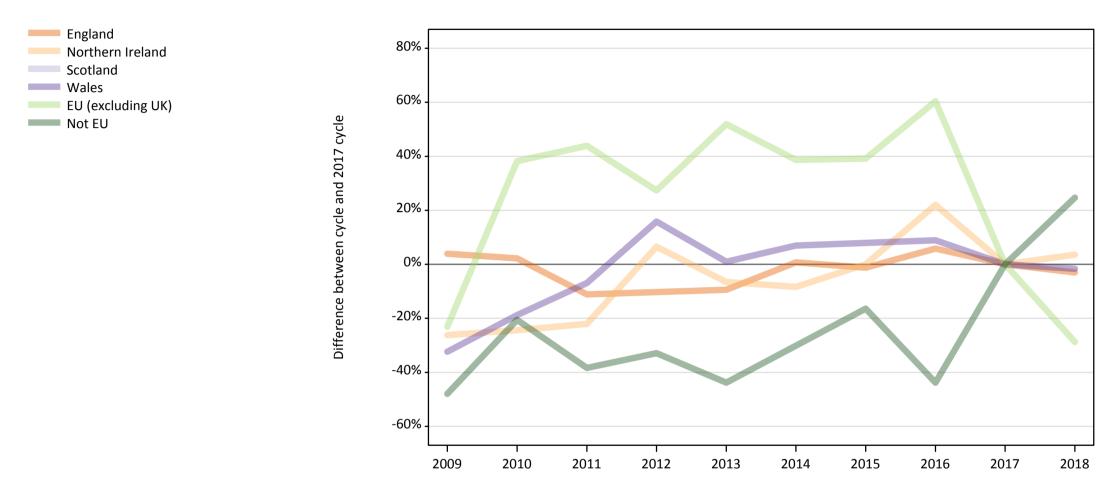
#### BB.3 Placed applicants to nursing by country of provider



Note that figures for providers in Northern Ireland, Scotland, and Wales are not reported here.

# BB.4 Placed applicants to nursing at 8 days after A level results day: providers in England

Selected applicant domiciles: difference between cycle and 2017 cycle (at 8 days after A level results day)



Note: The percentage change is not plotted in the above chart for groups with fewer than 30 placed applicants in any one cycle.

### BB.5 Placed applicants to nursing at 8 days after A level results day: providers in England

Placed applicants to nursing by domicile (at 8 days after A level results day)

Domicile of applicant	2009	2010	2011	2012	2013	2014	2015	2016	2017	2018
England	18,820	18,510	16,090	16,240	16,400	18,240	17,880	19,160	18,110	17,570
Northern Ireland	120	130	130	180	160	150	170	210	170	170
Scotland	40	30	30	40	20	40	30	30	20	20
Wales	210	250	280	350	310	320	330	330	300	300
EU (excluding UK)	160	290	310	270	320	290	300	340	210	150
Not EU	40	60	50	50	40	50	60	40	70	90

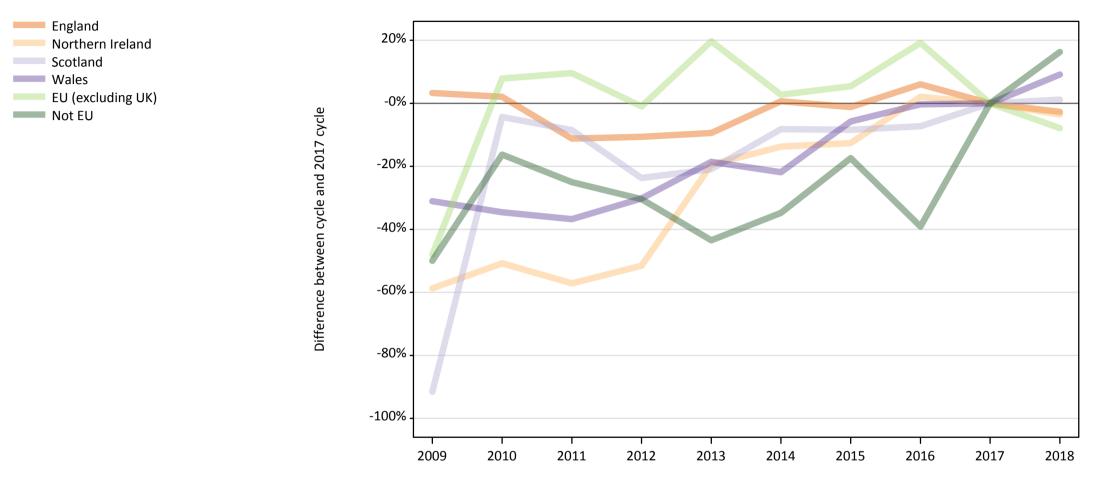
# BB.6 Placed applicants to nursing at 8 days after A level results day: providers in England

Selected applicant domiciles: difference between cycle and 2017 cycle (at 8 days after A level results day)

Domicile of applicant	2009	2010	2011	2012	2013	2014	2015	2016	2017	2018
England	4%	2%	-11%	-10%	-9%	1%	-1%	6%	0%	-3%
Northern Ireland	-26%	-24%	-22%	7%	-7%	-8%	0%	22%	0%	4%
Scotland	90%	62%	38%	90%	0%	81%	43%	43%	0%	-29%
Wales	-32%	-19%	-7%	16%	1%	7%	8%	9%	0%	-2%
EU (excluding UK)	-23%	38%	44%	27%	52%	39%	39%	60%	0%	-29%
Not EU	-48%	-21%	-38%	-33%	-44%	-30%	-16%	-44%	0%	25%

Note: The percentage change is not recorded in the above table for groups with fewer than 10 placed applicants in that cycle or in the 2017 cycle.

#### **BB.7 Placed applicants to nursing at 8 days after A level results day: providers in the UK** Selected applicant domiciles: difference between cycle and 2017 cycle (at 8 days after A level results day)



Note: The percentage change is not plotted in the above chart for groups with fewer than 30 placed applicants in any one cycle.

### BB.8 Placed applicants to nursing at 8 days after A level results day: providers in the UK

Placed applicants to nursing by domicile (at 8 days after A level results day)

Domicile of applicant	2009	2010	2011	2012	2013	2014	2015	2016	2017	2018
England	19,000	18,770	16,330	16,440	16,660	18,510	18,170	19,510	18,390	17,900
Northern Ireland	420	500	440	490	820	880	890	1,040	1,020	980
Scotland	260	2,920	2,800	2,330	2,420	2,800	2,800	2,830	3,050	3,090
Wales	1,000	950	910	1,010	1,180	1,130	1,360	1,440	1,440	1,580
EU (excluding UK)	210	440	450	400	490	420	430	480	410	370
Not EU	50	80	70	60	50	60	80	60	90	110

## BB.9 Placed applicants to nursing at 8 days after A level results day: providers in the UK

Selected applicant domiciles: difference between cycle and 2017 cycle (at 8 days after A level results day)

Domicile of applicant	2009	2010	2011	2012	2013	2014	2015	2016	2017	2018
England	3%	2%	-11%	-11%	-9%	1%	-1%	6%	0%	-3%
Northern Ireland	-59%	-51%	-57%	-52%	-20%	-14%	-13%	2%	0%	-4%
Scotland	-92%	-4%	-8%	-24%	-21%	-8%	-8%	-7%	0%	1%
Wales	-31%	-35%	-37%	-30%	-19%	-22%	-6%	-0%	0%	9%
EU (excluding UK)	-48%	8%	10%	-1%	20%	3%	5%	19%	0%	-8%
Not EU	-50%	-16%	-25%	-30%	-43%	-35%	-17%	-39%	0%	16%

Note: The percentage change is not recorded in the above table for groups with fewer than 10 placed applicants in that cycle or in the 2017 cycle.