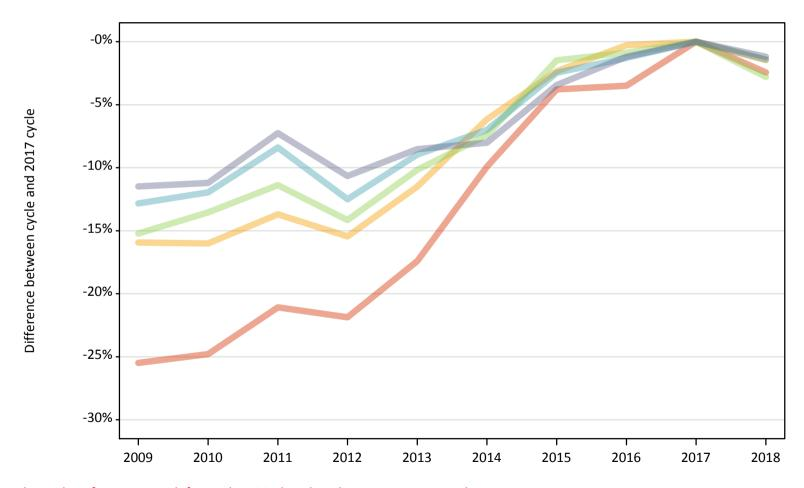




Analysis at 00:05 on Tuesday 28 August 2018 (12 days after A level results day)

P.1 Placed 18 year old applicants from England by POLAR4 quintile: 12 days after A level results day Placed 18 year old applicants: change relative to 2017 cycle totals






P.2 Placed 18 year old applicants from England by POLAR4 quintile: 12 days after A level results day

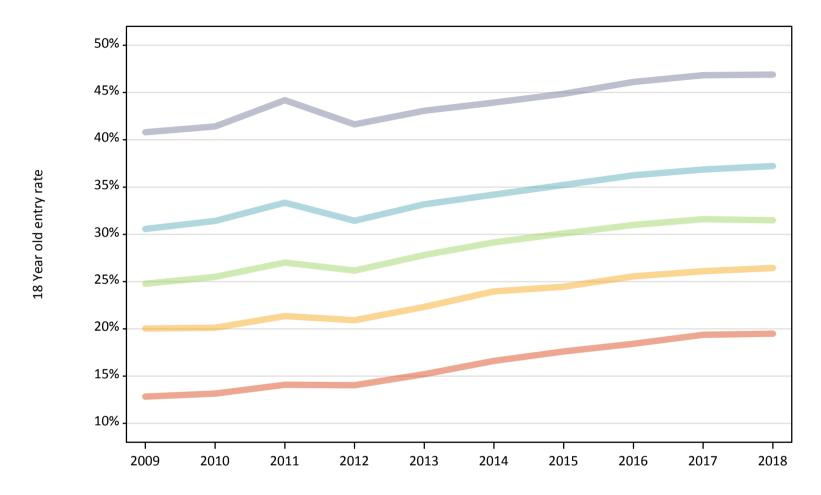
Applicant Status	POLAR4	2009	2010	2011	2012	2013	2014	2015	2016	2017	2018
Placed	Quintile 1	16,650	16,810	17,640	17,470	18,460	20,130	21,510	21,570	22,350	21,810
	Quintile 2	25,930	25,910	26,620	26,080	27,300	28,950	30,130	30,760	30,850	30,400
	Quintile 3	32,370	33,020	33,840	32,780	34,310	35,350	37,630	37,860	38,190	37,120
	Quintile 4	40,810	41,230	42,890	40,970	42,630	43,550	45,670	46,230	46,820	46,160
	Quintile 5	58,990	59,180	61,810	59,540	60,960	61,300	64,350	65,850	66,650	65,850

P.3 Placed 18 year old applicants from England by POLAR4 quintile: 12 days after A level results day

Placed 18 year old applicants: change relative to 2017 cycle totals

Applicant Status	POLAR4	2009	2010	2011	2012	2013	2014	2015	2016	2017	2018
Placed	Quintile 1	-25%	-25%	-21%	-22%	-17%	-10%	-4%	-3%	0%	-2%
	Quintile 2	-16%	-16%	-14%	-15%	-12%	-6%	-2%	-0%	0%	-1%
	Quintile 3	-15%	-14%	-11%	-14%	-10%	-7%	-1%	-1%	0%	-3%
	Quintile 4	-13%	-12%	-8%	-13%	-9%	-7%	-2%	-1%	0%	-1%
	Quintile 5	-11%	-11%	-7%	-11%	-9%	-8%	-3%	-1%	0%	-1%





P.5 Placed 18 year old applicants from England by POLAR4 quintile: 12 days after A level results day

Placed 18 year old applicants: entry rate

Applicant Status	POLAR4	2009	2010	2011	2012	2013	2014	2015	2016	2017	2018
Placed	Quintile 1	12.8%	13.1%	14.1%	14.0%	15.2%	16.6%	17.6%	18.4%	19.4%	19.5%
	Quintile 2	20.0%	20.1%	21.3%	20.9%	22.3%	24.0%	24.4%	25.6%	26.1%	26.4%
	Quintile 3	24.8%	25.5%	27.0%	26.2%	27.8%	29.1%	30.1%	31.0%	31.6%	31.5%
	Quintile 4	30.6%	31.4%	33.3%	31.4%	33.2%	34.2%	35.2%	36.2%	36.8%	37.2%
	Quintile 5	40.8%	41.4%	44.2%	41.6%	43.1%	43.9%	44.9%	46.1%	46.8%	46.9%

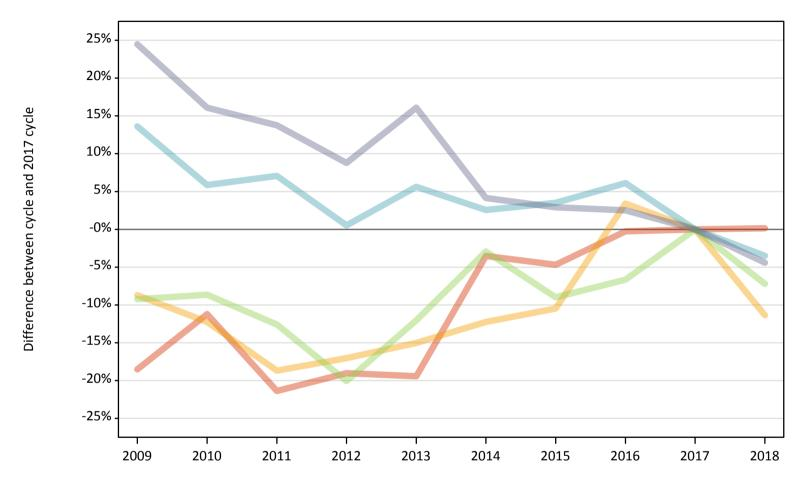
P.6 Placed 18 year old applicants from England by POLAR4 quintile: 12 days after A level results day

Applicant Status	POLAR4	2009	2010	2011	2012	2013	2014	2015	2016	2017	2018
Placed	Quintile 1	100	100	100	100	100	100	100	100	100	100
	Quintile 2	156	153	152	149	147	144	139	139	135	136
	Quintile 3	193	194	192	186	183	175	171	168	163	161
	Quintile 4	238	239	237	224	218	206	200	197	190	191
	Quintile 5	318	315	314	297	283	265	255	250	242	241

P.7 Placed 18 year old applicants from Northern Ireland by POLAR4 quintile: 12 days after A level results day

Placed 18 year old applicants: change relative to 2017 cycle totals





P.8 Placed 18 year old applicants from Northern Ireland by POLAR4 quintile: 12 days after A level results day

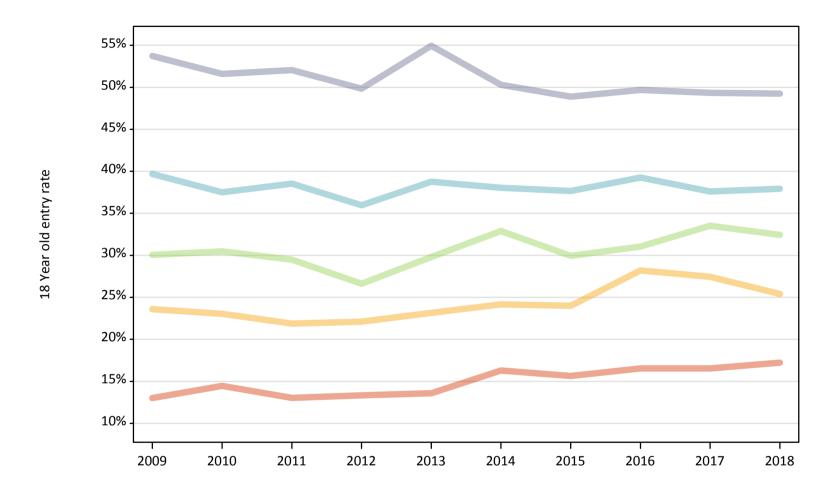
Applicant Status	POLAR4	2009	2010	2011	2012	2013	2014	2015	2016	2017	2018
Placed	Quintile 1	630	680	600	620	620	740	730	770	770	770
	Quintile 2	720	700	640	660	670	700	710	820	790	700
	Quintile 3	1,330	1,340	1,290	1,180	1,290	1,430	1,340	1,370	1,470	1,360
	Quintile 4	2,360	2,200	2,230	2,090	2,200	2,130	2,150	2,210	2,080	2,010
	Quintile 5	4,150	3,870	3,800	3,630	3,870	3,480	3,430	3,420	3,340	3,190

P.9 Placed 18 year old applicants from Northern Ireland by POLAR4 quintile: 12 days after A level results day

Placed 18 year old applicants: change relative to 2017 cycle totals

A	Applicant Status	POLAR4	2009	2010	2011	2012	2013	2014	2015	2016	2017	2018
F	Placed	Quintile 1	-19%	-11%	-21%	-19%	-19%	-4%	-5%	-0%	0%	0%
		Quintile 2	-9%	-12%	-19%	-17%	-15%	-12%	-10%	3%	0%	-11%
		Quintile 3	-9%	-9%	-13%	-20%	-12%	-3%	-9%	-7%	0%	-7%
		Quintile 4	14%	6%	7%	1%	6%	3%	4%	6%	0%	-4%
		Quintile 5	24%	16%	14%	9%	16%	4%	3%	3%	0%	-4%





P.11 Placed 18 year old applicants from Northern Ireland by POLAR4 quintile: 12 days after A level results day

Placed 18 year old applicants: entry rate

Applicant Status	POLAR4	2009	2010	2011	2012	2013	2014	2015	2016	2017	2018
Placed	Quintile 1	13.0%	14.5%	13.0%	13.3%	13.6%	16.3%	15.6%	16.5%	16.5%	17.2%
	Quintile 2	23.6%	23.0%	21.9%	22.1%	23.2%	24.2%	24.0%	28.2%	27.4%	25.4%
	Quintile 3	30.1%	30.5%	29.5%	26.6%	29.8%	32.9%	29.9%	31.0%	33.5%	32.4%
	Quintile 4	39.7%	37.5%	38.5%	36.0%	38.8%	38.0%	37.7%	39.3%	37.6%	37.9%
	Quintile 5	53.7%	51.6%	52.0%	49.8%	54.9%	50.3%	48.9%	49.7%	49.3%	49.3%

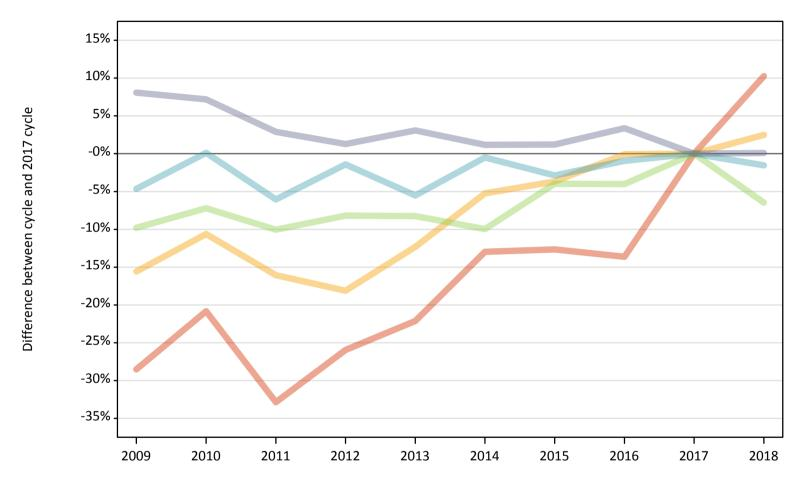
P.12 Placed 18 year old applicants from Northern Ireland by POLAR4 quintile: 12 days after A level results day

Applicant Status	POLAR4	2009	2010	2011	2012	2013	2014	2015	2016	2017	2018
Placed	Quintile 1	100	100	100	100	100	100	100	100	100	100
	Quintile 2	181	159	168	166	171	148	153	170	166	147
	Quintile 3	231	211	226	199	220	202	191	188	203	188
	Quintile 4	305	259	296	270	286	233	241	237	227	220
	Quintile 5	413	357	400	374	405	309	312	300	298	286

P.13 Placed 18 year old applicants from Scotland by POLAR4 quintile: 12 days after A level results day

Placed 18 year old applicants: change relative to 2017 cycle totals





P.14 Placed 18 year old applicants from Scotland by POLAR4 quintile: 12 days after A level results day

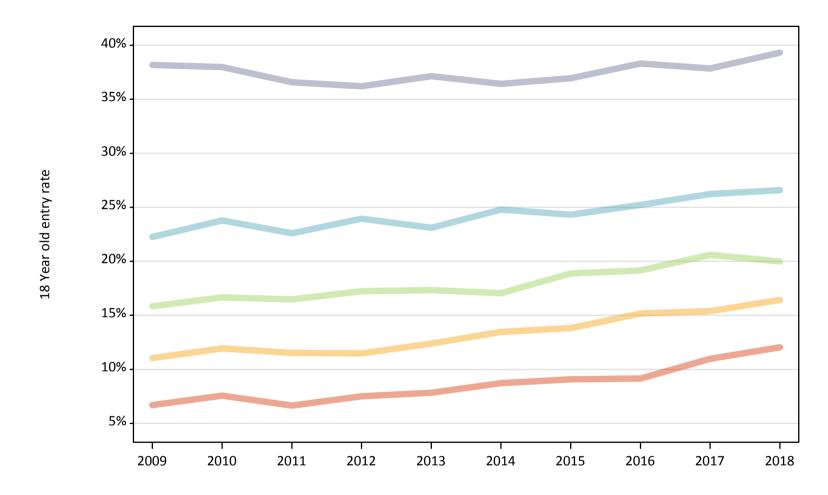
Applicant Status	POLAR4	2009	2010	2011	2012	2013	2014	2015	2016	2017	2018
Placed	Quintile 1	450	490	420	460	490	540	550	540	620	690
	Quintile 2	1,190	1,260	1,190	1,160	1,240	1,340	1,360	1,410	1,410	1,450
	Quintile 3	2,160	2,220	2,160	2,200	2,200	2,160	2,300	2,300	2,400	2,240
	Quintile 4	3,240	3,410	3,200	3,350	3,210	3,380	3,300	3,370	3,400	3,350
	Quintile 5	7,320	7,260	6,960	6,860	6,980	6,850	6,850	7,000	6,770	6,780

P.15 Placed 18 year old applicants from Scotland by POLAR4 quintile: 12 days after A level results day

Placed 18 year old applicants: change relative to 2017 cycle totals

Applicant Stat	us POLAR4	2009	2010	2011	2012	2013	2014	2015	2016	2017	2018
Placed	Quintile 1	-29%	-21%	-33%	-26%	-22%	-13%	-13%	-14%	0%	10%
	Quintile 2	-16%	-11%	-16%	-18%	-12%	-5%	-4%	-0%	0%	2%
	Quintile 3	-10%	-7%	-10%	-8%	-8%	-10%	-4%	-4%	0%	-6%
	Quintile 4	-5%	0%	-6%	-1%	-6%	-0%	-3%	-1%	0%	-2%
	Quintile 5	8%	7%	3%	1%	3%	1%	1%	3%	0%	0%





P.17 Placed 18 year old applicants from Scotland by POLAR4 quintile: 12 days after A level results day

Placed 18 year old applicants: entry rate

Applicant Status	POLAR4	2009	2010	2011	2012	2013	2014	2015	2016	2017	2018
Placed	Quintile 1	6.7%	7.6%	6.6%	7.5%	7.8%	8.7%	9.1%	9.1%	11.0%	12.0%
	Quintile 2	11.0%	11.9%	11.5%	11.5%	12.4%	13.5%	13.8%	15.2%	15.4%	16.4%
	Quintile 3	15.8%	16.7%	16.5%	17.2%	17.3%	17.1%	18.9%	19.2%	20.6%	20.0%
	Quintile 4	22.2%	23.8%	22.6%	24.0%	23.1%	24.8%	24.3%	25.2%	26.2%	26.6%
	Quintile 5	38.2%	38.0%	36.6%	36.2%	37.1%	36.4%	36.9%	38.3%	37.9%	39.3%

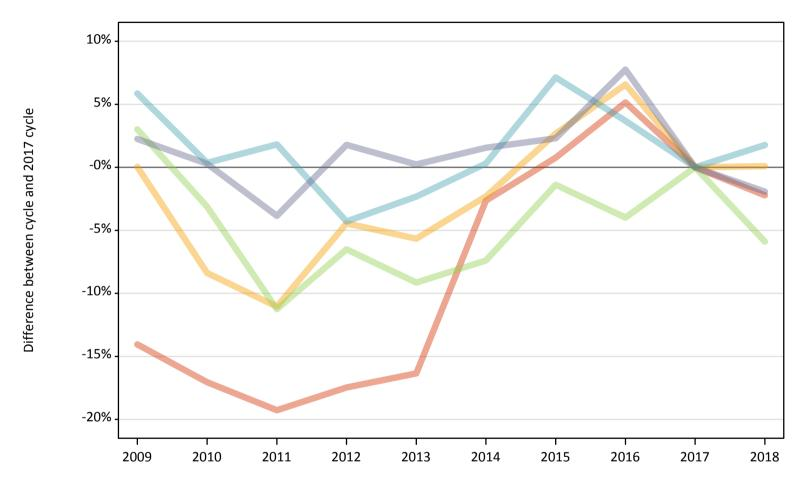
P.18 Placed 18 year old applicants from Scotland by POLAR4 quintile: 12 days after A level results day

Applicant Status	POLAR4	2009	2010	2011	2012	2013	2014	2015	2016	2017	2018
Placed	Quintile 1	100	100	100	100	100	100	100	100	100	100
	Quintile 2	165	158	173	153	158	154	152	166	140	136
	Quintile 3	237	221	248	230	221	196	208	209	188	166
	Quintile 4	333	315	340	319	295	284	268	276	239	221
	Quintile 5	571	502	550	483	474	418	407	419	345	326

P.19 Placed 18 year old applicants from Wales by POLAR4 quintile: 12 days after A level results day

Placed 18 year old applicants: change relative to 2017 cycle totals






P.20 Placed 18 year old applicants from Wales by POLAR4 quintile: 12 days after A level results day

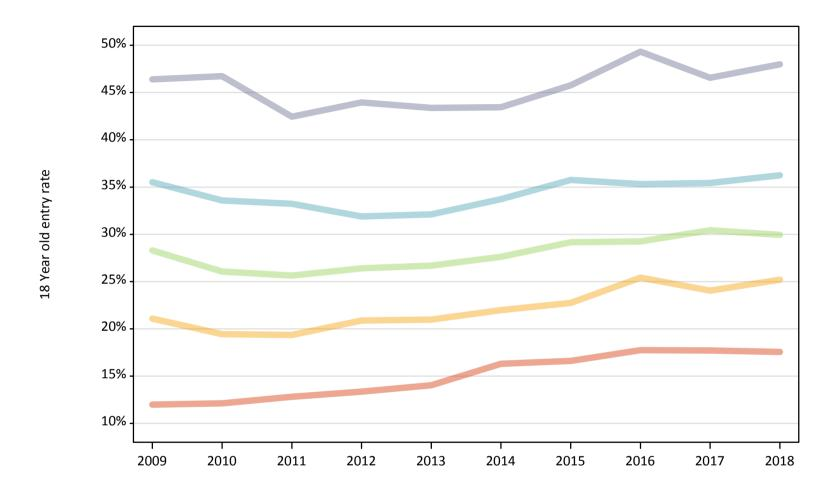
Applicant Status	POLAR4	2009	2010	2011	2012	2013	2014	2015	2016	2017	2018
Placed	Quintile 1	1,240	1,190	1,160	1,190	1,200	1,400	1,450	1,510	1,440	1,410
	Quintile 2	2,210	2,020	1,960	2,110	2,080	2,160	2,270	2,350	2,210	2,210
	Quintile 3	2,530	2,380	2,180	2,300	2,240	2,280	2,430	2,360	2,460	2,320
	Quintile 4	2,090	1,990	2,010	1,890	1,930	1,980	2,120	2,050	1,980	2,010
	Quintile 5	2,180	2,140	2,050	2,170	2,130	2,160	2,180	2,290	2,130	2,090

P.21 Placed 18 year old applicants from Wales by POLAR4 quintile: 12 days after A level results day

Placed 18 year old applicants: change relative to 2017 cycle totals

,	Applicant Status	POLAR4	2009	2010	2011	2012	2013	2014	2015	2016	2017	2018
I	Placed	Quintile 1	-14%	-17%	-19%	-17%	-16%	-3%	1%	5%	0%	-2%
		Quintile 2	0%	-8%	-11%	-4%	-6%	-2%	3%	7%	0%	0%
		Quintile 3	3%	-3%	-11%	-7%	-9%	-7%	-1%	-4%	0%	-6%
		Quintile 4	6%	0%	2%	-4%	-2%	0%	7%	4%	0%	2%
		Quintile 5	2%	0%	-4%	2%	0%	2%	2%	8%	0%	-2%





P.23 Placed 18 year old applicants from Wales by POLAR4 quintile: 12 days after A level results day

Placed 18 year old applicants: entry rate

Applicant Status	POLAR4	2009	2010	2011	2012	2013	2014	2015	2016	2017	2018
Placed	Quintile 1	12.0%	12.1%	12.8%	13.4%	14.0%	16.3%	16.6%	17.7%	17.7%	17.6%
	Quintile 2	21.1%	19.4%	19.4%	20.9%	21.0%	22.0%	22.7%	25.4%	24.1%	25.2%
	Quintile 3	28.3%	26.1%	25.6%	26.4%	26.7%	27.6%	29.2%	29.2%	30.4%	29.9%
	Quintile 4	35.5%	33.6%	33.2%	31.9%	32.1%	33.7%	35.8%	35.3%	35.4%	36.2%
	Quintile 5	46.4%	46.7%	42.4%	44.0%	43.4%	43.4%	45.8%	49.3%	46.6%	48.0%

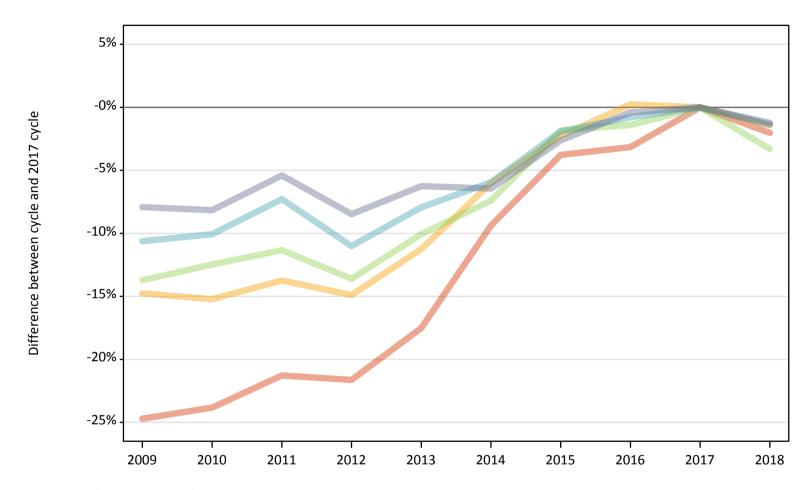
P.24 Placed 18 year old applicants from Wales by POLAR4 quintile: 12 days after A level results day

Applicant Status	POLAR4	2009	2010	2011	2012	2013	2014	2015	2016	2017	2018
Placed	Quintile 1	100	100	100	100	100	100	100	100	100	100
	Quintile 2	176	160	151	156	149	135	137	143	136	144
	Quintile 3	236	215	200	198	190	169	176	165	172	171
	Quintile 4	296	277	259	239	229	207	215	199	200	206
	Quintile 5	387	385	331	329	309	266	276	278	263	273

P.25 Placed 18 year old applicants from the UK by POLAR4 quintile: 12 days after A level results day

Placed 18 year old applicants: change relative to 2017 cycle totals






P.26 Placed 18 year old applicants from the UK by POLAR4 quintile: 12 days after A level results day

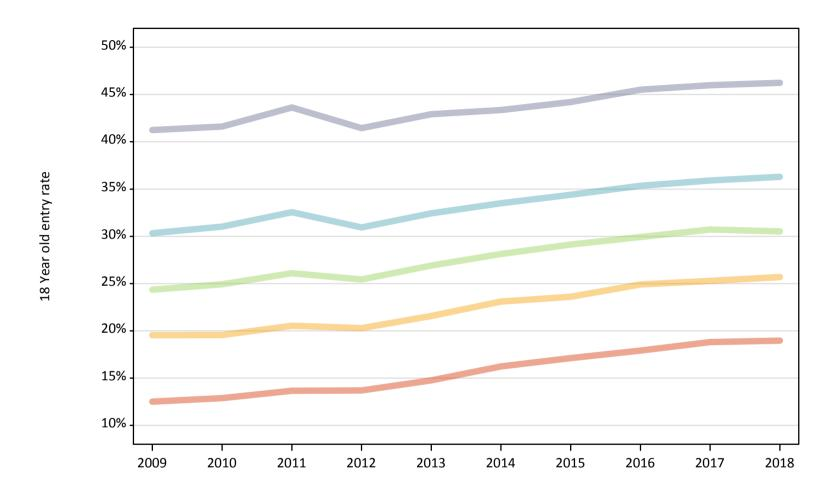
Applicant Status	POLAR4	2009	2010	2011	2012	2013	2014	2015	2016	2017	2018
Placed	Quintile 1	18,960	19,180	19,820	19,730	20,770	22,820	24,230	24,390	25,180	24,670
	Quintile 2	30,060	29,890	30,420	30,010	31,300	33,140	34,460	35,350	35,260	34,760
	Quintile 3	38,400	38,970	39,470	38,460	40,030	41,220	43,690	43,890	44,520	43,040
	Quintile 4	48,510	48,820	50,330	48,300	49,970	51,050	53,240	53,850	54,280	53,530
	Quintile 5	72,630	72,450	74,620	72,190	73,950	73,790	76,820	78,560	78,880	77,900

P.27 Placed 18 year old applicants from the UK by POLAR4 quintile: 12 days after A level results day

Placed 18 year old applicants: change relative to 2017 cycle totals

Applicant Status	POLAR4	2009	2010	2011	2012	2013	2014	2015	2016	2017	2018
Placed	Quintile 1	-25%	-24%	-21%	-22%	-18%	-9%	-4%	-3%	0%	-2%
	Quintile 2	-15%	-15%	-14%	-15%	-11%	-6%	-2%	0%	0%	-1%
	Quintile 3	-14%	-12%	-11%	-14%	-10%	-7%	-2%	-1%	0%	-3%
	Quintile 4	-11%	-10%	-7%	-11%	-8%	-6%	-2%	-1%	0%	-1%
	Quintile 5	-8%	-8%	-5%	-8%	-6%	-6%	-3%	-0%	0%	-1%





P.29 Placed 18 year old applicants from the UK by POLAR4 quintile: 12 days after A level results day

Placed 18 year old applicants: entry rate

Applicant Status	POLAR4	2009	2010	2011	2012	2013	2014	2015	2016	2017	2018
Placed	Quintile 1	12.5%	12.9%	13.7%	13.7%	14.8%	16.2%	17.1%	17.9%	18.8%	19.0%
	Quintile 2	19.5%	19.6%	20.5%	20.3%	21.6%	23.1%	23.6%	24.9%	25.3%	25.7%
	Quintile 3	24.3%	24.9%	26.1%	25.4%	26.9%	28.1%	29.1%	29.9%	30.7%	30.5%
	Quintile 4	30.3%	31.0%	32.6%	30.9%	32.4%	33.5%	34.4%	35.4%	35.9%	36.3%
	Quintile 5	41.2%	41.6%	43.6%	41.5%	42.9%	43.4%	44.2%	45.5%	46.0%	46.2%

P.30 Placed 18 year old applicants from the UK by POLAR4 quintile: 12 days after A level results day

Applicant Status	POLAR4	2009	2010	2011	2012	2013	2014	2015	2016	2017	2018
Placed	Quintile 1	100	100	100	100	100	100	100	100	100	100
	Quintile 2	156	152	150	148	146	142	138	139	134	135
	Quintile 3	195	194	191	186	182	173	170	167	163	161
	Quintile 4	242	241	238	226	220	206	201	197	191	191
	Quintile 5	330	323	320	303	291	267	258	254	244	244