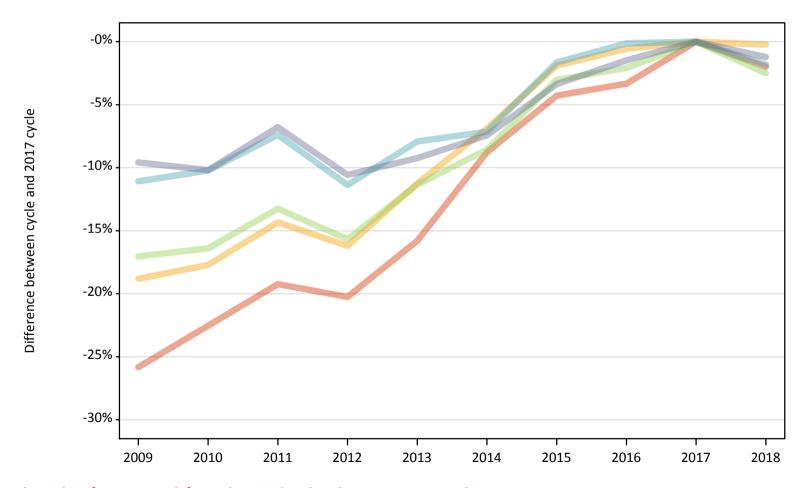
# **Daily Clearing Analysis: POLAR3**



# Analysis at 00:05 on Wednesday 29 August 2018 (13 days after A level results day)

P.1 Placed 18 year old applicants from England by POLAR3 quintile: 13 days after A level results day Placed 18 year old applicants: change relative to 2017 cycle totals





#### P.2 Placed 18 year old applicants from England by POLAR3 quintile: 13 days after A level results day

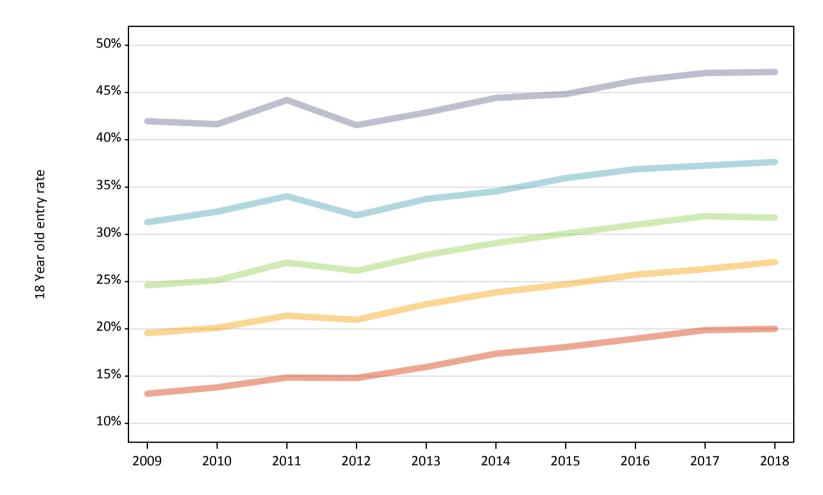
Applicant Status	POLAR3	2009	2010	2011	2012	2013	2014	2015	2016	2017	2018
Placed	Quintile 1	17,060	17,820	18,580	18,340	19,370	20,980	22,020	22,240	23,000	22,540
	Quintile 2	25,710	26,060	27,140	26,540	28,110	29,490	31,070	31,500	31,670	31,600
	Quintile 3	33,870	34,140	35,420	34,430	36,190	37,330	39,590	39,980	40,830	39,800
	Quintile 4	41,780	42,180	43,510	41,640	43,270	43,630	46,220	46,930	46,990	46,140
	Quintile 5	56,860	56,480	58,620	56,240	57,080	58,210	60,770	61,970	62,890	62,130

## P.3 Placed 18 year old applicants from England by POLAR3 quintile: 13 days after A level results day

Placed 18 year old applicants: change relative to 2017 cycle totals

Applicant Status	POLAR3	2009	2010	2011	2012	2013	2014	2015	2016	2017	2018
Placed	Quintile 1	-26%	-23%	-19%	-20%	-16%	-9%	-4%	-3%	0%	-2%
	Quintile 2	-19%	-18%	-14%	-16%	-11%	-7%	-2%	-1%	0%	-0%
	Quintile 3	-17%	-16%	-13%	-16%	-11%	-9%	-3%	-2%	0%	-3%
	Quintile 4	-11%	-10%	-7%	-11%	-8%	-7%	-2%	-0%	0%	-2%
	Quintile 5	-10%	-10%	-7%	-11%	-9%	-7%	-3%	-1%	0%	-1%





## P.5 Placed 18 year old applicants from England by POLAR3 quintile: 13 days after A level results day

Placed 18 year old applicants: entry rate

Applicant Status	POLAR3	2009	2010	2011	2012	2013	2014	2015	2016	2017	2018
Placed	Quintile 1	13.1%	13.8%	14.8%	14.8%	16.0%	17.4%	18.1%	19.0%	19.9%	20.0%
	Quintile 2	19.6%	20.1%	21.4%	21.0%	22.6%	23.9%	24.7%	25.7%	26.3%	27.1%
	Quintile 3	24.6%	25.1%	27.0%	26.1%	27.8%	29.1%	30.1%	31.0%	31.9%	31.7%
	Quintile 4	31.3%	32.4%	34.0%	32.0%	33.7%	34.5%	35.9%	36.9%	37.3%	37.7%
	Quintile 5	42.0%	41.6%	44.2%	41.5%	42.9%	44.4%	44.8%	46.3%	47.1%	47.2%

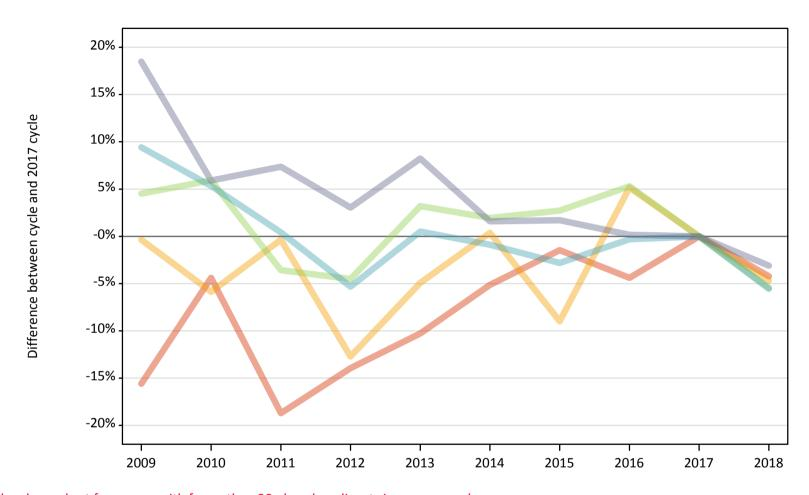
## P.6 Placed 18 year old applicants from England by POLAR3 quintile: 13 days after A level results day

Applicant Status	POLAR3	2009	2010	2011	2012	2013	2014	2015	2016	2017	2018
Placed	Quintile 1	100	100	100	100	100	100	100	100	100	100
	Quintile 2	149	146	144	142	142	137	137	136	132	135
	Quintile 3	187	182	182	177	174	167	167	164	161	159
	Quintile 4	238	235	229	216	211	199	199	195	188	188
	Quintile 5	320	301	298	281	269	256	248	244	237	236

#### P.7 Placed 18 year old applicants from Northern Ireland by POLAR3 quintile: 13 days after A level results day

Placed 18 year old applicants: change relative to 2017 cycle totals





#### P.8 Placed 18 year old applicants from Northern Ireland by POLAR3 quintile: 13 days after A level results day

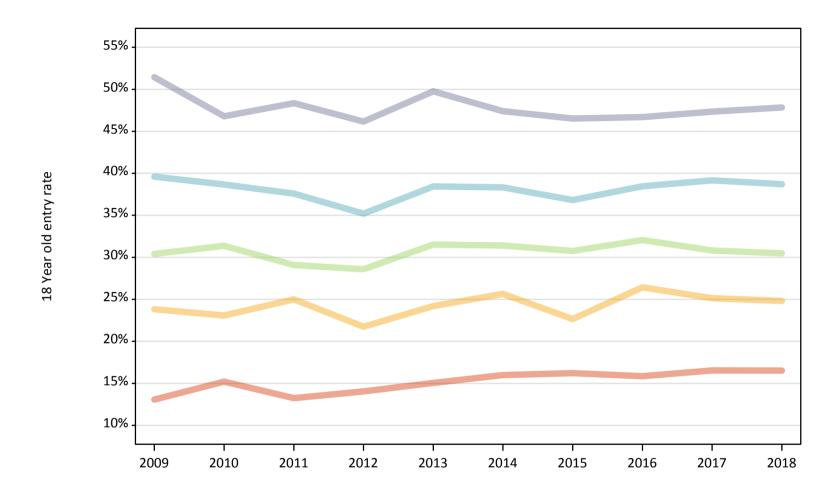
Applicant Status	POLAR3	2009	2010	2011	2012	2013	2014	2015	2016	2017	2018
Placed	Quintile 1	460	520	440	470	490	520	540	520	550	520
	Quintile 2	830	790	830	730	790	840	760	880	830	800
	Quintile 3	1,340	1,360	1,240	1,230	1,330	1,310	1,320	1,350	1,280	1,210
	Quintile 4	2,840	2,730	2,600	2,460	2,610	2,570	2,520	2,590	2,590	2,450
	Quintile 5	3,810	3,410	3,460	3,320	3,480	3,270	3,270	3,220	3,220	3,120

## P.9 Placed 18 year old applicants from Northern Ireland by POLAR3 quintile: 13 days after A level results day

Placed 18 year old applicants: change relative to 2017 cycle totals

Applicant Status	POLAR3	2009	2010	2011	2012	2013	2014	2015	2016	2017	2018
Placed	Quintile 1	-16%	-4%	-19%	-14%	-10%	-5%	-1%	-4%	0%	-4%
	Quintile 2	-0%	-6%	-0%	-13%	-5%	0%	-9%	5%	0%	-5%
	Quintile 3	5%	6%	-4%	-5%	3%	2%	3%	5%	0%	-5%
	Quintile 4	9%	5%	0%	-5%	1%	-1%	-3%	-0%	0%	-6%
	Quintile 5	18%	6%	7%	3%	8%	2%	2%	0%	0%	-3%





# P.11 Placed 18 year old applicants from Northern Ireland by POLAR3 quintile: 13 days after A level results day

Placed 18 year old applicants: entry rate

Applicant Status	POLAR3	2009	2010	2011	2012	2013	2014	2015	2016	2017	2018
Placed	Quintile 1	13.1%	15.2%	13.2%	14.0%	15.0%	16.0%	16.2%	15.8%	16.5%	16.5%
	Quintile 2	23.8%	23.1%	25.0%	21.7%	24.2%	25.7%	22.6%	26.4%	25.1%	24.8%
	Quintile 3	30.4%	31.4%	29.1%	28.6%	31.5%	31.4%	30.8%	32.1%	30.8%	30.5%
	Quintile 4	39.6%	38.7%	37.6%	35.2%	38.4%	38.3%	36.8%	38.4%	39.2%	38.7%
	Quintile 5	51.4%	46.8%	48.4%	46.2%	49.8%	47.4%	46.5%	46.7%	47.3%	47.8%

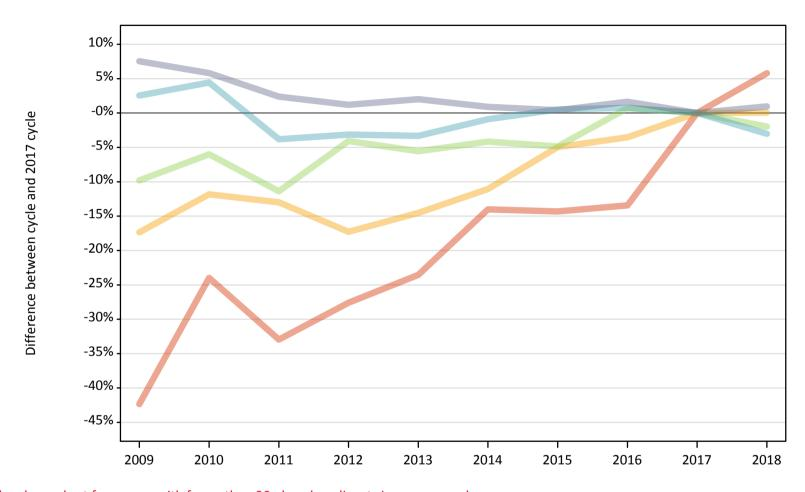
## P.12 Placed 18 year old applicants from Northern Ireland by POLAR3 quintile: 13 days after A level results day

Applicant Status	POLAR3	2009	2010	2011	2012	2013	2014	2015	2016	2017	2018
Placed	Quintile 1	100	100	100	100	100	100	100	100	100	100
	Quintile 2	182	152	189	155	161	160	140	167	152	150
	Quintile 3	233	206	220	204	210	196	190	202	186	185
	Quintile 4	303	254	284	251	256	240	227	243	237	234
	Quintile 5	393	308	365	329	331	296	287	295	286	290

#### P.13 Placed 18 year old applicants from Scotland by POLAR3 quintile: 13 days after A level results day

Placed 18 year old applicants: change relative to 2017 cycle totals





#### P.14 Placed 18 year old applicants from Scotland by POLAR3 quintile: 13 days after A level results day

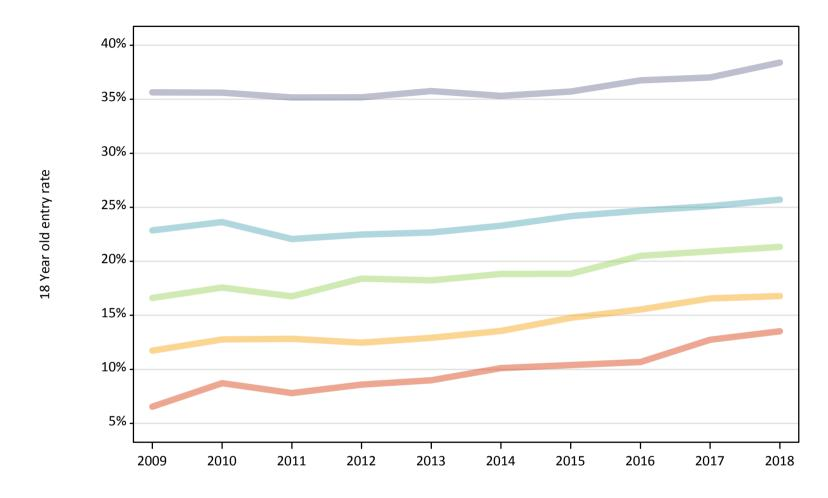
Applicant Status	POLAR3	2009	2010	2011	2012	2013	2014	2015	2016	2017	2018
Placed	Quintile 1	400	530	460	500	530	600	590	600	690	730
	Quintile 2	1,290	1,370	1,350	1,290	1,330	1,380	1,480	1,500	1,560	1,560
	Quintile 3	2,060	2,150	2,030	2,190	2,160	2,190	2,180	2,300	2,290	2,240
	Quintile 4	3,500	3,560	3,280	3,300	3,300	3,380	3,430	3,430	3,410	3,310
	Quintile 5	7,170	7,060	6,830	6,750	6,800	6,730	6,700	6,780	6,670	6,730

## P.15 Placed 18 year old applicants from Scotland by POLAR3 quintile: 13 days after A level results day

Placed 18 year old applicants: change relative to 2017 cycle totals

Applicant Status	POLAR3	2009	2010	2011	2012	2013	2014	2015	2016	2017	2018
Placed	Quintile 1	-42%	-24%	-33%	-28%	-24%	-14%	-14%	-13%	0%	6%
	Quintile 2	-17%	-12%	-13%	-17%	-15%	-11%	-5%	-4%	0%	0%
	Quintile 3	-10%	-6%	-11%	-4%	-6%	-4%	-5%	1%	0%	-2%
	Quintile 4	3%	4%	-4%	-3%	-3%	-1%	1%	1%	0%	-3%
	Quintile 5	8%	6%	2%	1%	2%	1%	0%	2%	0%	1%





#### P.17 Placed 18 year old applicants from Scotland by POLAR3 quintile: 13 days after A level results day

Placed 18 year old applicants: entry rate

Applicant Status	POLAR3	2009	2010	2011	2012	2013	2014	2015	2016	2017	2018
Placed	Quintile 1	6.5%	8.7%	7.8%	8.6%	9.0%	10.1%	10.4%	10.7%	12.7%	13.5%
	Quintile 2	11.7%	12.8%	12.8%	12.5%	12.9%	13.6%	14.8%	15.5%	16.6%	16.8%
	Quintile 3	16.6%	17.6%	16.8%	18.4%	18.2%	18.8%	18.9%	20.5%	20.9%	21.3%
	Quintile 4	22.9%	23.6%	22.1%	22.5%	22.7%	23.3%	24.2%	24.7%	25.1%	25.7%
	Quintile 5	35.6%	35.6%	35.2%	35.2%	35.8%	35.3%	35.7%	36.8%	37.0%	38.4%

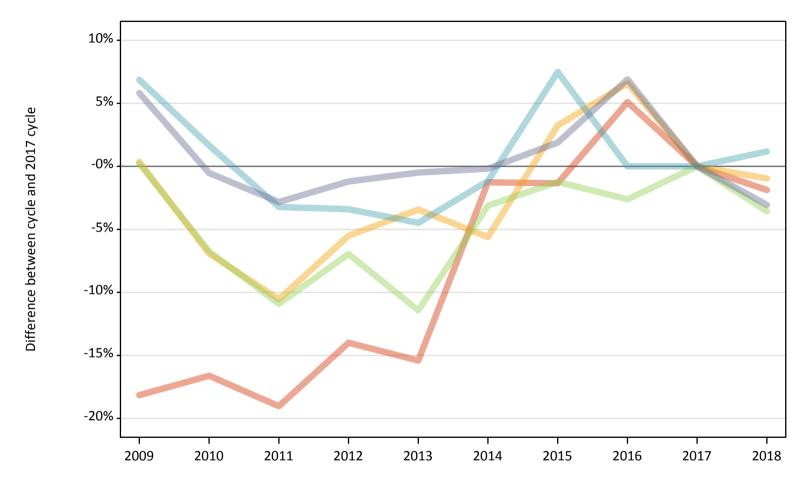
## P.18 Placed 18 year old applicants from Scotland by POLAR3 quintile: 13 days after A level results day

Applicant Status	POLAR3	2009	2010	2011	2012	2013	2014	2015	2016	2017	2018
Placed	Quintile 1	100	100	100	100	100	100	100	100	100	100
	Quintile 2	179	146	164	145	144	134	142	146	130	124
	Quintile 3	254	201	215	214	203	186	181	192	164	158
	Quintile 4	349	271	283	262	252	230	233	231	197	190
	Quintile 5	545	408	451	410	398	349	344	344	290	284

# P.19 Placed 18 year old applicants from Wales by POLAR3 quintile: 13 days after A level results day

Placed 18 year old applicants: change relative to 2017 cycle totals






#### P.20 Placed 18 year old applicants from Wales by POLAR3 quintile: 13 days after A level results day

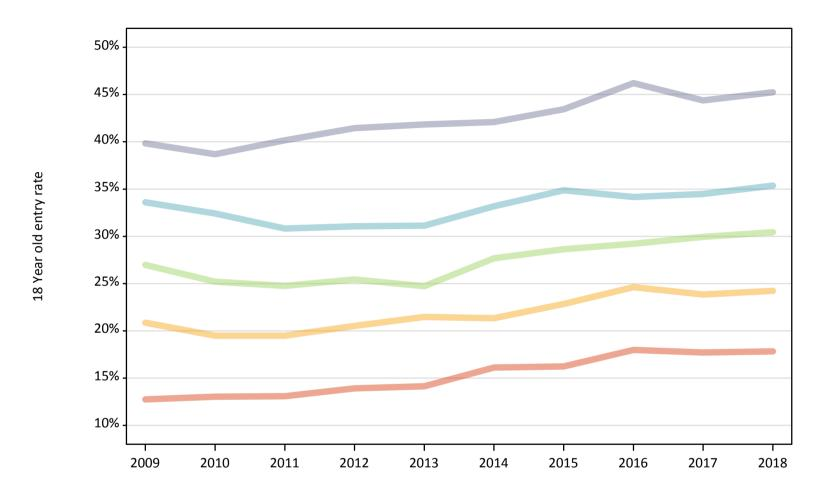
Applicant Status	POLAR3	2009	2010	2011	2012	2013	2014	2015	2016	2017	2018
Placed	Quintile 1	1,220	1,240	1,210	1,280	1,260	1,470	1,470	1,570	1,490	1,460
	Quintile 2	2,070	1,920	1,850	1,950	2,000	1,950	2,130	2,200	2,070	2,050
	Quintile 3	1,800	1,670	1,600	1,670	1,590	1,740	1,770	1,750	1,800	1,730
	Quintile 4	2,380	2,270	2,160	2,150	2,130	2,200	2,400	2,230	2,230	2,260
	Quintile 5	2,810	2,640	2,580	2,620	2,640	2,650	2,700	2,830	2,650	2,570

## P.21 Placed 18 year old applicants from Wales by POLAR3 quintile: 13 days after A level results day

Placed 18 year old applicants: change relative to 2017 cycle totals

Applicant Status	POLAR3	2009	2010	2011	2012	2013	2014	2015	2016	2017	2018
Placed	Quintile 1	-18%	-17%	-19%	-14%	-15%	-1%	-1%	5%	0%	-2%
	Quintile 2	0%	-7%	-11%	-6%	-3%	-6%	3%	7%	0%	-1%
	Quintile 3	0%	-7%	-11%	-7%	-11%	-3%	-1%	-3%	0%	-4%
	Quintile 4	7%	2%	-3%	-3%	-4%	-1%	7%	0%	0%	1%
	Quintile 5	6%	-1%	-3%	-1%	-0%	-0%	2%	7%	0%	-3%





## P.23 Placed 18 year old applicants from Wales by POLAR3 quintile: 13 days after A level results day

Placed 18 year old applicants: entry rate

Applicant Status	POLAR3	2009	2010	2011	2012	2013	2014	2015	2016	2017	2018
Placed	Quintile 1	12.7%	13.0%	13.1%	13.9%	14.1%	16.1%	16.2%	18.0%	17.7%	17.8%
	Quintile 2	20.9%	19.5%	19.5%	20.5%	21.5%	21.3%	22.9%	24.6%	23.8%	24.2%
	Quintile 3	27.0%	25.2%	24.8%	25.4%	24.7%	27.7%	28.6%	29.2%	29.9%	30.4%
	Quintile 4	33.6%	32.4%	30.8%	31.1%	31.1%	33.2%	34.9%	34.2%	34.5%	35.4%
	Quintile 5	39.8%	38.7%	40.2%	41.5%	41.8%	42.1%	43.4%	46.2%	44.4%	45.2%

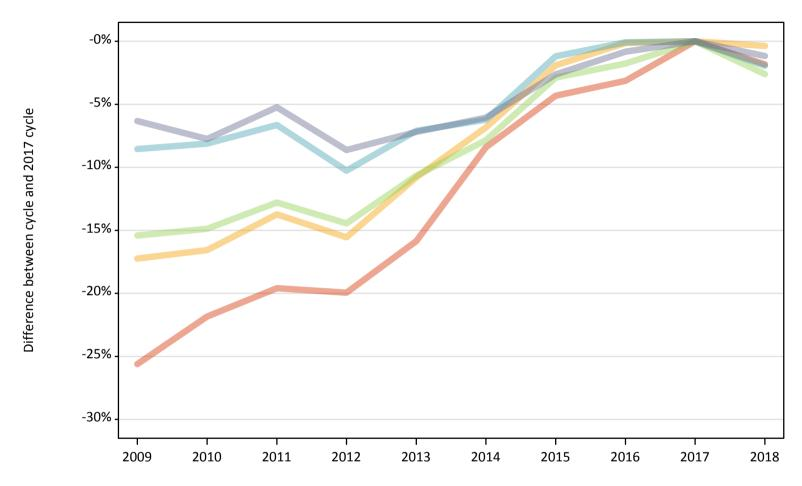
# P.24 Placed 18 year old applicants from Wales by POLAR3 quintile: 13 days after A level results day

Applicant Status	POLAR3	2009	2010	2011	2012	2013	2014	2015	2016	2017	2018
Placed	Quintile 1	100	100	100	100	100	100	100	100	100	100
	Quintile 2	164	149	149	148	152	132	141	137	135	136
	Quintile 3	212	193	189	183	175	172	176	162	169	171
	Quintile 4	264	249	236	223	220	206	215	190	195	198
	Quintile 5	313	297	307	298	296	261	268	257	251	254

# P.25 Placed 18 year old applicants from the UK by POLAR3 quintile: 13 days after A level results day

Placed 18 year old applicants: change relative to 2017 cycle totals





#### P.26 Placed 18 year old applicants from the UK by POLAR3 quintile: 13 days after A level results day

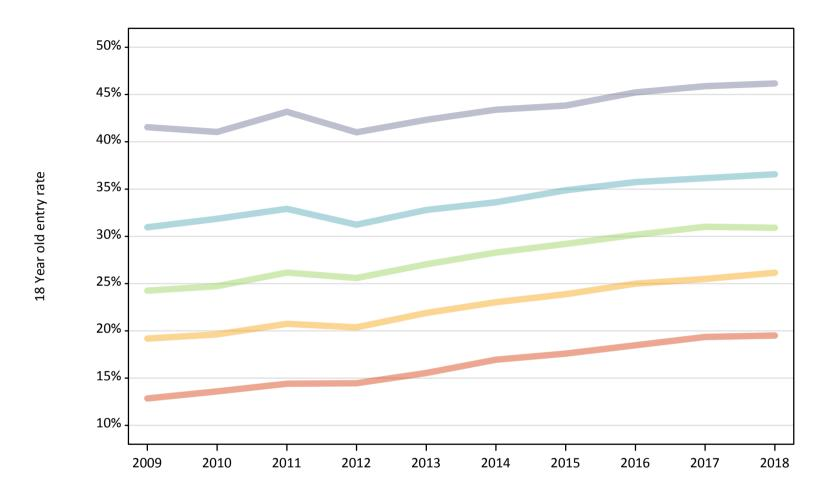
Applicant Status	POLAR3	2009	2010	2011	2012	2013	2014	2015	2016	2017	2018
Placed	Quintile 1	19,140	20,110	20,690	20,600	21,650	23,570	24,620	24,930	25,730	25,260
	Quintile 2	29,900	30,150	31,170	30,510	32,230	33,660	35,440	36,080	36,130	36,000
	Quintile 3	39,080	39,320	40,280	39,520	41,270	42,570	44,860	45,380	46,190	44,990
	Quintile 4	50,490	50,740	51,550	49,550	51,300	51,780	54,560	55,180	55,220	54,150
	Quintile 5	70,650	69,580	71,480	68,920	70,010	70,860	73,440	74,800	75,430	74,550

## P.27 Placed 18 year old applicants from the UK by POLAR3 quintile: 13 days after A level results day

Placed 18 year old applicants: change relative to 2017 cycle totals

Applicant Status	POLAR3	2009	2010	2011	2012	2013	2014	2015	2016	2017	2018
Placed	Quintile 1	-26%	-22%	-20%	-20%	-16%	-8%	-4%	-3%	0%	-2%
	Quintile 2	-17%	-17%	-14%	-16%	-11%	-7%	-2%	-0%	0%	-0%
	Quintile 3	-15%	-15%	-13%	-14%	-11%	-8%	-3%	-2%	0%	-3%
	Quintile 4	-9%	-8%	-7%	-10%	-7%	-6%	-1%	-0%	0%	-2%
	Quintile 5	-6%	-8%	-5%	-9%	-7%	-6%	-3%	-1%	0%	-1%





# P.29 Placed 18 year old applicants from the UK by POLAR3 quintile: 13 days after A level results day

Placed 18 year old applicants: entry rate

Applicant Status	POLAR3	2009	2010	2011	2012	2013	2014	2015	2016	2017	2018
Placed	Quintile 1	12.8%	13.6%	14.4%	14.5%	15.5%	16.9%	17.6%	18.5%	19.4%	19.5%
	Quintile 2	19.2%	19.6%	20.7%	20.4%	21.9%	23.0%	23.9%	25.0%	25.5%	26.1%
	Quintile 3	24.2%	24.7%	26.2%	25.6%	27.1%	28.3%	29.2%	30.2%	31.0%	30.9%
	Quintile 4	31.0%	31.9%	32.9%	31.2%	32.8%	33.6%	34.9%	35.7%	36.1%	36.6%
	Quintile 5	41.6%	41.0%	43.2%	41.0%	42.3%	43.4%	43.8%	45.2%	45.9%	46.2%

# P.30 Placed 18 year old applicants from the UK by POLAR3 quintile: 13 days after A level results day

Applicant Status	POLAR3	2009	2010	2011	2012	2013	2014	2015	2016	2017	2018
Placed	Quintile 1	100	100	100	100	100	100	100	100	100	100
	Quintile 2	149	144	144	141	141	136	136	135	132	134
	Quintile 3	189	182	182	177	174	167	166	163	160	159
	Quintile 4	241	234	229	216	211	198	198	194	187	188
	Quintile 5	324	302	300	284	272	256	249	245	237	237