# **Daily Clearing Analysis: SIMD16**

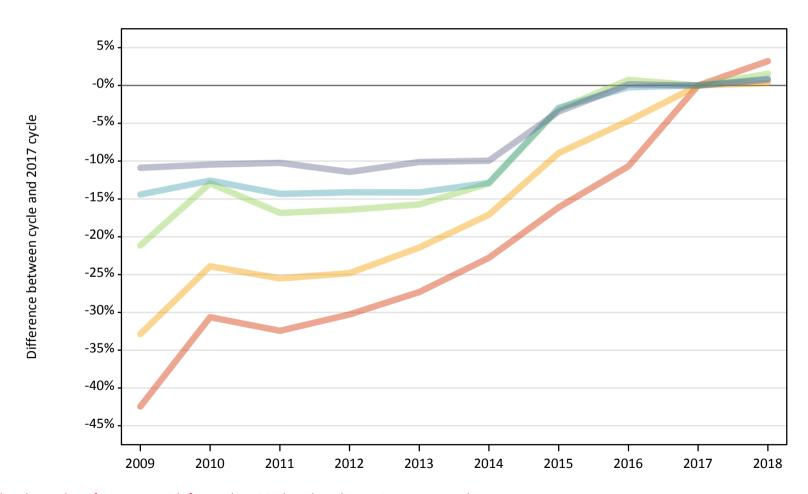


## Analysis at 00:05 on Thursday 30 August 2018 (14 days after A level results day)

J.1 Placed applicants from Scotland by SIMD16 quintile: 14 days after A level results day

Placed applicants: change relative to 2017 cycle totals





Note: The percentage change is not plotted in the above chart for groups with fewer than 30 placed applicants in any one cycle.

## J.2 Placed applicants from Scotland by SIMD16 quintile: 14 days after A level results day

Applicant Status	SIMD16	2009	2010	2011	2012	2013	2014	2015	2016	2017	2018
Placed	Quintile 1	2,860	3,450	3,360	3,470	3,620	3,840	4,170	4,440	4,970	5,130
	Quintile 2	3,630	4,110	4,020	4,060	4,250	4,480	4,920	5,150	5,400	5,420
	Quintile 3	4,900	5,410	5,170	5,190	5,240	5,410	6,020	6,260	6,210	6,310
	Quintile 4	6,580	6,720	6,580	6,600	6,600	6,700	7,460	7,670	7,690	7,760
	Quintile 5	8,740	8,790	8,810	8,690	8,820	8,830	9,470	9,830	9,810	9,880

## J.3 Placed applicants from Scotland by SIMD16 quintile: 14 days after A level results day

Placed applicants: change relative to 2017 cycle totals

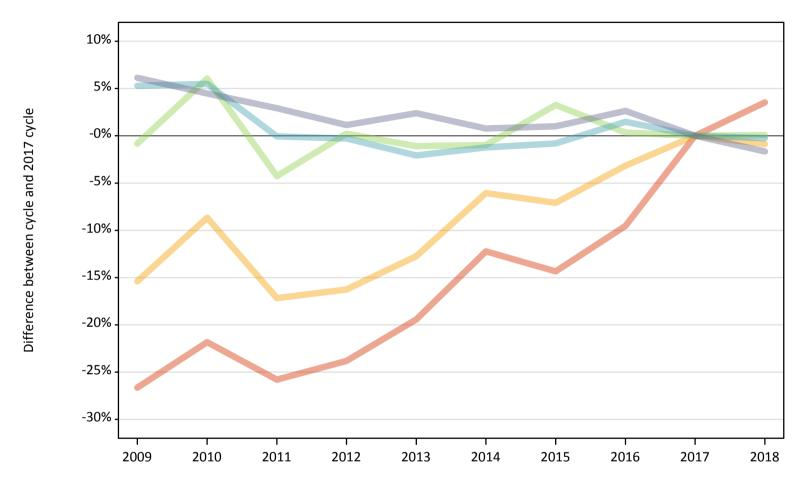
Applicant Status	SIMD16	2009	2010	2011	2012	2013	2014	2015	2016	2017	2018
Placed	Quintile 1	-42%	-31%	-32%	-30%	-27%	-23%	-16%	-11%	0%	3%
	Quintile 2	-33%	-24%	-26%	-25%	-21%	-17%	-9%	-5%	0%	0%
	Quintile 3	-21%	-13%	-17%	-16%	-16%	-13%	-3%	1%	0%	2%
	Quintile 4	-14%	-13%	-14%	-14%	-14%	-13%	-3%	-0%	0%	1%
	Quintile 5	-11%	-10%	-10%	-11%	-10%	-10%	-3%	0%	0%	1%

Note: The percentage change is not recorded in the above table for groups with fewer than 10 placed applicants in that cycle or in the 2017 cycle.

#### J.4 Placed 18 year old applicants from Scotland by SIMD16 quintile: 14 days after A level results day

Placed 18 year old applicants: change relative to 2017 cycle totals





Note: The percentage change is not plotted in the above chart for groups with fewer than 30 placed applicants in any one cycle.

#### J.5 Placed 18 year old applicants from Scotland by SIMD16 quintile: 14 days after A level results day

Applicant Status	SIMD16	2009	2010	2011	2012	2013	2014	2015	2016	2017	2018
Placed	Quintile 1	1,040	1,110	1,050	1,080	1,140	1,240	1,210	1,280	1,420	1,470
	Quintile 2	1,660	1,790	1,630	1,640	1,710	1,840	1,820	1,900	1,960	1,950
	Quintile 3	2,560	2,730	2,470	2,580	2,550	2,550	2,660	2,590	2,580	2,580
	Quintile 4	3,760	3,770	3,570	3,560	3,500	3,530	3,540	3,620	3,570	3,560
	Quintile 5	5,420	5,330	5,250	5,160	5,230	5,140	5,150	5,240	5,100	5,020


## J.6 Placed 18 year old applicants from Scotland by SIMD16 quintile: 14 days after A level results day

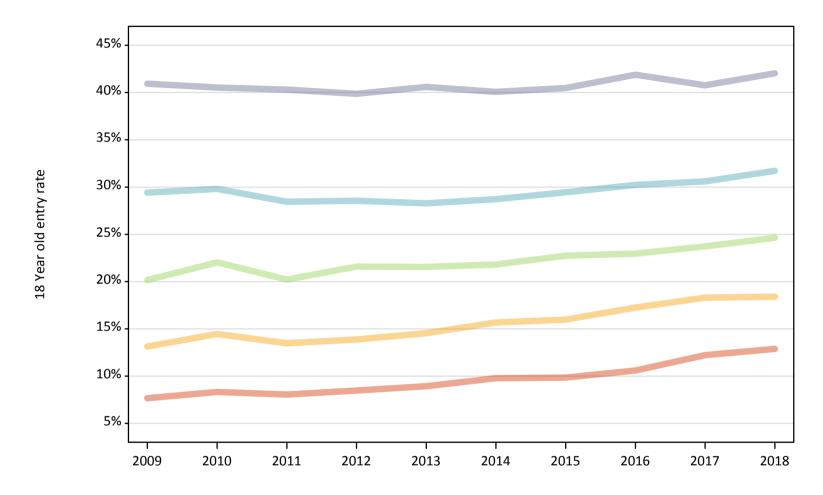
Placed 18 year old applicants: change relative to 2017 cycle totals

Applicant Status	SIMD16	2009	2010	2011	2012	2013	2014	2015	2016	2017	2018
Placed	Quintile 1	-27%	-22%	-26%	-24%	-19%	-12%	-14%	-10%	0%	4%
	Quintile 2	-15%	-9%	-17%	-16%	-13%	-6%	-7%	-3%	0%	-1%
	Quintile 3	-1%	6%	-4%	0%	-1%	-1%	3%	0%	0%	0%
	Quintile 4	5%	5%	-0%	-0%	-2%	-1%	-1%	1%	0%	-0%
	Quintile 5	6%	4%	3%	1%	2%	1%	1%	3%	0%	-2%

Note: The percentage change is not recorded in the above table for groups with fewer than 10 placed applicants in that cycle or in the 2017 cycle.

Placed 18 year old applicants: entry rate





## J.8 Placed 18 year old applicants from Scotland by SIMD16 quintile: 14 days after A level results day

Placed 18 year old applicants: entry rate

Applicant Status	SIMD16	2009	2010	2011	2012	2013	2014	2015	2016	2017	2018
Placed	Quintile 1	7.7%	8.3%	8.1%	8.5%	8.9%	9.8%	9.8%	10.6%	12.2%	12.9%
	Quintile 2	13.1%	14.5%	13.5%	13.9%	14.5%	15.7%	16.0%	17.3%	18.3%	18.4%
	Quintile 3	20.2%	22.0%	20.2%	21.6%	21.6%	21.8%	22.7%	23.0%	23.7%	24.6%
	Quintile 4	29.4%	29.8%	28.5%	28.6%	28.3%	28.7%	29.5%	30.2%	30.6%	31.7%
	Quintile 5	40.9%	40.5%	40.3%	39.9%	40.6%	40.1%	40.5%	41.9%	40.8%	42.0%

# J.9 Placed 18 year old applicants from Scotland by SIMD16 quintile: 14 days after A level results day

Placed 18 year old applicants: entry rate (indexed to 100 = Quintile 1)

Applicant Status	SIMD16	2009	2010	2011	2012	2013	2014	2015	2016	2017	2018
Placed	Quintile 1	100	100	100	100	100	100	100	100	100	100
	Quintile 2	172	174	167	164	163	160	162	163	150	143
	Quintile 3	263	265	251	255	241	223	231	217	194	191
	Quintile 4	384	358	353	337	316	294	299	285	251	246
	Quintile 5	534	487	501	471	454	410	411	395	334	326