



Venue address

WestPoint Exeter

Clyst St Mary

Exeter EX5 1DJ

Event date

Tuesday 19 March and Wednesday 20 March

Contents Fire regulations 13 A 3 Accidents and near misses...... 3 Footwear 13 Accommodation......3 Furniture hire 14 Alcohol and drugs policy 3 H 14 Animals...... 3 Hazardous exhibits......14 Height restrictions...... 14 B 4 I......14 Build-up and breakdown..... 4 Business centre 5 Internet 14 C 5 L...... 15 Car parking 5 Lost property......15 Catering...... 6 O 15 Children...... 6 Organisers 15 Cleaning...... 6 Cold weather..... 6 Passages and gangways 15 Contractors 7 D...... 7 Recycling 16 Deliveries...... 7 E...... 8 Electrical services and stand power...... 8 Scanner collection 16 Emergency procedures 8 Security...... 16 Exhibition stands and furniture 8 Smoking...... 17 Event staff 11 Storage 17 Exhibitors' property 12 Trolleys 17 Filming and photography......13



Accidents and near misses

If you are involved in, or witness an accident or near miss while on-site, please report it to the organiser's office immediately.

Accommodation

There are several hotels within ten – 15 minutes from the venue during off-peak times:

Holiday Inn Express HotelTel: 0871 902 1611Travelodge ExeterTel: 0871 984 6228Premier Inn ExeterTel: 0871 527 9468

This is a general list, provided for information only, and is not to be treated as a recommendation from UCAS. For more details on hotels in Exeter (including the large number of small hotels and B&Bs), please visit www.visitexeter.com.

Alcohol and drugs policy

The consumption of alcohol is not permitted during build-up and breakdown. The venue has a strict drugs and alcohol policy, which allows them to offer, test, or eject from site any contractor suspected of being under the influence of drugs or alcohol.

Due to the nature of the event, the sale of alcohol will not be permitted.

Animals

Assistance dogs are permitted entry to the show. However, if you plan to have any other animal(s) on your stand, you must apply for permission through the organisers, as there are licensing implications, and the city vet's approval will be required.

Arrival

To gain entry to the venue, you must register the details of who will be attending before the event through your ENet account – instructions on how to do this will be sent to the lead booker by email.



Build-up and breakdown

Build-up times are as follows:

Monday 18 March 16:00 – 18:00 Tuesday 19 March 08:00 – 09:15 Wednesday 20 March 08:00 – 09:15

When you arrive, please proceed to the loading bays to unload. All exhibitor vehicles should display the vehicle pass included in this pack to gain access.

There will be no vehicle access to the loading bay after 09:00 on event open days. The loading bay doors will close, without exception, at 09:00. All vehicles must be removed from the loading bay by 09:10.

Exhibitors should remain on their stands, and refrain from dismantling until the exhibition closes at 14:00 on 20 March 2019.

To help facilitate this, and ensure health and safety is maintained, the loading bay doors will not open, and vehicles will not be permitted to the entrance of the doors until the venue is clear of visitors – we expect this to be by 14:10. If exhibitors start to dismantle stands while the event is still open, there will be no other alternative but to close the exhibition, irrespective of how many visitors are still in the venue.

The same principles will apply for dismantling, as accessing.

Breakdown time: 14:00 –15:15 on Wednesday 20 March.

Schedule

Monday 18 March

08:00 – 16:00 Contractor access (PPE area – no exhibitor access).

16:00 – 18:00 Exhibitor access.

Tuesday 19 March

08:00 – 09:30 Exhibitor access.

09:30 – 15:00 Exhibition open – trolleys will not be allowed on the exhibition floor

once the exhibition has opened to the public.

15:00 – 16:00 Stand replenishment.

Wednesday 20 March

08:00 – 09:30 Exhibitor access.



09:30 – 14:00	Exhibition open – trolleys will not be allowed on the exhibition floor once the
6	exhibition has opened to the public.

14:00 Exhibition close.

14:00-15:15 Exhibitor breakdown – please ensure all materials are removed from the exhibition and loading bay areas by closing time. It is the responsibility of the

exhibition and loading bay areas by closing time. It is the responsibility of the exhibitor to liaise directly with the venue, and pay any fines concerned. If any materials are left in the exhibition venue after this time, UCAS Events is not

responsible for them.

15:15 Contractor breakdown (PPE area – no exhibitor access).

Loading bay

If you're employing a contractor to deliver goods, please make sure they have a copy of the vehicle pass for unloading. Once unloaded, all vehicles must be moved from the loading bay.

Loading doors will be closed outside of the build-up times, and no access will be given.

Loading bays are situated either side of the hall. Should the main bay become too busy, you'll be directed to the second bay. The main loading bay can be accessed by going down the drive, past the management offices on the left-hand side, and as you approach the venue, drive to the left-hand side. You will see the loading doors along the side of the hall.

Westpoint Exeter operates a strict drop-off and unloading system. As soon as you have unloaded, please move your car and leave it in the car park. Please display your vehicle pass, which is at the back of this manual.

Trolleys are not provided, and are not allowed on the hall floor once the exhibition has opened.

Business centre

Westpoint Exeter does not have a business centre.

C

Car parking

There is ample free exhibitor car parking to the rear of the venue. All cars must display a parking permit at all times – this is at the back of this manual.

Traffic staff will be on duty, and their directions should be followed at all times.

Disabled parking facilities are available at the venue. Traffic marshals will direct any exhibitors requiring disabled parking to the relevant area.



Westpoint Exeter operates a strict no parking policy around the perimeter of the hall. These areas are highlighted with yellow hatched lines. During the opening hours of the event, any vehicles parked on the hatched lines surrounding the hall, or those indicating the Health Club parking, will be issued with a penalty charge. UCAS has no control over this.

Catering

The exhibitor and teacher lounge, called the Lime Tree Café, can be found towards the rear of the exhibition hall, next to the seminar rooms, called the Lime Tree Café. The lounge will be open while the exhibition is open to the public, serving snacks, sandwiches, and a limited amount of hot food. The café accepts cash and card payments. There is also a cash machine in the front foyer.

The opening times are:

Monday 18 March 10:00 - 16:00Tuesday 19 March 08:00 - 15:00Wednesday 20 March 08:00 - 14:30

You can also order your lunch for the event – an order form is at the back of this manual. Please note, payment is due on ordering, and all orders (for both days) must be in by 10:00 on Tuesday 20 March. Card payment is available, but please bring cash in case of any unforeseen technical failure.

UCAS Media will provide exhibitors with four tea and coffee vouchers a day. Unfortunately, if you have a high number of staff on your stand, this may not be enough to provide everyone with a free drink during the event. Please come to the organiser's office to receive your tea and coffee vouchers.

Children

Children under the age of 16 are not allowed in the venue during build-up and breakdown, to comply with health and safety legislation.

Cleaning

Common areas and aisles will be vacuumed each day, and rubbish will be removed. However, exhibits will not be cleaned. Please leave bags of rubbish in the gangway after the show has closed each day.

Cold weather

Due to the time of year, the exhibition hall will be cold when the loading doors are open. Heating will be on during opening times, but please prepare for cold weather conditions by wearing layers and appropriate clothing, especially during build-up, and when the hall is closed to visitors.



Contractors

If you're employing a contractor to build or design the interior of your stand, please ensure they receive a copy of this manual.

For security reasons, all contractors must wear a wristband to gain entry to the venue – this will be provided on arrival. Please let us know your contractor's company name, so our security team is aware.

D

Deliveries

Please refer to the build-up and breakdown section.

Any deliveries to your stand on show open days must be completed, and your vehicle removed from the loading areas, no later than half an hour before the show opening time. The venue will not allow the show to open if vehicles are blocking fire exit routes, and trolleys are not permitted on the exhibition floor during open hours, in consideration of public safety.

If you are expecting goods to be delivered by courier, please ensure they are aware of the dates of the show and hall opening times. Deliveries made before 08:00 on Monday 18 March will not be accepted by the venue.

Neither UCAS, or the venue, will be held responsible for the transportation of deliveries to individual stands, nor are they permitted to sign for any exhibitor deliveries. All deliveries should be clearly marked with the information below.

The address for deliveries is:

UCAS Exeter higher education exhibition
Exhibitor company/institution name
Exhibitor contact name
Stand number
Westpoint Exeter
Clyst St Mary
Exeter
EX5 1DJ

Please make sure the staff working on your stand know:

- who your courier is
- your courier's contact details
- what the delivery consists of



Electrical services and stand power

Electrical sockets are **not** provided as standard, as part of the shell scheme exhibition stands. However, all shell scheme stands will be fitted as standard, with one fluorescent light.

Our stand contractor, Formula Exhibitions, has a comprehensive range of electrical services for hire and installation, and offers an extensive range of light fittings and flexible power supplies, including three phase. An <u>electrics order form</u> is available on the <u>UCAS Media exhibitions 2019 web page</u>. Please complete and return the form to Formula Exhibitions, whose contact details are on the form.

Orders for additional electrical services must be completed at least 16 working days before 19 March, to ensure the mains can be laid before stand building begins. Exhibitors bringing portable appliances should ensure the items have been recently Portable Appliance Tested (PAT) tested, and bear the PAT test pass certificate.

The stand mains supply will be switched on half an hour before the event. Power to your stand will be switched off 30 minutes after the show closes, and will not be switched back on under any circumstances, due to the hazards presented during the breakdown of stands.

Use of the venue's electrical sockets is not permitted, and cables must not cross gangways.

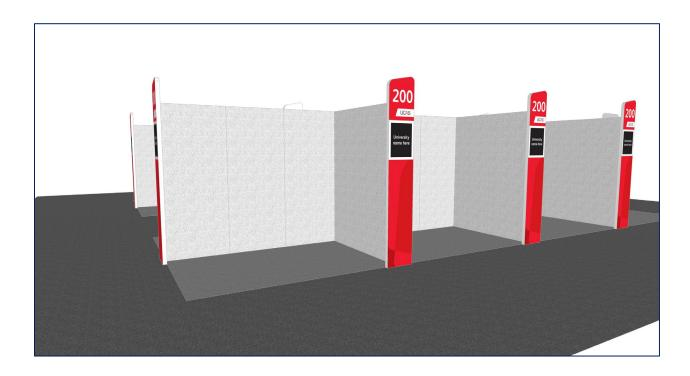
Emergency procedures

Please ensure you are familiar with the procedures to be followed in the event of an emergency at the venue. The emergency procedures document is attached to this manual, and will be included in your exhibitor information pack on your stand.

Exhibition stands and furniture

Below is how our shell scheme stands will look once built. The name board is located to the side of the stand, with an arrow pointing into it:





The shell scheme panels are finished in high quality, fire retardant, nylon loop material, and are manufactured to comply with Class 1 fire regulations. They allow for the easy fixing of display items using Velcro tapes and tabs. The walls are butt jointed panelling, 2.44m high and 50mm thick, and are pre-finished in nylon loop material. Please note that 25 – 50mm may be lost from the width of your exhibition stand if you are situated in a block or as part of a row. If you are having graphics printed to fit the shell scheme walls, we would recommend contacting the organiser to double-check the measurements.

The name of your organisation and stand number will be displayed on the name board of your stand, and is based on the details provided during your online booking. Please inform UCAS immediately if there are any amendments to be made, at events@ucas.ac.uk. Any name boards altered within ten working days prior to the exhibition will incur a charge.

What's included with your exhibition stand?

An LED strip light will be included on the stands. An order form for additional electrical requirements is included in UCAS Media's <u>exhibitors' information section</u>. This must be returned to Formula Exhibitions no later than 16 days prior to the event (including weekends). Any orders received after this date will incur a 20% surcharge.

Electrical sockets are **not** provided as standard as part of the shell scheme exhibition stands.

Space only stands

Important note: Contractors will not be allowed to commence their build-up until they have complied



with all the requirements of the Health & Safety at Work Regulations 1992.

Exhibitors building a space only stand are advised to make a site visit, if necessary. All structures, materials, special designs, unusual constructions, and signs, must conform to British Safety Standards and Codes of Practice, and comply with local council regulations or those of any other statutory authority (see fire regulations).

Complex structures

A complex structure is any form of construction of any height, which would normally be designed by an engineer and has, through a risk assessment, been found to provide a significant risk.

Examples of complex structure includes:

- structures over 4 metres in height
- multi-storey stands
- viewing and service platforms
- suspended items, e.g. signs and lighting rigs
- raised walkways
- ramps
- sound and lighting towers
- temporary tier seating
- platforms and stages over 0.6 metres high
- structures with a roof

The following details are required for complex structures:

- Detailed, scaled, structural drawings (including staircases, plan views, and elevations).
- Calculations, specifications, and method statements, each showing event name and structures name or number.
- For each complex structure, the organiser will be required to send two complete sets of the above in English items should not be sent piecemeal.
- A suitably qualified and experienced person, generally a chartered engineer, with adequate
 professional indemnity cover, to confirm the design is safe for its purpose and certify all complex
 structures.

Space only

Any space only stand exhibitor must provide the organiser of the event with:

- a copy of a scale drawing, including plans and elevations
- construction timetable
- method statement
- risk assessment
- full details of fabrics and materials being used
- third party insurance certificate, showing minimum cover of £5 million

The organiser reserves the right to submit any plans to a structural engineer, who will charge a fee which is not pre-determinable, and must be paid by the exhibitor or their contractor prior to commencement of work.



Space only sites are **not** permitted to attach any material to the shell scheme walls without prior permission. Space only sites booked between shell scheme sites must take into consideration the size of the allocated space – failure to take care over internal measurements could mean the stand will not fit in the allotted space. All partition surfaces built above the standard 2.44 metre shell scheme height must be decorated. If in doubt, please email events@ucas.ac.uk, for advice.

In addition, all stands must be finished, front and back.

Construction materials

- Artificial flowers and similar decoration are combustible, and give off toxic fumes. They must
 not be used for decorations. Silk-type flowers are acceptable, providing they have been
 fireproofed to BS 5438, and are marked as such. Cellulose plants are flammable and must not
 be used as stand dressing.
- Carpets, flooring, and other flexible floor covering and underlays, when tested appropriately in accordance with BS 4790, should either not ignite, or have the effects of ignition limited to a radius of 35mm on both upper and under surface. For the fixing of floor coverings, all contractors and suppliers will be required to use Stikatak Eurocel, code B7 38 x 50. Many of our contractors already use this, but it will now be mandatory for all contractors, to ensure they do not incur any unnecessary dilapidations charges. The tape is readily available from the manufacturer Stikatak. Other forms of fixing such as cable clips, nails, or bolts, are strictly prohibited.
- Drapes, curtains, hangings, and temporary decoration must be flame-retardant, and comply
 with BS EN 4790. They should hang 75mm clear of the ground, be parted in the centre, and not
 conceal any exit signs. Curtains, hanging decorations, and upholstery shall be secured a
 minimum of 75mm above the floor level by a 75mm deep skirting, fixed taut, and/or in tight
 pleats to a solid backing. The organiser must produce test certificates for any materials they
 intend to use. If UWE ECC is not satisfied that any material meets the standards required, they
 will be removed from the venue.
- Glazing must comply with the current UK Building Regulations and relevant British Standards, including BS 6206 and BS 6262. Any uninterrupted large areas of clear glazing, especially glazed doors, shall be clearly indicated, (for example, by warning stripes, dots, or logos) to ensure people do not injure themselves by inadvertently walking into the glass. Any overhead glazing must be of wired glass, or adequately protected from shattering.
- Paint spraying a notice of 28 days in writing of any proposed use of a paint sprayer must be provided, as the sprayer shall not be used without the consent of the venue. Paint spraying will be permitted, provided:
 - o only water-based paints are used
 - o protective measures are undertaken to ensure no paint is spilt on floors, or sprayed or splashed on the walls, or other parts of the building, structures, or equipment
 - o no nuisance is caused to other persons in the venue

Event staff

Event staff will be available throughout the event, and will be easily identifiable from their red event staff t-shirts. They will ensure empty boxes are cleared away, aisles are kept tidy, and students and



exhibitors are directed as necessary. Please do not hesitate to ask for their assistance. However, they will not undertake any excessive lifting.

Exhibitors' property

Exhibitors' stands, and exhibits on stands, are not accepted into the custody or control of the licensor, and exhibitors shall make their own insurance arrangements. While WestPoint Exeter/UCAS Events take every precaution to protect exhibitors' property during any event, they are not responsible for any loss or damage.

WestPoint Exeter/UCAS Events also accept no responsibility for anything left on the premises, and exhibitors must arrange for all material to be removed from the exhibition by 20:00 on Wednesday 20 March 2019.



Filming and photography

If you are planning on undertaking any filming or taking any photographs at the event, you must inform the organiser prior to the exhibition, at k.flower@ucas.ac.uk.

Fire regulations

All materials used in the construction of stands, features and displays, including signs and fascias, shall be:

- of a suitable nature and quality for the purposes and conditions of their intended use
- adequately prepared and fixed, to perform the functions for which they were designed
- non-combustible, inherently non-flammable, or durably flameproof in accordance with BS476-Part 7
- water-based, where applicable, e.g. adhesives and paint

British Standards are the minimum acceptable for construction materials. Suitable samples of materials may be submitted to the venue for approval. Materials may be tested on-site to ensure they comply.

Any decorative materials, drapes, curtains etc. must be flameproofed. Floor coverings must be secured in place, so not to cause a hazard.

It is understood that exhibitors will use paper-based products as part of their stand materials (which is a combustible material). A direct 'no smoking' control measure will be in place across all venues to reduce the associated risks of fire. If any display includes a flammable product or substance, this should be considered and controlled by a separate risk assessment, subject to the approval of the event organiser (e.g. cooking display).

First aid

There will be first aid cover throughout the open days of the exhibition. The venue has a medical room staffed by qualified first aiders. Should you require medical assistance, please contact the organisers, or visit the medical room.

Footwear

Suitable footwear must be worn on-site during build-up and breakdown. Open-toed sandals or shoes, flip-flops, and flimsy footwear are not permitted.



Furniture hire

Each stand will be supplied with the furniture hired when booking. If you wish to hire any additional furniture, or upgrade your furniture package, please do so by signing in to your ENet account and adding it on, at least two weeks prior to the exhibition date.

Н

Hazardous exhibits

No hazardous substance, object, or process is to be used, exhibited, or stored within the immediate confines of the exhibition complex. Examples of prohibited items are:

- real flame
- flammable materials, including petroleum spirits, paraffin, and diesel
- flammable gases, including liquid petroleum gas
- toxic substances
- boilers, stoves, and furnaces
- moving displays
- laser beams or pyrotechnics

Height restrictions

The height limit of displays is 4 metres. If you have purchased a shell scheme only, the stand panels are 1 metre wide and 2.44 metres high. Exhibitors wishing to build above 2.44 metres should contact the event organiser – k.flower@ucas.ac.uk.

1

Insurance

It is essential you take out adequate employee and public liability insurance against personal injury, damage, to or loss of exhibits, etc.

While the organisers take every precaution to protect exhibitors' property during an event, they are not responsible for any loss or damage. You should ensure you have adequate public and employers' liability cover, in line with the booking terms and conditions.

Internet

Free WiFi is available to all, with speeds of up to 0.5KMbps, provided you sign in with a valid email address, and subscribe to receive emails from Westpoint Exeter. Users requiring more than 0.5MB can purchase time online, for speeds of up to 2Mbps.



UCAS Media

We can offer a TV AV hire package. Please visit our website for the booking form or you can book this online when booking your stand. The items will be on your stand during build-up, and on-site technical support will be available. If you require further information, please call the events team on 01242 544 645.

L

Lost property

All property found should be handed into the organisers' office, where it will be handed over to the venue at the end of the event – this will then be retained for six months. If, after six months, no claim in respect of that property has been made by any person, the licensor shall consider that title to that property has been abandoned and shall receive the rights to offer that property for sale.

0

Organisers

The Organiser's office is located off the front foyer, on the right-hand side as you are leaving the hall through the front doors. The main organiser contact is Kristi Flower. During the exhibition, Kristi can be contacted on 07833 294 076. Prior to the exhibition, please contact Kristi on 01242 544817.

P

Passages and gangways

Any means of ingress and egress, passageway, or gangway must remain free from obstruction, and be kept free from obstruction for the duration of the exhibition.

- a) No part of any stand or exhibit is permitted to encroach on a passageway or gangway, and no door, window, or other similar facility may open outwards to project beyond the perimeter of the stand.
- b) The floor around your stand shall be kept level and even, and shall not be allowed to become slippery or a source of danger.
- c) Where an exhibition stand is not provided with a platform, the space shall be clearly defined, and the exhibits shall be arranged to maintain passageways and gangways of uniform width.



Recycling

Westpoint Exeter are heavily invested in being a zero to landfill venue, but to achieve this, they need your help. There will be recycling bins provided throughout the venue at Westpoint Exeter and outside. Please ensure you use these bins as they are intended.

We shall supply black bin liners to your stand for your plastic, paper, and card waste, which will be collected at the end of each day. Event ambassadors will be collecting empty cardboard boxes throughout the day.

Risk assessment

All exhibitors, by completing their booking to attend the event, have legally agreed to implement the control measures – as detailed in the generic risk assessment provided at the point of booking – for exhibitors attending an event of this nature. This highlights the significant risks that exist during such an event. A copy of the risk assessment can be found at the back of this exhibitor manual. You are strongly advised to read this document, and encourage all staff attending the event with you to do the same.

You may also have completed an additional risk assessment as part of your booking. Please ensure you bring a copy of this with you to the event, and also email a copy to the organisers at K.flower@ucas.ac.uk.

S

Scanner collection

If you have booked to hire a scanning device at the exhibition, you will be able to collect this between 08:30 – 09:15 on the 19 and 20 March at the front of the hall, to the side of the main entrance doors.

Security

Please take account of the following security advice from the venue:

- Make contact with the exhibition security company for advice on how to secure the items on your stand. There may be an overnight secure store for valuable items.
- Take home any valuable items each night if there are no secure storage facilities on site.
- Do not leave your stand unattended at any time during build-up, the open period, or the pullout of the show. Do not leave the hall until all visitors have gone each evening.
- Do not position desirable items at the front of your stand, where you may not be able to keep an eye on them.
- Ensure you have enough staff, so the stand is not vulnerable to thieves, and do not ask a neighbouring exhibitor to watch over your stand while you go for a break. They may become busy, and not be able to keep an eye on your stand.



- Arrive in time for the show. Ensure your stand is staffed at least 15 minutes before show open time each day – the hall is open from 08:00.
- Hire an alarm for your stand if you are exhibiting valuable or portable items. These should be available from the show security company.
- If you are a victim of theft, please report it immediately to the show security company.

Smoking

Throughout both the build-up and duration of the exhibition, there is a strict policy of no smoking or drinking inside the buildings of WestPoint Exeter.

Storage

There are no facilities for the advance storage of exhibition material at the venue. A temporary storage space (which is very limited in size) will be built for exhibitors at the back of the hall to use during the exhibition. The storage area is unlocked and accessible by all. Therefore, UCAS recommends exhibitors do not store any items of value within the storage area.

For health and safety reasons, neither the organisers nor event staff are permitted to deliver/replenish stock to your stand. Therefore, exhibitors are asked to ensure they make the necessary arrangements to have sufficient supply of handouts available at the start of each day.

Т

Trolleys

Trolleys are not provided at the venue, so please bring your own if you need one to deliver goods to your stand.

Trolleys are only permitted on the exhibition floor outside event opening hours, for the safety of visitors.







UCAS Events Exhibitor Code of Conduct

Introduction

UCAS organise a network of Events across the UK for prospective students to receive information, advice and guidance regarding their future education and career opportunities from a wider range of institutions and organisations. In order to ensure that students' needs are at the heart of the Events, and that all exhibitors are able to effectively engage with students, it is necessary to require all exhibitors to adhere to the following code of conduct. The code of conduct has been agreed jointly between UCAS and HELOA.

Staffing

- All members of staff who will be attending or working on the Events should see a copy of the Code of Conduct and be able to comply fully. They should display a high standard of professionalism in their work and offer information, advice and guidance effectively and with integrity.
- Exhibitors should provide appropriate personnel to staff the stand, adequately trained with sufficient knowledge to offer quality representation of their institution or organisation. Pre-event information should be passed on to those attending the Event.
- Please carefully consider the number of staff working at each Event. All staff should be able to
 comfortably work within the allocated space provision. UCAS recommends no more than two staff
 for a 2m x 1m stand, three people for a 3m x 2m stand and six people for 6m x 2m stand. Any
 additional staff may be asked to leave if the health, safety or comfort of visitors or other exhibitors is
 compromised.
- Seminars are delivered on an impartial basis. To uphold the Events' impartiality, those asked to
 deliver a seminar at the Event ensure their presentation delivers general advice and guidance, and
 not be perceived to deliver an unfair bias towards a particular HE provider, organisation or company.
 Any presenter who does not support impartiality will prohibited from delivering seminars at future
 Events.
- Exhibitors should inform UCAS and the Local Event Organiser if they are unable to attend an Event.
 Many Events are at capacity with a waiting list of exhibitors. Non-attendance at Events, without prior notice, may jeopardise participation at future Events.

Marketing materials

- All promotional material should be relevant and provide a balanced view of the organisation it represents.
- Unless a specific stand size has been booked the standard provision of space is:
 - Shell scheme: 3m x 2m. Furniture will not automatically be provided you can select during the booking whether you would like the standard furniture.
 - Campus Events: 2m x 1m. One table and two chairs will be provided to fit within this space allocation.

Display stands and all materials must be of the appropriate dimensions to fit within this space allocation without obstructing the aisles or neighbouring stands. Storage space at Campus Events is minimal therefore all banner stands/prospectus storage must be kept within the stand area and



must not obstruct neighbouring stands/ aisle space or cause trip hazards. If the stand size exceeds the provided space allocation exhibitors will be asked to dismantle/adjust their display materials to fit within the allocated space.

During Events

- Exhibitors should arrive and set up in sufficient time before the opening of the Event and not to
 depart until the Event has officially closed. Exhibitors are required to remain at the Event for the
 duration of the opening times so to ensure that all visitors have fair access to information and advice.
- Stands must not be dismantled whilst visitors remain in the hall for health and safety reasons.
- Exhibitors must remain on their stand throughout the Event and do not carry out any promotional
 based activity in the gangways or between stands. This is for the purpose of both health and safety
 and to ensure students are able to access a range of information, advice and guidance.
- Exhibitors should wait for students to approach, rather than 'touting'.
- Information, advice and guidance must not be to the detriment of other Exhibitors.
- Trolleys/cases cannot be brought onto the Event floor during Event opening hours.

Upholding the Code of Conduct

UCAS and HELOA recognise that exhibitors work hard to ensure that they are able to comply with the code of conduct and in the unlikely Event that issues arise, any concerns will be addressed quickly.

Any exhibitor, local Event organiser or visitor with concerns should initially raise these with the UCAS Representative present at the Event. The UCAS Representative will liaise with the relevant exhibitor(s) in order to seek a resolution. All issues raised will be logged and reviewed regularly by UCAS and HELOA. If issues arise repeatedly, the individual with overall responsibility for UCAS Events at the institution/organisation will be notified and appropriate resolution sought. Attendance at future Event will be jeopardised if the code of conduct is not upheld.

If concerns relate to serious health and safety issues, the UCAS Representative (or Local Organiser) will take any immediate steps required to ensure the health and safety of staff, exhibitors and visitors.

Outside of Events, UCAS can be contacted via events@ucas.ac.uk





Exhibitor parking permit Exeter UCAS HE exhibition 2019

Valid for parking at:

WestPoint Centre, Clyst St Mary, Exeter, EX5 1DJ

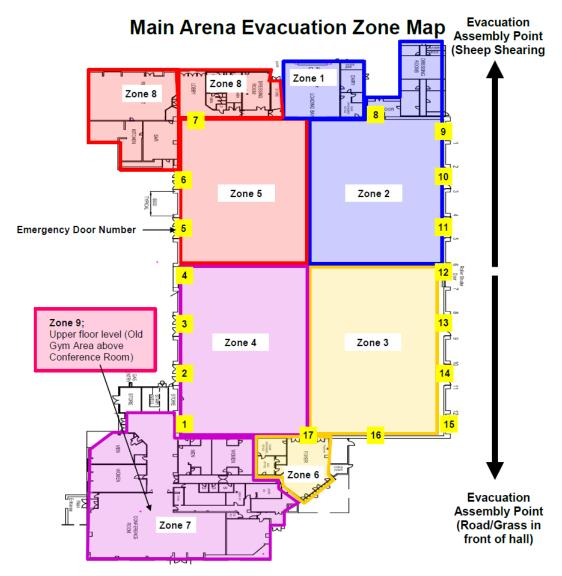
Date valid: 18-20 March 2019

Please ensure this pass is displayed in the windscreen of your vehicle to avoid parking charges during your stay.



Evacuation Procedure:

The map below details the main arena (ancillary rooms) and Conference Room. Zones correspond with the fire alarm panel. Emergency Response Stewards are responsible for evacuating their allocated area (areas have denoted by colour). There are 2 main assembly points, one each end of the main arena, designed to hold and control those who have evacuated from the arena.



- Zone 1 Loading Bay, Back Organisers Office & Dairy
- Zone 2 Back right quarter of the hall, dressing rooms (inc. Corridor)
- Zone 3 Front right quarter of the hall
- Zone 4 Front left quarter of the hall
- Zone 5 Back left quarter of the hall
- Zone 6 Front Foyer, Front Organisers Office & Box Office
- Zone 7 Conference Room, Main Hall Toilets, Corridor Toilets, Disabled Toilets & Baby Changing Room
- Zone 8 LimeTree Cafe and Kitchen, Back Foyer and Toilets (inc. Staff) & Main Dressing Room

Special Notes;

- Zone 7 The Conference room (including toilets) only required to be checked if in use for current event. If in use for a
 private conference the organiser will evacuate and perform checks. If not in use the room will be locked.
- Zones 1,2,3,4,5,6,7 & 8 Areas not being used for the event will be locked and checked every two hours by the Emergency Control Manager and will not require evacuating.
- Zone 9 Emergency Control Manager to ensure the unoccupied upper floor level is cleared.
- If disabled visitors need assistance the Emergency Response Stewards responsible for the Zone should ask someone near them to assist, enabling the Emergency Response Steward to continue to evacuate their Zone. If no one is present the Emergency Response Steward should assist the disabled visitor, provided it is safe to do so.

Emergency Procedure

- 1. On discovering a fire operate the nearest fire alarm and dial 999 (dial 9 for outside line).
- 2. Give the operator your telephone number and ask for FIRE.
- 3. When the emergency services replies, give call distinctly

FIRE AT WESTPOINT EXETER, CLYST ST MARY, EXETER, EX5 1DJ.

- 4. Do NOT replace receiver until address has been repeated and confirmed by Emergency Services.
- 5. Notify the Emergency Control Manager of the alarm being raised and location of the FIRE.
- 6. If the alarm has been raised: The alarm will sound, the roof vents will open, the evacuation message will be repeatedly played, the strobe warning lights will flash and people will be evacuated from the building.
- 7. Do NOT put yourself at any risk.
- 8. Commence the evacuation of the event, checking the main arena, conference room, temporary structures, offices, toilets and corridor have been evacuated, being particularly aware of those needing HELP and assist as needed.
- 9. Report to the Emergency Control Manager of the areas evacuated and leave the building by the nearest exit.
- 10. Report to the Assembly Point, contact your Westpoint Representative and carry out a register to
- 11. Check that everyone has been evacuated.

In the event of system failure, the person discovering fire should notify the Emergency Control Manager and

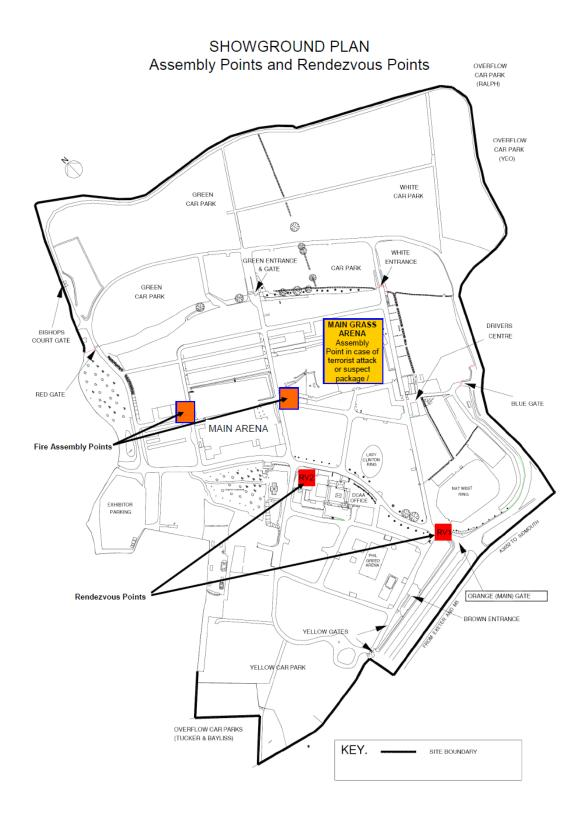
shout: PLEASE LEAVE IMMEDIATELELY BY THE NEAREST EXIT POINT

In the Event of a Terror Threat or Attack:

The above procedure for fire will be followed with the ADDITIONAL precaution that:

The assembly points will be positioned an additional 100 metres away from the buildings and car parks.

The Code word to be announced as a warning will be "CODE BLUE"





TO WHOM IT MAY CONCERN

16th July 2018

Dear Sir/Madam

UNIVERSITIES AND COLLEGES ADMISSION SERVICE AND ALL ITS SUBSIDIARY COMPANIES

We confirm that the above Institution is a Member of U.M. Association Limited, and that the following covers are currently in place:

EMPLOYERS' LIABILITY

Certificate No. Y016458QBE0118A/074

Period of Indemnity 1st August 2018 to 31st July 2019

Limit of Indemnity £15,000,000 any one event unlimited in the aggregate

Includes Indemnity to Principals

Cover provided by QBE Insurance (Europe) Limited and Excess Insurers

PUBLIC AND PRODUCTS LIABILITY

Certificate of Entry No. UM074/05

Period of Indemnity 1st August 2018 to 31st July 2019

Includes Indemnity to Principals

Limit of Indemnity £10,000,000 any one event and in the aggregate in respect

of Products Liability and unlimited in the aggregate in

respect of Public Liability

Cover provided by U.M. Association Limited and Excess Cover Providers led by

QBE Insurance (Europe) Limited

If you have any queries in respect of the above details, please do not hesitate to contact us.

Yours faithfully

Paul Cron

Paul Cusition

For U.M. Association Limited

5 St Helen's Place, London EC3A 6AB T: 020 7847 8670 www.umal.co.uk





Exhibitor Lunch Order Form

Please complete this form for each person on your stand. Forms must be returned and paid for <u>at</u> <u>the Lime Tree Restaurant by 10am on the day of the event.</u> Your lunch will be delivered to you by 1pm.

NAME:
COMPANY:
STAND NUMBER:
CONTACT NUMBER:
DAY FOR DELIVERY:

Please choose one item from each section below for our £6.00 meal deal.

Please advise catering staff of any dietary requirements

SANDWICHES – deep filled freshly baked bread -One item per person

Item	Person 1:	Person 2:	Person 3:	Person 4:
Tuna Mayonnaise & Cucumber				
on Brown Bread				
Tuna Mayonnaise and Cucumber on White Bread				
Mature Cheddar & Homemade Chutney on Brown Bread (v)				
Mature Cheddar & Homemade Chutney on White Bread (v)				
Chicken & Bacon with Salad on Brown Bread				
Chicken & Bacon with Salad on White Bread				
Honey Roast Ham and Mustard Mayo on White Bread				
Honey Roast Ham and Mustard Mayo on Brown Bread				
Egg Mayonnaise and Watercress on White Bread (v)				
Egg Mayonnaise and Watercress on Brown Bread (v)				

CRISPS OR TREATS One item per person

Item	Person 1:	Person 2:	Person 3:	Person 4:
Burts Lightly Salted Crisps				
Burts Sea Salt & Balsamic Vinegar Crisps				
Burts Mature Cheese & Onion Crisps				
Homemade Chocolate Brownie				
Homemade White Chocolate & Apricot				
Flapjack				

DRINKS One item per person

Item	Person 1:	Person 2:	Person 3:	Person 4:
Pepsi 330ml				
Sprite 330ml				
Tango 330ml				
Pepsi Diet 330ml				
Sparkling Mineral Water 500ml				
Still Mineral Water 500ml				



ASSESSOR (LINE MANAGER)

NAME: David Hale

SIGNATURE:

DATE: 08 February 2019

NAME OF STAFF: Kristi Flower

SIGNATURE:

UCAS RISK ASSESSMENT 2019

Higher Education Exhibition at WestPoint Exeter

WestPoint Exeter

ORGINATOR & MONITORED BY THE H&SE ADVISER (Jovita Milanes)

Head of STAFF: Kristi Flower

SIGNATURE:

DATE: 08 February 2019

ACTIVITY &		Likelihood	Impact	Initial		Likelihood	Impact	Residual
SIGNIFICANT HAZARDS	AT RISK			Risk	RISK CONTROL MEASURES			Risk
Over-crowding of event hall / stand	Public and exhibitors	2	3	6	 The floor plan has been designed to maximise aisle widths to avoid overcrowding. Suitable space around the stands and feature areas, which will be monitored, by floor managers and organisers. Exhibitors to ensure that staff manning the stands keep within their stand to avoid bottle necking in aisles. Organisers to reinforce this with any exhibitor deemed to be carrying out interactions away from their allocated stand space. Organisers to schedule arrivals in line with venue capacities, and monitor arrivals with help from the venue, to prevent overcrowding. Coach arrival schedule also to be used if appropriate. 	4	2	4

Security marking: PUBLIC

					 Appropriate staffing to be put in place by organisers, to manage the flow of visitors through the venue. All staff to be visibly identifiable. Organisers to monitor the exhibition area. Exhibitors to notify organisers should their stand, or the immediate locality of their stand, becomes overcrowded. All to obey instructions given by the organiser, venue staff or subcontractor used, to help control traffic and pedestrian flows. 	
Fire	Exhibitors, contractors, visitors, venue staff, organiser staff, event staff	3	4	12	 Fire exits to be kept clear of obstructions. Fire extinguishers to be available in the venue. Ensure all waste is collected and stored correctly. Exhibitors to ensure all waste and flammable waste material is removed from stand area. Exhibitors, contractors, visitors, venue staff, organisers and event staff will use designated smoking areas. Collate evidence that fire drills are undertaken annually at the venue (Under the Regulatory Reform (Fire Safety) Order 2005, venue have to record the results of a fire drill as part of fire safety and evacuation planning. 	4
Evacuation	Exhibitors, contractors, visitors, venue staff, organiser staff, event staff	3	3	9	 Venue to ensure fire prevention detection and alarm systems are adequate for the venue and have been checked and maintained in efficient working order. Organisers and venue to ensure the current number of exits from the venue are adequate. Floor plan submitted to venue in advance of the event for approval. Evacuation plan to be known by organisers and communicated to event staff, exhibitors and contractors Organisers to provide contractors, exhibitors and visitors with relevant evacuation procedure documentation, including fire assembly point. Exhibitors should ensure they are aware of the nearest emergency exit and keep all exits clear of obstructions at all times. Contractors, exhibitors and visitors to ensure they are aware of evacuation procedures, read all relevant documentation provided, and follow all instructions given if needed to evacuate. 	4

					 Ensure all gangways and emergency exits are kept clear. All emergency exits maintained and kept clear for the duration of the event. Exhibitors should not block aisles or public areas, including during build-up and breakdown periods, and ensure that stand displays are kept within the allocated stand space. Organisers to ensure PA system can be heard clearly in all public areas, where possible. If any evacuation announcements cannot be heard over the atmospheric noise, then security staff are to go into the halls to evacuate people. Collate evidence that fire drills are undertaken annually at the venue (Under the Regulatory Reform (Fire Safety) Order 2005, venues have to record the results of a fire drill as part of fire safety and evacuation planning) 	
Slips / trips and falls	Exhibitors, contractors, visitors, venue staff, organiser staff, event staff	3	3	9	 Exhibitors should ensure that all boxes and equipment are appropriately stacked/stored within the allocated stand space. UCAS to remind exhibitors via email of the Exhibitor Terms and Conditions, highlighting that exhibitors should keep their displays within their allocated stand. Organisers to check all exhibitor stands are appropriate and do not pose a trip hazard, before the event opens. Exhibitors should request that all empty, flat-packed, and broken boxes are removed from their stand by the event staff. Organisers and exhibitors to ensure empty boxes are cleared from stand, with assistance from event staff. Organisers and exhibitors to ensure no trailing cables in stand area, or in adjoining pedestrian walkways. Organisers and exhibitors to ensure personal belongings are stored away appropriately. Organisers and exhibitors to ensure all other waste is stored and removed safely. Exhibitors should ensure they do not break down any part of their stand until all visitors have left the exhibition area and the organiser has said breakdown may begin. 	2

Working at height	Exhibitors, contractors, venue and UCAS staff	3	3	9	 Maximum height build of 4m. All work to be carried out from a stable support – either ladder or scaffold – with suitable warning signs and barriers to section off the work area as necessary. Exhibitors to ensure all staff required to work at height are suitably trained. Suitable personal protective equipment (PPE) clothing and footwear to be worn 	2	3	6
Stands falling over	Public and exhibitors	3	2	6	 All exhibitors to ensure their stands are safe and secure, and report any problems to the organiser. Any exhibitors with complex stands to submit their own risk assessment to UCAS Events at least one month before the event. Organisers will ask any stand deemed unsafe to be removed, or will work with the exhibitor to secure the stand. Stand contractor to sign off build on completion once satisfied that all stands are safe as per their risk assessment. Organising team to monitor structures with visual checks for the duration of the event. 	2	2	4
Special structure: platforms/marquees etc.	Exhibitors and venue staff	3	3	9	 Special structure plans submitted and checked by the venue six weeks in advance of the event. Maximum height build of 4m. 	2	3	6
Lifting equipment (FLTs, cranes etc) Power tools and heat sources	Contractors	3	3	9	 Only the appointed qualified contractor supplied by venue or organiser to use lifting equipment. Power tools used by contractors have the minimum length of trailing leads and protection mechanically and visually from any damage. Such equipment is never to be left unattended with the power supply switched on. Appropriate signage and warning lights used, where necessary. 	2	3	6
Catering facilities (mobile & static)	Exhibitors, contractors, visitors, venue staff, organiser staff, event staff	3	2	6	 All catering facilities and staffing provided by venue, and therefore at the control of venue. Reputable and known concession units only. Hygiene regulations to be followed rigidly. Catering company to employ suitable and trained staff. Catering staff to ensure all spills are cleaned immediately. 	1	2	2

Variety of contractors and exhibitors on-site	Contractors and exhibitors	2	3	6	•	Exhibitors to agree to a risk assessment as part of their booking, and supply additional information where appropriate for tasks which are not covered by the standard Exhibitor Risk Assessment. Only experienced, reliable and approved contractors used. Organiser to be informed of any particular hazards arising prior to, and during the exhibition. Basic checks made on contractor and exhibitor risk assessments. Contractors are the specific responsibility of the hiring company, i.e. the exhibitor. Exhibitors are responsible to ensure that their contractors use appropriate equipment and are competent to do so and be able to show proof of training if requested. Estimated staffing number of contractors is two. All exhibitors and contractors wishing to work late must request permission from the organiser prior to the event, to enable security, first aid, electricity and lighting to be arranged for the halls or particular stands. Each contracting firm must have a qualified first aider on their staff, covering crew staying late. The contractor must also supply the name of the person in charge and a contact number. No helium balloons allowed in the venue unless prior written consent is obtained, and safe systems of work are put in place.	2	2	4
Electricity: connections, and power to stands etc.	Exhibitors	3	3	9	•	consent is obtained, and safe systems of work are put in place. Exhibitors to only use electrical supplies/sockets supplied by the event organisers, or those that have been supplied by subcontractors appointed by the organiser. The organiser's appointed contractor will install power supplies on all stands, where needed. Exhibitors are not allowed to do their own wiring, due to potential sub-standard and dangerous installations being energised. Exhibitors to ensure equipment is used safely and for the purpose for which it was designed. Exhibitors should ensure no sockets or connections are overloaded in their stand area, and, if in doubt, should seek approval from the event organiser. All electronic portable appliances brought to site by exhibitors should bear a valid PAT test certificate.	2	2	4

					 Ensure all electrical risks are controlled, and a member of staff from the electrical contractor is onsite at all times. Only experienced, reliable and approved contractors used. All orders for electricity must be placed before the deadline, where applicable 	
Build-up and Breakdown	Exhibitors, contractors, venue and UCAS staff	3	3	9	 At least two hours set-up period for exhibitors, with any additional access time to be allowed only with pre-approval from the organiser before the build-up day. Only authorised persons are permitted in the venue for build-up and breakdown. Children under 18 are not allowed on-site for the entire duration of build-up and breakdown. No vehicles allowed in exhibition area during open hours. Vehicles can be permitted on-site during build-up and breakdown with permission from the organiser. All to be aware of the potential hazards of contractors moving around site, including the use of forklift trucks and delivery vehicles. Badges/wristbands to be worn by exhibitors to allow them access before the event opens to the public. All contractors to be monitored on-site, with regard to the tasks undertaken, and suitable PPE to be worn when necessary. Organisers to control access into areas where major lifting and construction is taking place. Security to wear PPE only if indicated by the organiser and assist floor managers in PPE policy if required. 	6
Traffic management	Visitors and exhibitors	2	2	4	 Parking arrangements for exhibitors and visitors and loading bay information to be communicated in advance within the exhibitor manual on www.ucas.com/exhibitions. Traffic marshals used to control flow of traffic on-site. Venue contact details to be made available in advance, along with parking permits, if applicable. Traffic marshals in place in car park / unloading areas. Care to be taken when driving to and from the venue. Observe speed limits and good driving practice. "No mobiles when mobile" and "Switch off before you drive off". 	2

Manual handling	Exhibitors and event staff	3	3	9	 Exhibitors to ensure all stand staff are trained in the correct manual handling procedures. Manual handling document to be provided in exhibitor and event staff packs. All to wear appropriate footwear. Liquid spills to be monitored by cleaners and cleared up. Any wet floors to be marked with hazard signs immediately. 	6
Visitor orientation	Exhibitors, contractors, visitors, venue staff, organiser staff, event staff	3	3	9	 Visitors to access venue through front main entrance during event. All relevant information will be put in the floor plan, including first aid, catering etc. Use the floor plan to highlight key areas of interest to aid movement around the venue, such as exhibitor stand locations, entrance and exit points, first aid point, organiser's office, seminar rooms, refreshment areas. All stands are advised to have access for the disabled, via the exhibitor manual and stand inspection. Organisers and stewards to monitor disabled guests for ease of movement around the venue. Organisers to ensure there is disabled access/egress to the venue. All height limits will be strictly enforce to enable clear view of signs and banners. Organisers to ensure appropriate staffing in place to provide a managed and safe environment for exhibitors, staff and visitors. No use of trolleys on the exhibition floor to move materials during the open hours of the exhibition. Security marshals in place to monitor flows of traffic and pedestrians in the venue. 	4
Alcohol / substance abuse	Exhibitors, contractors, visitors, venue staff, organiser staff, event staff	2	2	4	 No alcohol/substances permitted in the venue. Venues with bar facilities are clearly notified of this before the event. Venue will be responsible for relevant checks, if necessary. If anyone is found to be in possession of controlled drugs (Class A, B or C), or under the influence, the police will be notified. Any offenders will be asked to leave the event. 	2

					First aid staff to manage any injury as a result of alcohol/substance abuse.			
Hazard and injury from negative and positive behaviours where staff may not follow rules, and requirements of risk assessments for the above hazards and risks.	Exhibitors, contractors, visitors, venue staff, organiser staff, event staff	3	3	9	Company policy, procedures and rules apply in all cases. a) PPE training on all types of PPE, and on skin care:	2	2	4
Illness or injury	Exhibitors, contractors, visitors, venue staff, organiser staff, event staff	3	3	9	 A member of the venue event staff to be contacted if in need of first aid. A member of event staff and/or security staff to be positioned in the venue at all times. Ensure that the first aid point is known to exhibitors and event staff and featured on the floor plan in the Exhibition Guide. Organisers to ensure first aid post is staffed by qualified persons. UCAS organising staff to be first aid trained. If UCAS first aider is involved or assists in an accident/incident, this must be documented in the organiser's first aid book and a copy provided for UCAS. Room temperature to be monitored throughout the event to maintain appropriate levels. 	2	3	6
Hanging banners	Exhibitors, contractors, visitors, venue staff, organiser staff, event staff	2	3	6	 To be erected by qualified and competent riggers and signed off by qualified person. "Working at height" control measures implemented as per above. Separate risk assessment and method statement. Pockets on banners are to be stitched or vinyl welded only. 	2	2	4

Emergency situation to include fire, medical and bomb threat	Exhibitors, contractors, visitors, venue staff, organiser staff, event staff	3	4	12	 Event organiser to have full event briefing with venue pre-event to be aware of emergency procedures and any security measures which have been put in place for the event. Event organiser to communicate details with on-site team and notify if any changes occur. Event organiser to follow venue emergency procedures at all times and take action to ensure safety of all visitors and exhibitors, lock down or evacuate if needed. Event organiser to document all details where possible on an occurrence register. Staff, event staff, and exhibitors to be provided with a copy of the venues emergency procedures/evacuation procedures. UCAS event organiser to alert UCAS incident management team. Staff, event staff, exhibitors and visitors asked to remain vigilant at all times and report anything suspicious to the organiser's office or venue security. If bomb threat, venue and UCAS to follow venue's emergency procedures. 	2	3	6
Non-conventional stand equipment or activity	Exhibitors, contractors, visitors, venue staff, organiser staff, event staff	2	4	8	 General exhibitor risk assessment provided during booking, any equipment or activity not covered by this general document is considered a 'non-conventional stand'. Separate 'additional' risk assessment to be submitted – any that do not comply with health and safety regulations may be rejected. 	2	3	6
Standard shell scheme	Exhibitors, contractors, visitors, venue staff, organiser staff, event staff	2	3	6	 Shell scheme to be built and dismantled by trained Formula Exhibitions staff only and signed off by appointed trained Formula Exhibitions employees. Separate risk assessment and method statement – Completed and sent to venue by Formula/Havills prior to event. 	2	2	4
Stand electrics	Exhibitors, contractors, visitors, venue staff,	2	4	8	 Stand & AV electrics to be installed and uninstalled by trained Havills staff only. Separate risk assessment and method statement – Completed and sent to venue by Formula/Havills prior to event. 	2	2	4

	organiser staff, event staff							
Complex structures	Exhibitors, contractors, visitors, venue staff, organiser staff, event staff	2	3	6	All complex structures to be put through approvals staging. All plans must be submitted to UCAS then to venue for approval before building can be approved – external sign-off to be enforced if required by structural engineer or appropriate professional.	2	2	4
Onsite registration congestion	Exhibitors, contractors, visitors, venue staff, organiser staff, event staff	3	3	9	 Onsite registration may cause congestion. Those that arrive with no ticket can register onsite in the allocated registration area. Onsite registration area to be monitored by UCAS staff and event staff assigned to registration area. Queues to be managed with temporary barriers which can be easily removed in the event of a first aid incident or fire evacuation. 	2	2	4

Venue/Exhibitor Specific Risks at Exeter										
ACTIVITY & SIGNIFICANT HAZARDS	PEOPLE AT RISK	Likelihood	Impact	Initial Risk	RISK CONTROL MEASURES	Likelihood	Impact	Residual Risk		
Intelligence of security threat prior to the event	Exhibitors, contractors, visitors, venue staff, organiser staff, event staff	2	4	8	 The following points will be actioned in a security alert: Review of the security and stewarding costing if intelligence of a threat is shared. Extra security may be employed if possible; if not a member of the security team will be moved to the main entrance to monitor all entry to the vicinity. Provision for SIA trained security to be implementing bag searches. Point of contact with the venue event manager for further information. Local police service to liaise directly with venue and in the event of a threat, the police's recommendations would be followed. 	2	3	6		

					 A direct means of communication will be established with the head of security and venue to the organiser by radio for regular updates. Information of situation will remain between only necessary members of staff to reduce panic. Event stopped if the threat is at a critical point. 			
Interactive zone	Exhibitors, contractors, visitors, venue staff, organiser staff, event staff	2	2	4	 UCAS staff and event staff assigned to the area to monitor visitor flow and ask visitors to move if needed. All electronic appliances brought to site will bear a valid PAT test certificate. Any pens/pencils to be used in the area to be non-toxic. 	1	2	2
Wireless Headphones	Visitors, organiser staff, event ambassadors	2	2	4	 Visitors to be briefed on the use of "silent seminar" headphones and how to control volume Headphones tested before each event season and monitored for the duration. 	1	2	2
Room temperature	Exhibitors, contractors, visitors, venue staff, organiser staff, event ambassadors	1	1	2	 Exhibitors have been notified in the Exhibitor manual to wear warm clothing during the event build as the hall can get cold when loading doors are open. The venue will monitor temperature of the hall and ensure that heating is turned on at 08:00 each morning; allowing adequate time for the hall to heat up before the event opens. Room temperature to be monitored throughout the event to maintain appropriate levels. Access to recycling bins is to be through double sets of doors when exhibition is open to ensure heat is retained in main hall. 			

Special requirements	Exhibitors, contractors, visitors, venue staff, organiser staff, event	2	3	6	Heaters above pods/inflatables and any banners will be isolated prior to erection.	2	2	4
Appendix	Exhibitors, contractors, visitors, venue staff, organiser staff, event ambassadors				 Inflatable pods. (Assemble stationary & disassemble) and Seminar rooms and 360 dome is available in a separate risk assessment. Available via event organiser and tech team upon request. During event opening hours Armasec shall provide security and traffic control. They are on site working for UCAS on a third party basis and have own risk assessments. Available via event organiser upon request. When considering the possibility of bad weather and should we experience the disruption of snowfall during the event, WestPoint have a bank of salt onsite, as well as the use of a scrapper to clear the roads. If this doesn't clear, it would be a judgement call to which UCAS and the venue would liaise to decide this as part of a contingency for having to close the show. As we are unable to always pre-empt that the weather may worsen, these plans may alter depending on the situation and what we are faced with. 			

KEY TO RISKS: Likelihood x Impact = Initial Risk; and Risk Control Measures = Residual Risk

<u>Likelihood</u> <u>Impact</u>

Level	Descriptor	Guidance	Level	Descriptor	Guidance
1	Remote	Less than 10% chance	1	Minor	Minor injury or medical issue; little threat to safety; personal inconvenience.
2	Possible	10-50% chance	2	Moderate	Injury or medical issue requiring local support; feeling unsafe; personally disruptive.
3	Likely	Greater than 50% chance	3	Significant	Injury requiring hospitalisation; loss/theft of possessions; safety threatened.
4	Almost certain	Greater than 90% chance	4	Severe	Trauma, life-threatening injury or loss of life.

Security marking: PUBLIC

Document owner: H&SE Adviser (Jovita Milanes) 19 February 2019

Page 13 of 13