DUNDEE EXHIBITION 2019

DUNDEE EXHIBITORS

University of Aberdeen	1
Abertay University	
Al-Maktoum College	25
University of Dundee	3
Dundee and Angus College	4
University of Edinburgh	7
Edinburgh Napier University	
University of Glasgow	12
The Glasgow School of Art	13
Heriot-Watt University	5
University of the Highlands and Islands	
Imperial College London	
Queen Margaret University	16
Robert Gordon University	
Royal Conservatoire of Scotland	
Scotland's Rural College (SRUC)	19
SAE Institute	20
University of St Andrews	



University of Stirling	22
University of Strathclyde	23
University of the West of Scotland	24

NON HE/FE INSTITUTIONS

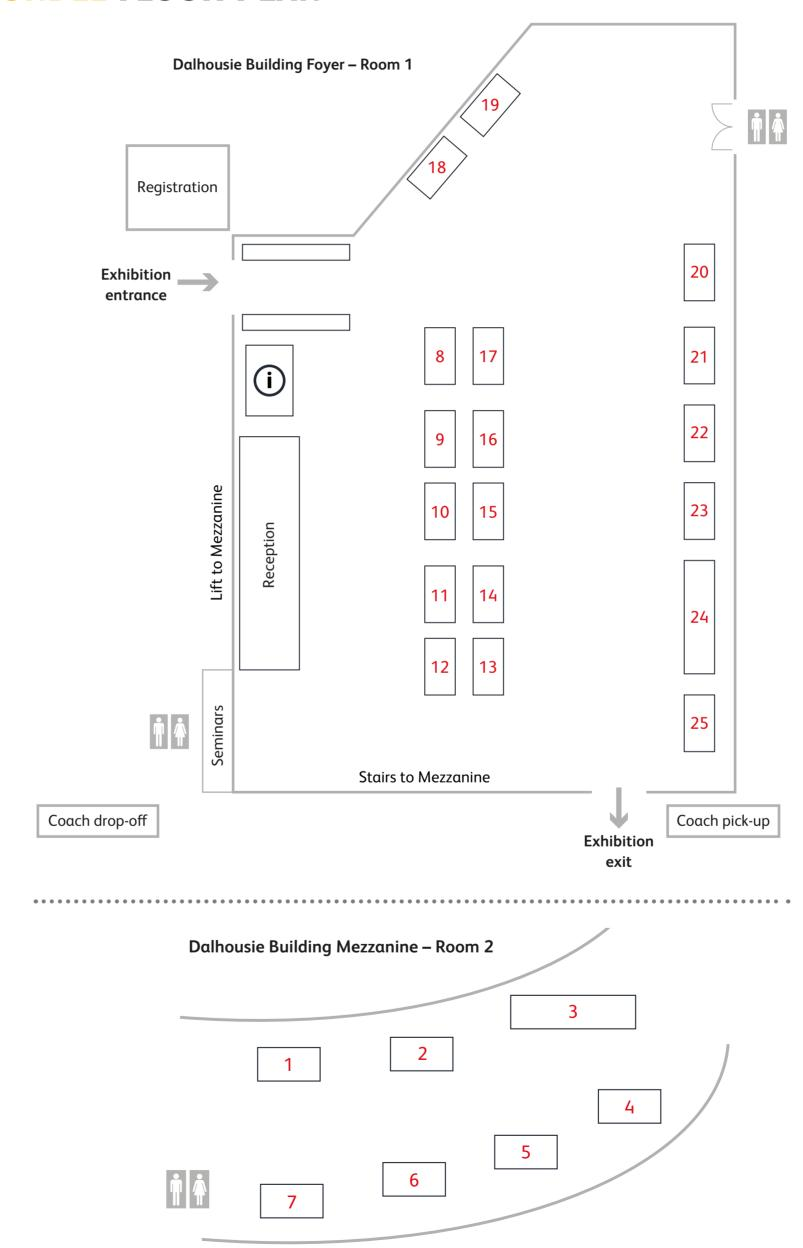
British Army	11
SAAS	9
Skills Development Scotland	10
UCAS	8

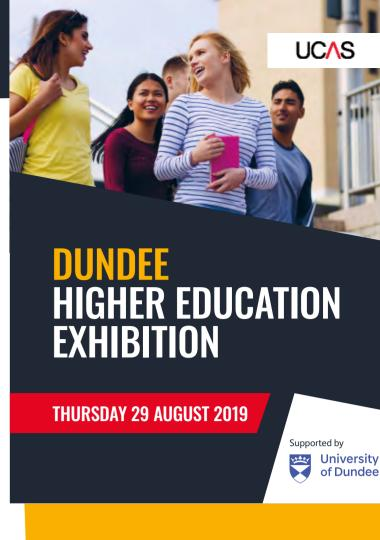
SEMINAR PROGRAMME

Time	Lecture Theatre 4 – Dalhousie Building
09:45	Alternative routes and pathways
10:15	Applying to university through UCAS
10:45	Alternative routes and pathways
11:15	Applying to university through UCAS
11:45	Alternative routes and pathways
12:15	Applying to university through UCAS
12:45	Alternative routes and pathways
13:15	Applying to university through UCAS
13:45	Alternative routes and pathways
14:15	Applying to university through UCAS

*Correct at the time of printing – see posters around the venue for up-to-date information

DUNDEE FLOOR PLAN









DOS AND DON'TS FOR PERSONAL STATEMENTS

DOs

- **Do** show you know your strengths and can outline your ideas clearly.
- **Do** be enthusiastic if you show you're interested in the course, it may help you get a place.
- **Do** expect to produce several drafts of your personal statement before being totally happy with it.
- **Do** ask people you trust for their feedback.

DON'Ts

- **Don't** exaggerate if you do, you may get caught out in an interview when asked to elaborate on an interesting achievement.
- **Don't** rely on a spellchecker, as it will not pick up everything proofread your statement as many times as possible.
- **Don't** leave it to the last minute your statement will seem rushed, and important information could be left out.
- **Don't** let spelling or grammatical errors spoil your statement.



UCAS BLOGS


Understand uni life from real students' points of view by checking out our UCAS blogs:

www.ucas.com/connect/blogs

Remember

You can write up to 4,000 characters of text to show why you'd make a great student.

For more information, visit www.ucas.com/personalstatement



VISITING TOP TIPS!

- **Be prepared** make the best use of your time and plan to visit the stands which are of most
- **Study the seminar programme** and arrive five minutes before the start.
- **Get all the information** about the universities and courses you're interested in – take information home to study at a later date.
- Ask questions, lots of questions! The exhibitors are here to help you, make the most of them.
- Most importantly **have fun!** There's a lot going on throughout the day, so get involved!



You'll soon receive updates from UCAS, such as information on:

- > subjects and options
- > careers, gap years, apprenticeships, studying abroad, and going to uni
- > how you can meet your career aspirations



BAG YOURSELF AN IPAD!



How to get involved...

- Take pics or a selfie at the UCAS exhibition.
- Share them on Twitter or Instagram, using #ucas2019 and tag @ucas_online.
- Watch and wait entries close on 1 October 2019.

Terms and conditions apply www.ucas.com/terms

#UCAS2019 @UCAS_ONLINE



APPRENTICESHIPS EARN WHILE YOU LEARN

Study a degree apprenticeship **Start searching now –**

ucas.com/apprenticeships-in-the-uk