Daily Clearing Analysis: IMD2015

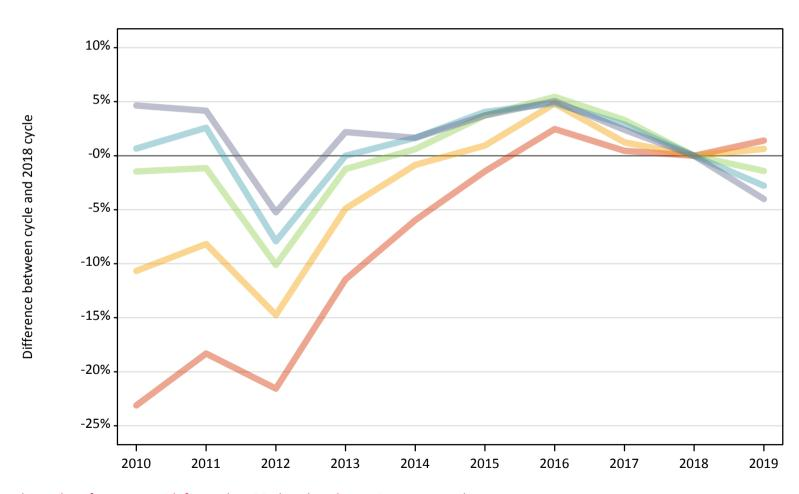


Analysis at 00:05 on Thursday 15 August 2019 (A level results day)

J.1 Placed applicants from England by IMD2015 quintile: A level results day

Placed applicants: change relative to 2018 cycle totals





Note: The percentage change is not plotted in the above chart for groups with fewer than 30 placed applicants in any one cycle.

J.2 Placed applicants from England by IMD2015 quintile: A level results day

Applicant Status IMD2015		2010	2011	2012	2013	2014	2015	2016	2017	2018	2019
Placed	Quintile 1	40,520	43,050	41,340	46,670	49,550	51,940	54,000	52,940	52,700	53,440
	Quintile 2	46,550	47,840	44,430	49,550	51,660	52,590	54,620	52,750	52,100	52,430
	Quintile 3	54,080	54,250	49,330	54,200	55,210	56,920	57,870	56,690	54,880	54,100
	Quintile 4	61,380	62,570	56,150	60,990	61,990	63,460	63,950	62,730	60,980	59,290
	Quintile 5	75,890	75,540	68,720	74,100	73,720	75,220	76,180	74,250	72,520	69,610

J.3 Placed applicants from England by IMD2015 quintile: A level results day

Placed applicants: change relative to 2018 cycle totals

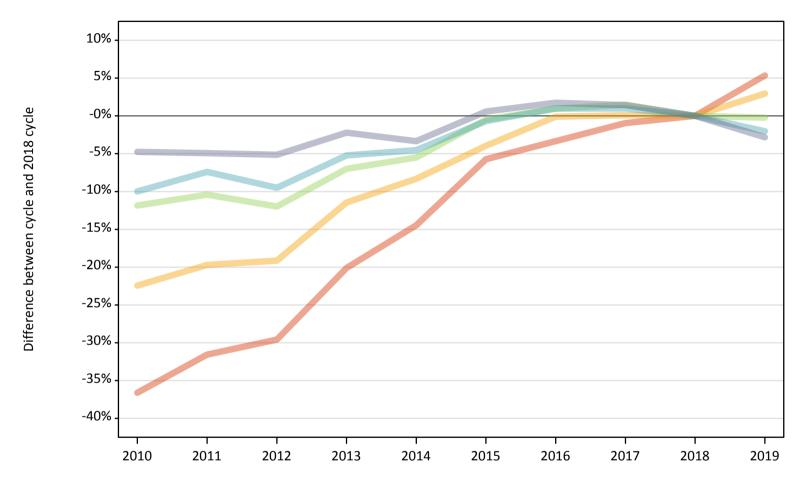
	Applicant Status IMD2015		2010	2011	2012	2013	2014	2015	2016	2017	2018	2019
Placed		Quintile 1	-23%	-18%	-22%	-11%	-6%	-1%	2%	0%	0%	1%
		Quintile 2	-11%	-8%	-15%	-5%	-1%	1%	5%	1%	0%	1%
		Quintile 3	-1%	-1%	-10%	-1%	1%	4%	5%	3%	0%	-1%
		Quintile 4	1%	3%	-8%	0%	2%	4%	5%	3%	0%	-3%
		Quintile 5	5%	4%	-5%	2%	2%	4%	5%	2%	0%	-4%

Note: The percentage change is not recorded in the above table for groups with fewer than 10 placed applicants in that cycle or in the 2018 cycle.

J.4 Placed 18 year old applicants from England by IMD2015 quintile: A level results day

Placed 18 year old applicants: change relative to 2018 cycle totals





Note: The percentage change is not plotted in the above chart for groups with fewer than 30 placed applicants in any one cycle.

J.5 Placed 18 year old applicants from England by IMD2015 quintile: A level results day

Applicant Status IMD2015		2010	2011	2012	2013	2014	2015	2016	2017	2018	2019	
Pl	aced	Quintile 1	15,640	16,880	17,370	19,710	21,100	23,260	23,850	24,440	24,670	25,990
		Quintile 2	20,830	21,560	21,710	23,780	24,620	25,790	26,820	26,880	26,850	27,640
		Quintile 3	27,760	28,220	27,720	29,290	29,760	31,350	31,800	31,970	31,500	31,430
		Quintile 4	34,150	35,120	34,330	35,950	36,220	37,670	38,300	38,300	37,930	37,160
		Quintile 5	46,530	46,450	46,340	47,770	47,220	49,140	49,710	49,550	48,850	47,470


J.6 Placed 18 year old applicants from England by IMD2015 quintile: A level results day

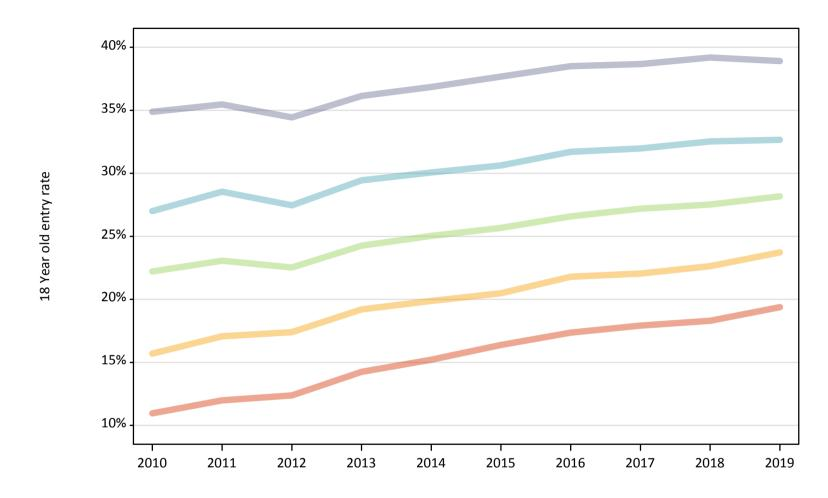
Placed 18 year old applicants: change relative to 2018 cycle totals

Applicant Status IMD2015		2010	2011	2012	2013	2014	2015	2016	2017	2018	2019	
Placed		Quintile 1	-37%	-32%	-30%	-20%	-14%	-6%	-3%	-1%	0%	5%
		Quintile 2	-22%	-20%	-19%	-11%	-8%	-4%	-0%	0%	0%	3%
		Quintile 3	-12%	-10%	-12%	-7%	-6%	-0%	1%	1%	0%	-0%
		Quintile 4	-10%	-7%	-9%	-5%	-5%	-1%	1%	1%	0%	-2%
		Quintile 5	-5%	-5%	-5%	-2%	-3%	1%	2%	1%	0%	-3%

Note: The percentage change is not recorded in the above table for groups with fewer than 10 placed applicants in that cycle or in the 2018 cycle.

Placed 18 year old applicants: entry rate





J.8 Placed 18 year old applicants from England by IMD2015 quintile: A level results day

Placed 18 year old applicants: entry rate

Applicant Status IMD2015		2010	2011	2012	2013	2014	2015	2016	2017	2018	2019
Placed	Quintile 1	11.0%	12.0%	12.4%	14.2%	15.2%	16.4%	17.4%	17.9%	18.3%	19.4%
	Quintile 2	15.7%	17.1%	17.4%	19.2%	19.9%	20.5%	21.8%	22.0%	22.6%	23.7%
	Quintile 3	22.2%	23.1%	22.5%	24.3%	25.0%	25.7%	26.6%	27.2%	27.5%	28.2%
	Quintile 4	27.0%	28.5%	27.5%	29.4%	30.1%	30.6%	31.7%	32.0%	32.5%	32.7%
	Quintile 5	34.9%	35.5%	34.4%	36.1%	36.9%	37.7%	38.5%	38.7%	39.2%	38.9%

J.9 Placed 18 year old applicants from England by IMD2015 quintile: A level results day

Placed 18 year old applicants: entry rate (indexed to 100 = Quintile 1)

Applicant Status IMD2015		2010	2011	2012	2013	2014	2015	2016	2017	2018	2019
Placed	Quintile 1	100	100	100	100	100	100	100	100	100	100
	Quintile 2	143	142	141	135	131	125	126	123	124	122
	Quintile 3	203	192	182	170	165	157	153	152	150	145
	Quintile 4	246	238	222	207	198	187	183	179	178	169
	Quintile 5	318	296	278	254	242	230	222	216	214	201