Daily Clearing Analysis: WIMD2014

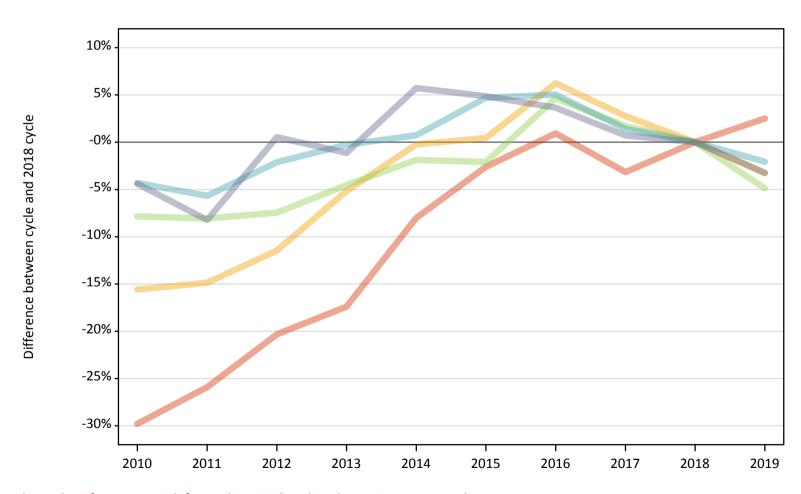


Analysis at 00:05 on Thursday 15 August 2019 (A level results day)

J.1 Placed applicants from Wales by WIMD2014 quintile: A level results day

Placed applicants: change relative to 2018 cycle totals





Note: The percentage change is not plotted in the above chart for groups with fewer than 30 placed applicants in any one cycle.

J.2 Placed applicants from Wales by WIMD2014 quintile: A level results day

Δ	Applicant Status WIMD2014		2010	2011	2012	2013	2014	2015	2016	2017	2018	2019
P	Placed	Quintile 1	1,650	1,740	1,870	1,940	2,160	2,290	2,370	2,270	2,350	2,410
		Quintile 2	2,260	2,280	2,370	2,540	2,670	2,690	2,840	2,750	2,680	2,590
		Quintile 3	2,950	2,940	2,960	3,050	3,140	3,130	3,350	3,250	3,200	3,040
		Quintile 4	3,260	3,220	3,340	3,400	3,430	3,570	3,580	3,460	3,410	3,340
		Quintile 5	4,090	3,920	4,300	4,230	4,520	4,480	4,430	4,310	4,270	4,140

J.3 Placed applicants from Wales by WIMD2014 quintile: A level results day

Placed applicants: change relative to 2018 cycle totals

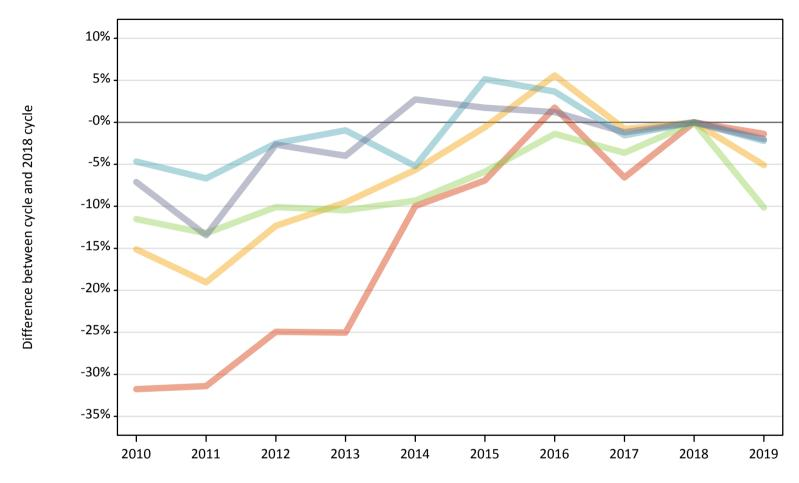
Applicant Status WIMD2014		2010	2011	2012	2013	2014	2015	2016	2017	2018	2019
Placed	Quintile 1	-30%	-26%	-20%	-17%	-8%	-3%	1%	-3%	0%	3%
	Quintile 2	-16%	-15%	-11%	-5%	-0%	0%	6%	3%	0%	-3%
	Quintile 3	-8%	-8%	-7%	-5%	-2%	-2%	5%	2%	0%	-5%
	Quintile 4	-4%	-6%	-2%	-0%	1%	5%	5%	1%	0%	-2%
	Quintile 5	-4%	-8%	1%	-1%	6%	5%	4%	1%	0%	-3%

Note: The percentage change is not recorded in the above table for groups with fewer than 10 placed applicants in that cycle or in the 2018 cycle.

J.4 Placed 18 year old applicants from Wales by WIMD2014 quintile: A level results day

Placed 18 year old applicants: change relative to 2018 cycle totals





Note: The percentage change is not plotted in the above chart for groups with fewer than 30 placed applicants in any one cycle.

J.5 Placed 18 year old applicants from Wales by WIMD2014 quintile: A level results day

Applicant Status WIMD2014		2010	2011	2012	2013	2014	2015	2016	2017	2018	2019	
Placed	Q	uintile 1	740	740	810	810	980	1,010	1,100	1,010	1,080	1,070
	Q	uintile 2	1,190	1,130	1,220	1,260	1,320	1,390	1,470	1,390	1,400	1,330
	Q	Quintile 3	1,610	1,580	1,640	1,630	1,650	1,720	1,800	1,760	1,820	1,640
	Q	uintile 4	1,900	1,860	1,940	1,980	1,890	2,100	2,070	1,960	1,990	1,950
		uintile 5	2,520	2,350	2,640	2,610	2,790	2,760	2,750	2,680	2,720	2,660

J.6 Placed 18 year old applicants from Wales by WIMD2014 quintile: A level results day

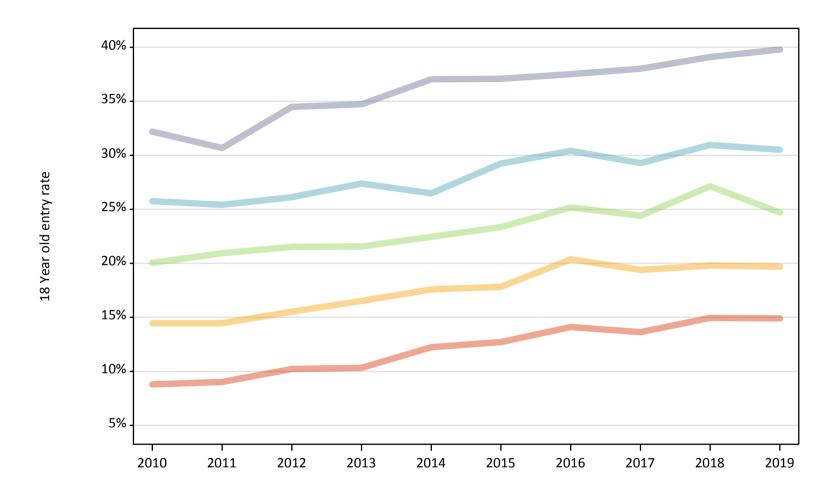
Placed 18 year old applicants: change relative to 2018 cycle totals

Ap	Applicant Status WIMD2014		2010	2011	2012	2013	2014	2015	2016	2017	2018	2019
Placed		Quintile 1	-32%	-31%	-25%	-25%	-10%	-7%	2%	-7%	0%	-1%
		Quintile 2	-15%	-19%	-12%	-10%	-6%	-1%	6%	-1%	0%	-5%
		Quintile 3	-12%	-13%	-10%	-10%	-9%	-6%	-1%	-4%	0%	-10%
		Quintile 4	-5%	-7%	-3%	-1%	-5%	5%	4%	-2%	0%	-2%
		Quintile 5	-7%	-13%	-3%	-4%	3%	2%	1%	-1%	0%	-2%

Note: The percentage change is not recorded in the above table for groups with fewer than 10 placed applicants in that cycle or in the 2018 cycle.

Placed 18 year old applicants: entry rate





J.8 Placed 18 year old applicants from Wales by WIMD2014 quintile: A level results day

Placed 18 year old applicants: entry rate

Applicant Status WIMD2014		2010	2011	2012	2013	2014	2015	2016	2017	2018	2019
Placed	Quintile 1	8.8%	9.0%	10.2%	10.3%	12.2%	12.7%	14.1%	13.6%	14.9%	14.9%
	Quintile 2	14.5%	14.5%	15.5%	16.5%	17.6%	17.8%	20.4%	19.4%	19.8%	19.7%
	Quintile 3	20.0%	20.9%	21.5%	21.6%	22.4%	23.4%	25.2%	24.4%	27.1%	24.7%
	Quintile 4	25.8%	25.4%	26.1%	27.4%	26.5%	29.2%	30.4%	29.3%	31.0%	30.5%
	Quintile 5	32.2%	30.7%	34.5%	34.7%	37.0%	37.1%	37.5%	38.0%	39.1%	39.8%

J.9 Placed 18 year old applicants from Wales by WIMD2014 quintile: A level results day

Placed 18 year old applicants: entry rate (indexed to 100 = Quintile 1)

Applicant Status WIMD2014		2010	2011	2012	2013	2014	2015	2016	2017	2018	2019
Placed	Quintile 1	100	100	100	100	100	100	100	100	100	100
	Quintile 2	164	160	152	160	144	140	144	142	132	132
	Quintile 3	228	232	211	209	183	184	179	179	182	166
	Quintile 4	293	282	256	265	216	230	216	215	207	205
	Quintile 5	366	340	337	337	303	292	266	279	262	267