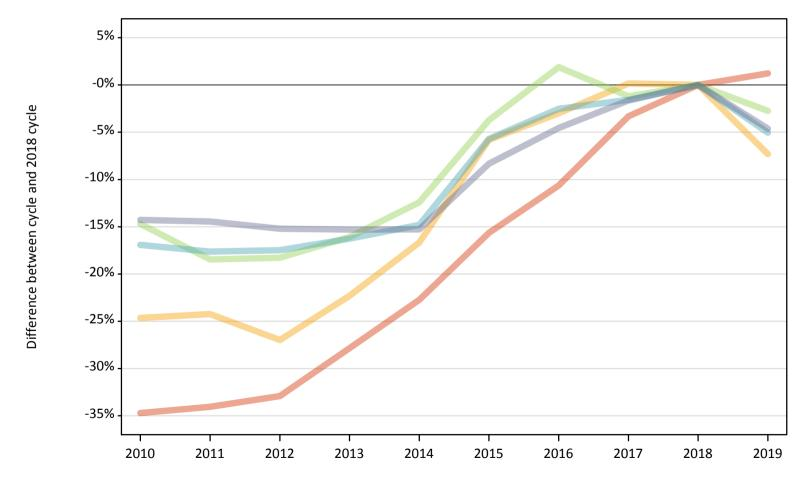
# Daily Clearing Analysis: SIMD2012 2016



# Analysis at 00:05 on Monday 19 August 2019 (4 days after A level results day)

**J.1 Placed applicants from Scotland by SIMD2012/2016 quintile: 4 days after A level results day** Placed applicants: change relative to 2018 cycle totals





Note: The percentage change is not plotted in the above chart for groups with fewer than 30 placed applicants in any one cycle.

### J.2 Placed applicants from Scotland by SIMD2012/2016 quintile: 4 days after A level results day

Applicant Status SIMD2012/2016		2010	2011	2012	2013	2014	2015	2016	2017	2018	2019
Placed	Quintile 1	3,210	3,240	3,300	3,550	3,800	4,150	4,390	4,750	4,920	4,980
	Quintile 2	3,940	3,960	3,810	4,060	4,350	4,920	5,070	5,230	5,220	4,840
	Quintile 3	5,220	4,990	5,000	5,140	5,360	5,900	6,240	6,050	6,120	5,960
	Quintile 4	6,320	6,260	6,270	6,370	6,480	7,170	7,410	7,480	7,600	7,220
	Quintile 5	8,370	8,350	8,280	8,270	8,270	8,950	9,320	9,600	9,760	9,310

## J.3 Placed applicants from Scotland by SIMD2012/2016 quintile: 4 days after A level results day

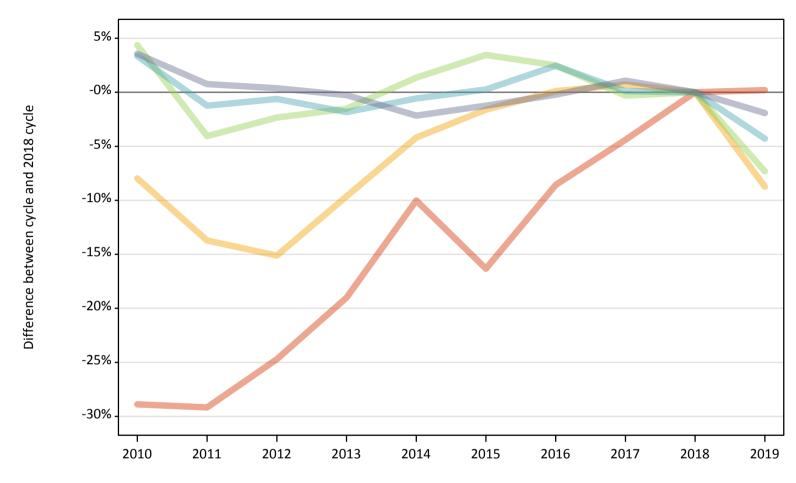
Placed applicants: change relative to 2018 cycle totals

Ap	Applicant Status SIMD2012/2016		2010	2011	2012	2013	2014	2015	2016	2017	2018	2019
Pla	aced	Quintile 1	-35%	-34%	-33%	-28%	-23%	-16%	-11%	-3%	0%	1%
		Quintile 2	-25%	-24%	-27%	-22%	-17%	-6%	-3%	0%	0%	-7%
		Quintile 3	-15%	-18%	-18%	-16%	-12%	-4%	2%	-1%	0%	-3%
		Quintile 4	-17%	-18%	-17%	-16%	-15%	-6%	-3%	-2%	0%	-5%
		Quintile 5	-14%	-14%	-15%	-15%	-15%	-8%	-5%	-2%	0%	-5%

Note: The percentage change is not recorded in the above table for groups with fewer than 10 placed applicants in that cycle or in the 2018 cycle.

#### J.4 Placed 18 year old applicants from Scotland by SIMD2012/2016 quintile: 4 days after A level results day Placed 18 year old applicants: change relative to 2018 cycle totals





Note: The percentage change is not plotted in the above chart for groups with fewer than 30 placed applicants in any one cycle.

# J.5 Placed 18 year old applicants from Scotland by SIMD2012/2016 quintile: 4 days after A level results day

Applicant Status SIMD2012/2016		2010	2011	2012	2013	2014	2015	2016	2017	2018	2019
Placed	Quintile 1	1,040	1,030	1,100	1,180	1,310	1,220	1,330	1,390	1,460	1,460
	Quintile 2	1,780	1,670	1,640	1,750	1,850	1,900	1,930	1,950	1,930	1,760
	Quintile 3	2,680	2,460	2,510	2,530	2,600	2,660	2,630	2,560	2,570	2,380
	Quintile 4	3,660	3,500	3,520	3,480	3,520	3,550	3,630	3,550	3,540	3,390
	Quintile 5	5,200	5,050	5,040	5,000	4,910	4,950	5,010	5,070	5,020	4,920

## J.6 Placed 18 year old applicants from Scotland by SIMD2012/2016 quintile: 4 days after A level results day

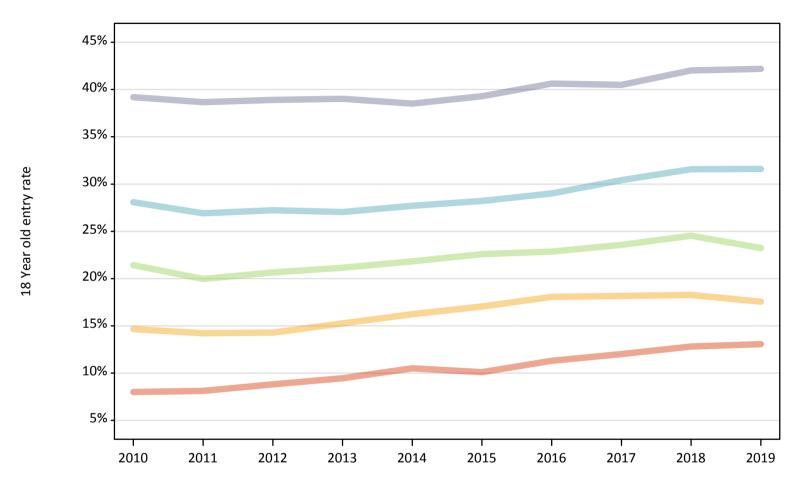
Placed 18 year old applicants: change relative to 2018 cycle totals

A	Applicant Status SIMD2012/2016		2010	2011	2012	2013	2014	2015	2016	2017	2018	2019
Ρ	laced	Quintile 1	-29%	-29%	-25%	-19%	-10%	-16%	-9%	-4%	0%	0%
		Quintile 2	-8%	-14%	-15%	-10%	-4%	-2%	0%	1%	0%	-9%
		Quintile 3	4%	-4%	-2%	-2%	1%	3%	2%	-0%	0%	-7%
		Quintile 4	3%	-1%	-1%	-2%	-1%	0%	2%	0%	0%	-4%
		Quintile 5	4%	1%	0%	-0%	-2%	-1%	-0%	1%	0%	-2%

Note: The percentage change is not recorded in the above table for groups with fewer than 10 placed applicants in that cycle or in the 2018 cycle.

### J.7 Placed 18 year old applicants from Scotland by SIMD2012/2016 quintile: 4 days after A level results day Placed 18 year old applicants: entry rate





## J.8 Placed 18 year old applicants from Scotland by SIMD2012/2016 quintile: 4 days after A level results day

Placed 18 year old applicants: entry rate

A	Applicant Status SIMD2012/2016		2010	2011	2012	2013	2014	2015	2016	2017	2018	2019
Pl	aced	Quintile 1	8.0%	8.1%	8.8%	9.4%	10.5%	10.1%	11.3%	12.0%	12.8%	13.1%
		Quintile 2	14.7%	14.2%	14.3%	15.2%	16.2%	17.1%	18.1%	18.2%	18.3%	17.6%
		Quintile 3	21.4%	20.0%	20.6%	21.1%	21.8%	22.6%	22.9%	23.6%	24.5%	23.2%
		Quintile 4	28.1%	26.9%	27.2%	27.0%	27.7%	28.2%	29.0%	30.4%	31.6%	31.6%
		Quintile 5	39.2%	38.7%	38.9%	39.0%	38.5%	39.3%	40.6%	40.5%	42.0%	42.2%

## J.9 Placed 18 year old applicants from Scotland by SIMD2012/2016 quintile: 4 days after A level results day

Placed 18 year old applicants: entry rate (indexed to 100 = Quintile 1)

Applicant Status SIMD2012/2016		2010	2011	2012	2013	2014	2015	2016	2017	2018	2019
Placed	Quintile 1	100	100	100	100	100	100	100	100	100	100
	Quintile 2	183	175	162	161	155	169	160	151	143	134
	Quintile 3	268	246	234	224	208	224	202	196	192	178
	Quintile 4	351	331	309	286	264	279	257	253	246	242
	Quintile 5	490	476	442	413	367	389	359	337	328	323