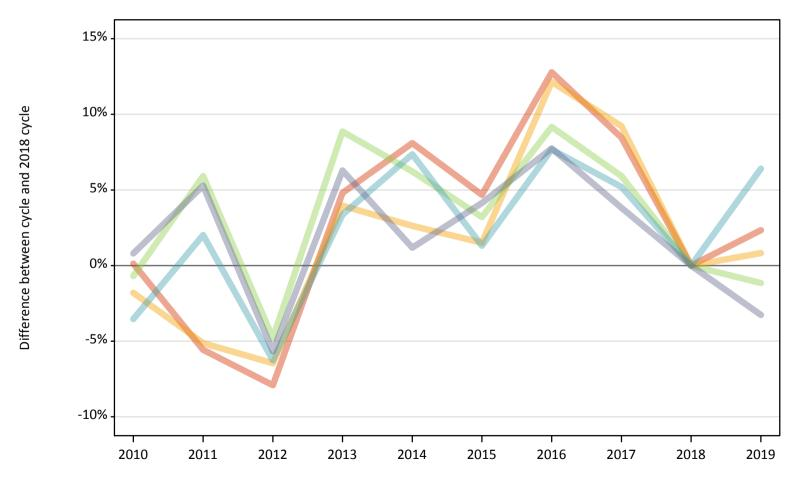
# **Daily Clearing Analysis: NIMDM2017**



#### Analysis at 00:05 on Tuesday 20 August 2019 (5 days after A level results day)

**J.1 Placed applicants from Northern Ireland by NIMDM2017 quintile: 5 days after A level results day** Placed applicants: change relative to 2018 cycle totals





Note: The percentage change is not plotted in the above chart for groups with fewer than 30 placed applicants in any one cycle.

#### J.2 Placed applicants from Northern Ireland by NIMDM2017 quintile: 5 days after A level results day

Applicant Status NIMDM2017		2010	2011	2012	2013	2014	2015	2016	2017	2018	2019
Placed	Quintile 1	1,670	1,570	1,540	1,750	1,800	1,750	1,880	1,810	1,670	1,710
	Quintile 2	2,280	2,200	2,170	2,410	2,380	2,360	2,600	2,540	2,320	2,340
	Quintile 3	2,570	2,740	2,460	2,820	2,750	2,670	2,820	2,740	2,590	2,560
	Quintile 4	2,730	2,890	2,650	2,920	3,040	2,870	3,050	2,980	2,830	3,010
	Quintile 5	2,900	3,030	2,710	3,060	2,910	3,000	3,100	2,990	2,880	2,780

#### J.3 Placed applicants from Northern Ireland by NIMDM2017 quintile: 5 days after A level results day

Placed applicants: change relative to 2018 cycle totals

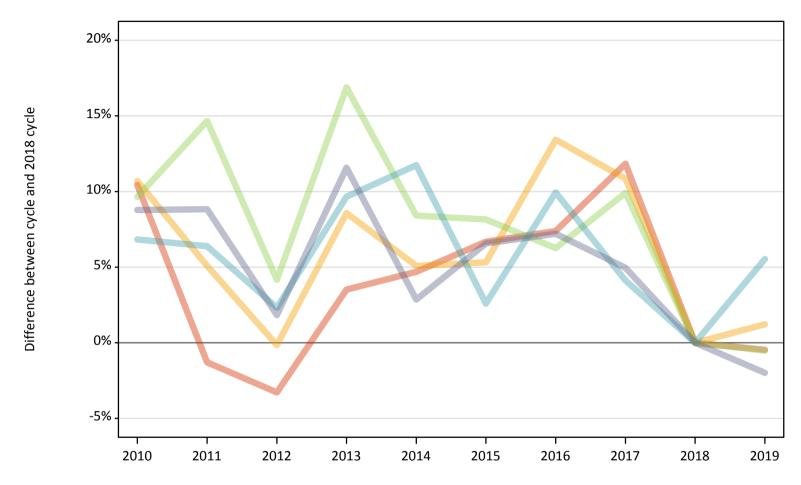
Applicant Status NIMDM2017		2010	2011	2012	2013	2014	2015	2016	2017	2018	2019
Placed	Quintile 1	0%	-6%	-8%	5%	8%	5%	13%	8%	0%	2%
	Quintile 2	-2%	-5%	-6%	4%	3%	2%	12%	9%	0%	1%
	Quintile 3	-1%	6%	-5%	9%	6%	3%	9%	6%	0%	-1%
	Quintile 4	-4%	2%	-6%	3%	7%	1%	8%	5%	0%	6%
	Quintile 5	1%	5%	-6%	6%	1%	4%	8%	4%	0%	-3%

Note: The percentage change is not recorded in the above table for groups with fewer than 10 placed applicants in that cycle or in the 2018 cycle.

#### J.4 Placed 18 year old applicants from Northern Ireland by NIMDM2017 quintile: 5 days after A level results day

Placed 18 year old applicants: change relative to 2018 cycle totals





Note: The percentage change is not plotted in the above chart for groups with fewer than 30 placed applicants in any one cycle.

#### J.5 Placed 18 year old applicants from Northern Ireland by NIMDM2017 quintile: 5 days after A level results day

Applicant Status NIMDM2017		2010	2011	2012	2013	2014	2015	2016	2017	2018	2019
Placed	Quintile 1	940	840	830	880	890	910	920	950	850	850
	Quintile 2	1,460	1,390	1,320	1,430	1,390	1,390	1,500	1,460	1,320	1,330
	Quintile 3	1,680	1,760	1,600	1,790	1,660	1,660	1,630	1,690	1,530	1,530
	Quintile 4	1,890	1,880	1,810	1,940	1,980	1,820	1,950	1,840	1,770	1,870
	Quintile 5	2,020	2,020	1,890	2,070	1,910	1,980	1,990	1,950	1,860	1,820

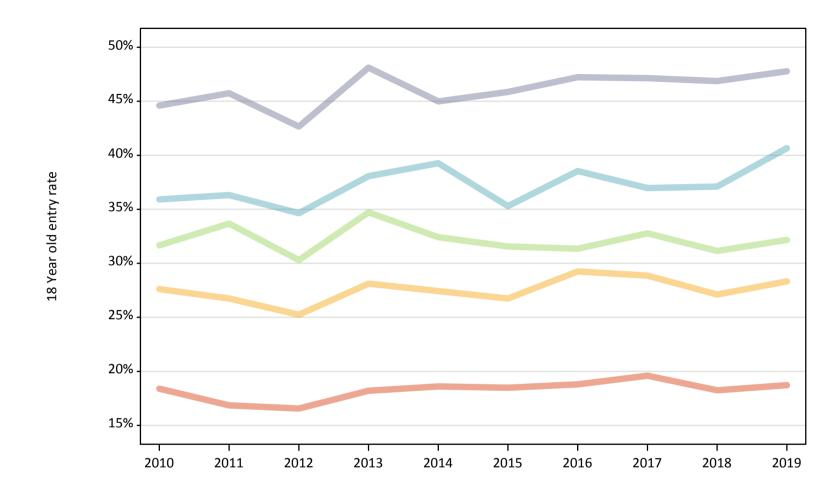
## J.6 Placed 18 year old applicants from Northern Ireland by NIMDM2017 quintile: 5 days after A level results day

Placed 18 year old applicants: change relative to 2018 cycle totals

Applicant Status NIMDM2017		2010	2011	2012	2013	2014	2015	2016	2017	2018	2019	
Place	ed	Quintile 1	10%	-1%	-3%	4%	5%	7%	7%	12%	0%	-0%
		Quintile 2	11%	5%	-0%	9%	5%	5%	13%	11%	0%	1%
		Quintile 3	10%	15%	4%	17%	8%	8%	6%	10%	0%	-1%
		Quintile 4	7%	6%	2%	10%	12%	3%	10%	4%	0%	6%
		Quintile 5	9%	9%	2%	12%	3%	7%	7%	5%	0%	-2%

Note: The percentage change is not recorded in the above table for groups with fewer than 10 placed applicants in that cycle or in the 2018 cycle.





### J.8 Placed 18 year old applicants from Northern Ireland by NIMDM2017 quintile: 5 days after A level results day

Placed 18 year old applicants: entry rate

Applicant Status NIMDM2017		2010	2011	2012	2013	2014	2015	2016	2017	2018	2019
Placed	Quintile 1	18.4%	16.9%	16.6%	18.2%	18.6%	18.5%	18.8%	19.6%	18.3%	18.7%
	Quintile 2	27.6%	26.7%	25.3%	28.1%	27.4%	26.7%	29.3%	28.9%	27.1%	28.3%
	Quintile 3	31.7%	33.7%	30.3%	34.7%	32.4%	31.6%	31.4%	32.8%	31.1%	32.2%
	Quintile 4	35.9%	36.3%	34.6%	38.1%	39.3%	35.3%	38.5%	37.0%	37.1%	40.7%
	Quintile 5	44.6%	45.8%	42.7%	48.1%	45.0%	45.9%	47.2%	47.1%	46.9%	47.8%

#### J.9 Placed 18 year old applicants from Northern Ireland by NIMDM2017 quintile: 5 days after A level results day

Placed 18 year old applicants: entry rate (indexed to 100 = Quintile 1)

Applicant Status NIMDM2017		2010	2011	2012	2013	2014	2015	2016	2017	2018	2019
Placed	Quintile 1	100	100	100	100	100	100	100	100	100	100
	Quintile 2	150	159	152	154	147	145	156	147	149	151
	Quintile 3	172	200	183	191	174	171	167	167	171	172
	Quintile 4	195	215	209	209	211	191	205	189	203	217
	Quintile 5	243	271	258	264	242	248	251	241	257	255