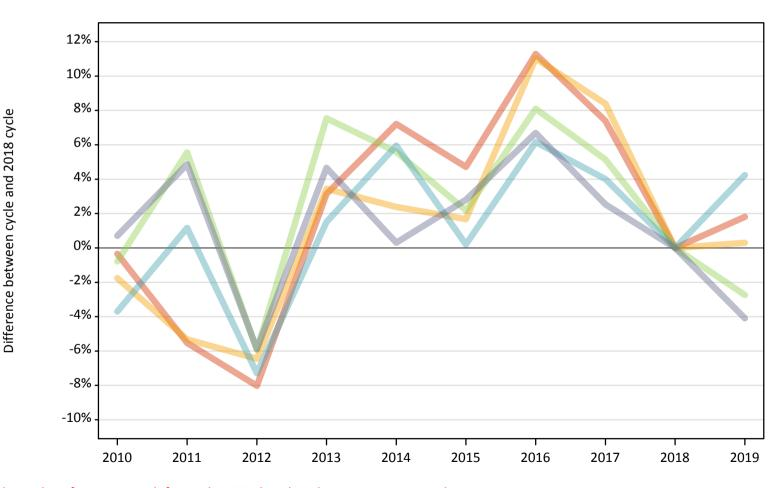
Daily Clearing Analysis: NIMDM2017



Analysis at 00:05 on Wednesday 21 August 2019 (6 days after A level results day)

J.1 Placed applicants from Northern Ireland by NIMDM2017 quintile: 6 days after A level results day Placed applicants: change relative to 2018 cycle totals





Note: The percentage change is not plotted in the above chart for groups with fewer than 30 placed applicants in any one cycle.

J.2 Placed applicants from Northern Ireland by NIMDM2017 quintile: 6 days after A level results day

Applicant Status NIMDM2017		2010	2011	2012	2013	2014	2015	2016	2017	2018	2019
Placed	Quintile 1	1,710	1,620	1,580	1,770	1,840	1,800	1,910	1,850	1,720	1,750
	Quintile 2	2,340	2,260	2,230	2,470	2,440	2,430	2,650	2,590	2,390	2,390
	Quintile 3	2,650	2,810	2,510	2,870	2,820	2,720	2,880	2,800	2,670	2,590
	Quintile 4	2,810	2,960	2,710	2,970	3,100	2,930	3,100	3,040	2,920	3,050
	Quintile 5	2,980	3,100	2,790	3,100	2,970	3,040	3,160	3,040	2,960	2,840

J.3 Placed applicants from Northern Ireland by NIMDM2017 quintile: 6 days after A level results day

Placed applicants: change relative to 2018 cycle totals

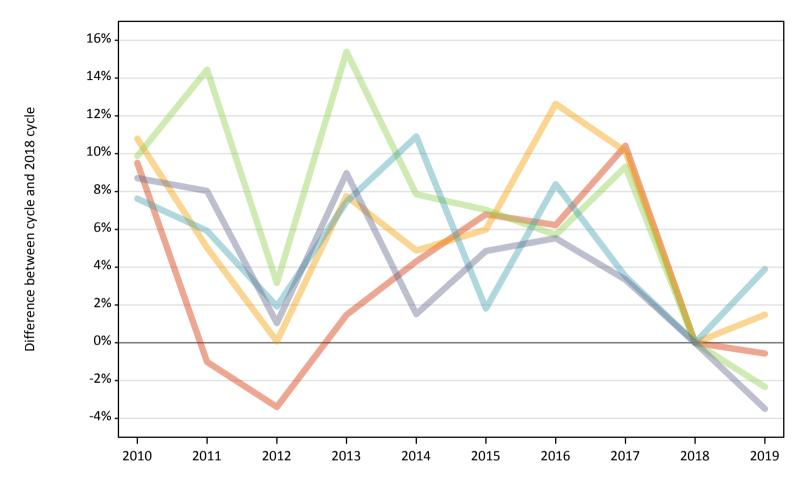
Applicant Status NIMDM2017		2010	2011	2012	2013	2014	2015	2016	2017	2018	2019
Placed	Quintile 1	-0%	-6%	-8%	3%	7%	5%	11%	7%	0%	2%
	Quintile 2	-2%	-5%	-6%	3%	2%	2%	11%	8%	0%	0%
	Quintile 3	-1%	6%	-6%	8%	6%	2%	8%	5%	0%	-3%
	Quintile 4	-4%	1%	-7%	2%	6%	0%	6%	4%	0%	4%
	Quintile 5	1%	5%	-6%	5%	0%	3%	7%	3%	0%	-4%

Note: The percentage change is not recorded in the above table for groups with fewer than 10 placed applicants in that cycle or in the 2018 cycle.

J.4 Placed 18 year old applicants from Northern Ireland by NIMDM2017 quintile: 6 days after A level results day

Placed 18 year old applicants: change relative to 2018 cycle totals





Note: The percentage change is not plotted in the above chart for groups with fewer than 30 placed applicants in any one cycle.

J.5 Placed 18 year old applicants from Northern Ireland by NIMDM2017 quintile: 6 days after A level results day

Applicant Status NIMDM2017		2010	2011	2012	2013	2014	2015	2016	2017	2018	2019
Placed	Quintile 1	970	870	850	900	920	940	940	980	880	880
	Quintile 2	1,500	1,420	1,350	1,460	1,420	1,430	1,520	1,490	1,350	1,370
	Quintile 3	1,740	1,810	1,630	1,820	1,700	1,690	1,670	1,730	1,580	1,540
	Quintile 4	1,960	1,930	1,860	1,960	2,020	1,860	1,980	1,890	1,820	1,900
	Quintile 5	2,080	2,070	1,940	2,090	1,950	2,010	2,020	1,980	1,920	1,850

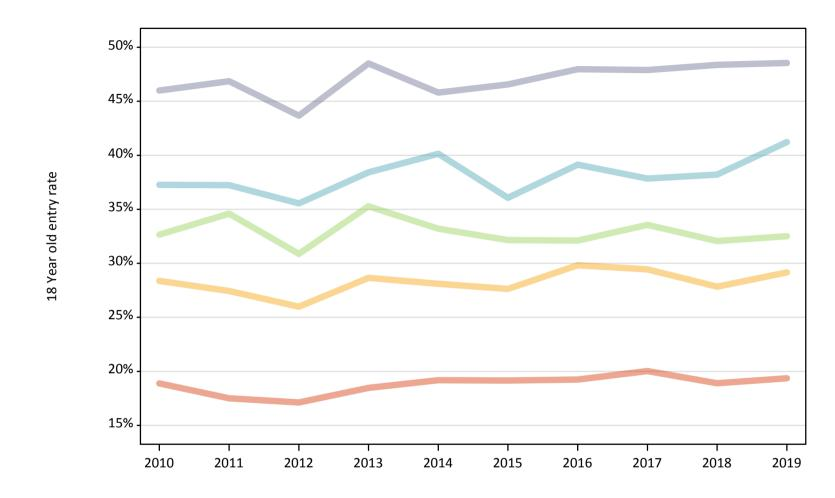
J.6 Placed 18 year old applicants from Northern Ireland by NIMDM2017 quintile: 6 days after A level results day

Placed 18 year old applicants: change relative to 2018 cycle totals

Applicant Status NIMDM2017		2010	2011	2012	2013	2014	2015	2016	2017	2018	2019	
	Placed	Quintile 1	10%	-1%	-3%	1%	4%	7%	6%	10%	0%	-1%
		Quintile 2	11%	5%	0%	8%	5%	6%	13%	10%	0%	1%
		Quintile 3	10%	14%	3%	15%	8%	7%	6%	9%	0%	-2%
		Quintile 4	8%	6%	2%	7%	11%	2%	8%	4%	0%	4%
		Quintile 5	9%	8%	1%	9%	2%	5%	6%	3%	0%	-3%

Note: The percentage change is not recorded in the above table for groups with fewer than 10 placed applicants in that cycle or in the 2018 cycle.





J.8 Placed 18 year old applicants from Northern Ireland by NIMDM2017 quintile: 6 days after A level results day

Placed 18 year old applicants: entry rate

Applicant Status NIMDM2017		2010	2011	2012	2013	2014	2015	2016	2017	2018	2019
Placed	Quintile 1	18.9%	17.5%	17.1%	18.5%	19.2%	19.2%	19.2%	20.0%	18.9%	19.4%
	Quintile 2	28.4%	27.4%	26.0%	28.7%	28.1%	27.6%	29.8%	29.4%	27.8%	29.2%
	Quintile 3	32.7%	34.6%	30.9%	35.3%	33.2%	32.1%	32.1%	33.6%	32.1%	32.5%
	Quintile 4	37.3%	37.2%	35.5%	38.4%	40.1%	36.1%	39.1%	37.8%	38.2%	41.2%
	Quintile 5	46.0%	46.9%	43.7%	48.5%	45.8%	46.6%	48.0%	47.9%	48.4%	48.5%

J.9 Placed 18 year old applicants from Northern Ireland by NIMDM2017 quintile: 6 days after A level results day

Placed 18 year old applicants: entry rate (indexed to 100 = Quintile 1)

Applicant Status NIMDM2017		2010	2011	2012	2013	2014	2015	2016	2017	2018	2019
Placed	Quintile 1	100	100	100	100	100	100	100	100	100	100
	Quintile 2	150	157	152	155	147	144	155	147	147	151
	Quintile 3	173	198	180	191	173	168	167	168	170	168
	Quintile 4	197	213	208	208	209	188	203	189	202	213
	Quintile 5	244	268	255	263	239	243	249	239	256	251