# **Daily Clearing Analysis: WIMD2014**

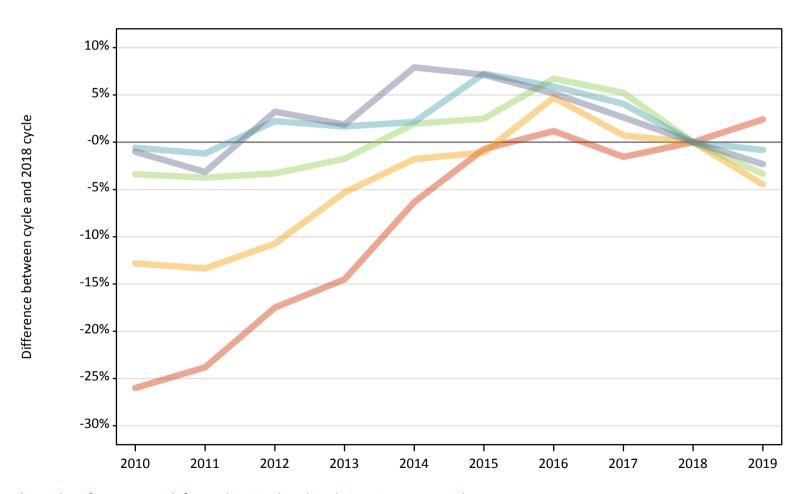


# Analysis at 00:05 on Wednesday 21 August 2019 (6 days after A level results day)

J.1 Placed applicants from Wales by WIMD2014 quintile: 6 days after A level results day

Placed applicants: change relative to 2018 cycle totals





Note: The percentage change is not plotted in the above chart for groups with fewer than 30 placed applicants in any one cycle.

#### J.2 Placed applicants from Wales by WIMD2014 quintile: 6 days after A level results day

Applicant Status WIMD2014		2010	2011	2012	2013	2014	2015	2016	2017	2018	2019
Placed	Quintile 1	1,960	2,020	2,190	2,270	2,490	2,630	2,680	2,610	2,650	2,720
	Quintile 2	2,670	2,660	2,740	2,900	3,010	3,030	3,210	3,090	3,070	2,930
	Quintile 3	3,400	3,390	3,410	3,460	3,590	3,610	3,760	3,710	3,520	3,410
	Quintile 4	3,750	3,730	3,860	3,840	3,850	4,050	4,000	3,930	3,770	3,740
	Quintile 5	4,700	4,600	4,900	4,840	5,120	5,090	4,990	4,870	4,750	4,640

# J.3 Placed applicants from Wales by WIMD2014 quintile: 6 days after A level results day


Placed applicants: change relative to 2018 cycle totals

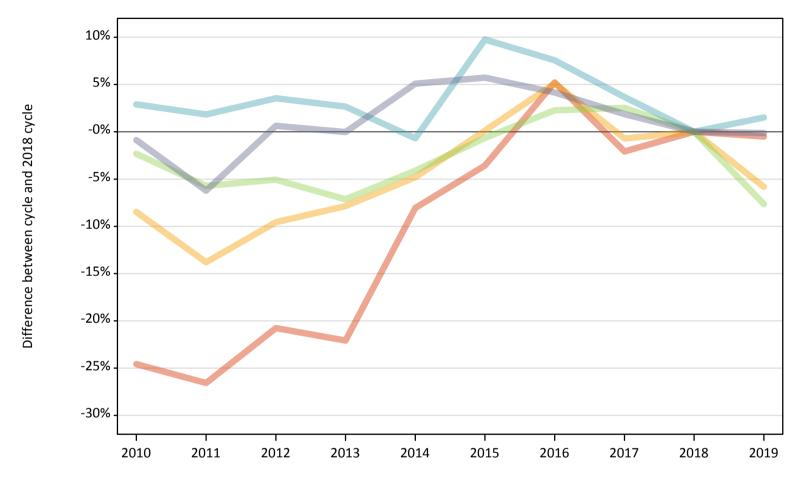
	Applicant Status WIMD2014		2010	2011	2012	2013	2014	2015	2016	2017	2018	2019
Placed		Quintile 1	-26%	-24%	-17%	-15%	-6%	-1%	1%	-2%	0%	2%
		Quintile 2	-13%	-13%	-11%	-5%	-2%	-1%	5%	1%	0%	-4%
		Quintile 3	-3%	-4%	-3%	-2%	2%	2%	7%	5%	0%	-3%
		Quintile 4	-1%	-1%	2%	2%	2%	7%	6%	4%	0%	-1%
		Quintile 5	-1%	-3%	3%	2%	8%	7%	5%	3%	0%	-2%

Note: The percentage change is not recorded in the above table for groups with fewer than 10 placed applicants in that cycle or in the 2018 cycle.

#### J.4 Placed 18 year old applicants from Wales by WIMD2014 quintile: 6 days after A level results day

Placed 18 year old applicants: change relative to 2018 cycle totals





Note: The percentage change is not plotted in the above chart for groups with fewer than 30 placed applicants in any one cycle.

#### J.5 Placed 18 year old applicants from Wales by WIMD2014 quintile: 6 days after A level results day

Α	Applicant Status WIMD2014		2010	2011	2012	2013	2014	2015	2016	2017	2018	2019
Pl	aced	Quintile 1	910	880	950	940	1,110	1,160	1,270	1,180	1,200	1,200
		Quintile 2	1,450	1,360	1,430	1,460	1,500	1,580	1,660	1,570	1,580	1,490
		Quintile 3	1,930	1,860	1,870	1,830	1,890	1,960	2,020	2,020	1,970	1,820
		Quintile 4	2,230	2,210	2,250	2,230	2,160	2,380	2,330	2,250	2,170	2,200
		Quintile 5	2,980	2,810	3,020	3,000	3,150	3,170	3,130	3,060	3,000	3,000

# J.6 Placed 18 year old applicants from Wales by WIMD2014 quintile: 6 days after A level results day

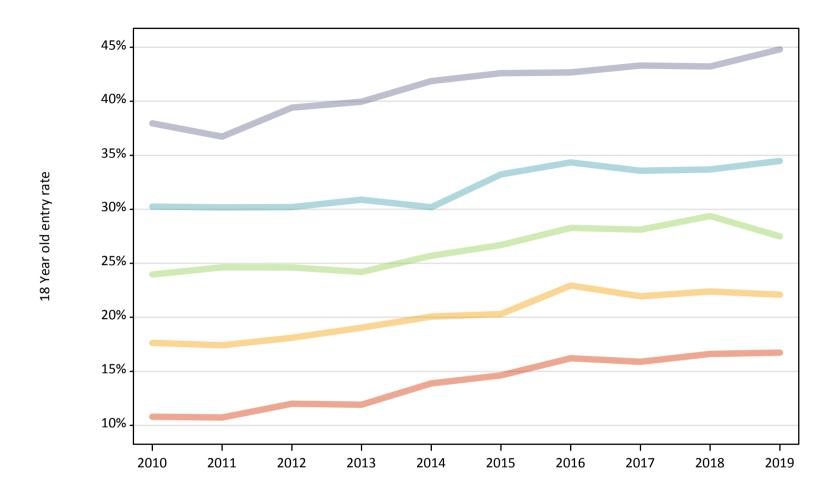
Placed 18 year old applicants: change relative to 2018 cycle totals

Applicant Status WIMD2014		2010	2011	2012	2013	2014	2015	2016	2017	2018	2019	
	Placed	Quintile 1	-25%	-27%	-21%	-22%	-8%	-4%	5%	-2%	0%	-0%
		Quintile 2	-8%	-14%	-10%	-8%	-5%	0%	5%	-1%	0%	-6%
		Quintile 3	-2%	-6%	-5%	-7%	-4%	-1%	2%	3%	0%	-8%
		Quintile 4	3%	2%	4%	3%	-1%	10%	8%	4%	0%	2%
		Quintile 5	-1%	-6%	1%	-0%	5%	6%	4%	2%	0%	-0%

Note: The percentage change is not recorded in the above table for groups with fewer than 10 placed applicants in that cycle or in the 2018 cycle.

Placed 18 year old applicants: entry rate





# J.8 Placed 18 year old applicants from Wales by WIMD2014 quintile: 6 days after A level results day

Placed 18 year old applicants: entry rate

Applicant Status WIMD2014		2010	2011	2012	2013	2014	2015	2016	2017	2018	2019
Placed	Quintile 1	10.8%	10.7%	12.0%	11.9%	13.9%	14.6%	16.2%	15.9%	16.6%	16.7%
	Quintile 2	17.6%	17.4%	18.1%	19.0%	20.1%	20.3%	22.9%	22.0%	22.4%	22.1%
	Quintile 3	24.0%	24.6%	24.6%	24.2%	25.7%	26.7%	28.3%	28.1%	29.4%	27.5%
	Quintile 4	30.3%	30.2%	30.2%	30.9%	30.2%	33.2%	34.3%	33.6%	33.7%	34.5%
	Quintile 5	38.0%	36.7%	39.4%	40.0%	41.9%	42.6%	42.7%	43.3%	43.2%	44.8%

# J.9 Placed 18 year old applicants from Wales by WIMD2014 quintile: 6 days after A level results day

Placed 18 year old applicants: entry rate (indexed to 100 = Quintile 1)

Applicant Status WIMD2014		2010	2011	2012	2013	2014	2015	2016	2017	2018	2019
Placed	Quintile 1	100	100	100	100	100	100	100	100	100	100
	Quintile 2	163	162	151	160	144	139	141	138	135	132
	Quintile 3	222	230	205	203	185	182	174	177	177	164
	Quintile 4	280	281	252	259	217	227	212	211	203	206
	Quintile 5	351	342	329	335	302	291	263	273	260	268