Daily Clearing Analysis: WIMD2014

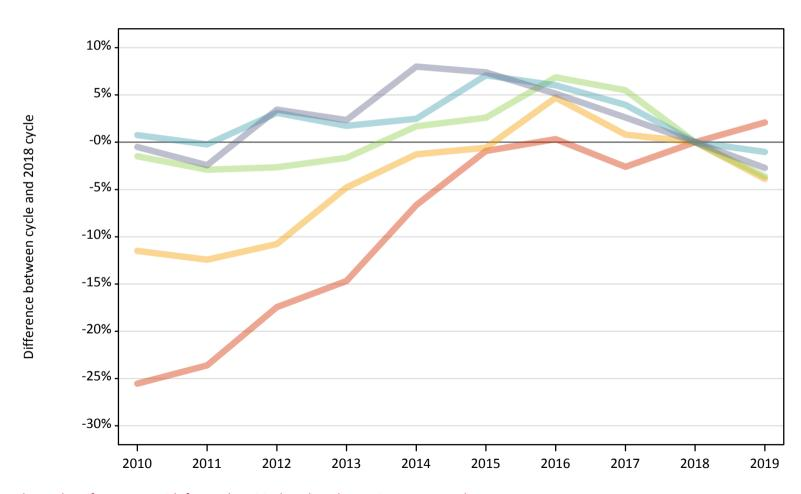


Analysis at 00:05 on Friday 23 August 2019 (8 days after A level results day)

J.1 Placed applicants from Wales by WIMD2014 quintile: 8 days after A level results day

Placed applicants: change relative to 2018 cycle totals





Note: The percentage change is not plotted in the above chart for groups with fewer than 30 placed applicants in any one cycle.

J.2 Placed applicants from Wales by WIMD2014 quintile: 8 days after A level results day

Applicant Status WIMD2014		2010	2011	2012	2013	2014	2015	2016	2017	2018	2019
Placed	Quintile 1	2,030	2,080	2,250	2,320	2,540	2,700	2,730	2,650	2,720	2,780
	Quintile 2	2,750	2,730	2,780	2,960	3,070	3,090	3,260	3,140	3,110	2,990
	Quintile 3	3,520	3,470	3,480	3,510	3,630	3,660	3,820	3,770	3,570	3,440
	Quintile 4	3,850	3,810	3,940	3,890	3,920	4,090	4,050	3,970	3,820	3,780
	Quintile 5	4,780	4,690	4,970	4,920	5,190	5,160	5,050	4,930	4,810	4,680

J.3 Placed applicants from Wales by WIMD2014 quintile: 8 days after A level results day

Placed applicants: change relative to 2018 cycle totals

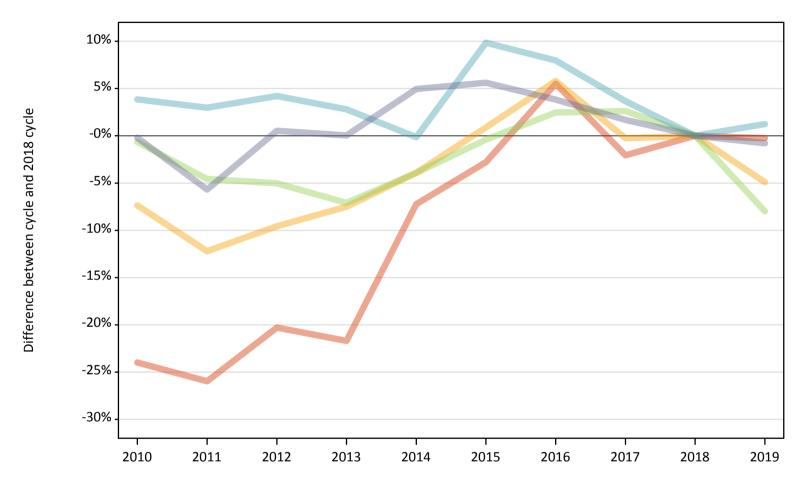
Applicant Status WIMD2014		2010	2011	2012	2013	2014	2015	2016	2017	2018	2019	
Pl	aced	Quintile 1	-26%	-24%	-17%	-15%	-7%	-1%	0%	-3%	0%	2%
		Quintile 2	-12%	-12%	-11%	-5%	-1%	-1%	5%	1%	0%	-4%
		Quintile 3	-1%	-3%	-3%	-2%	2%	3%	7%	5%	0%	-4%
		Quintile 4	1%	-0%	3%	2%	2%	7%	6%	4%	0%	-1%
		Quintile 5	-0%	-2%	3%	2%	8%	7%	5%	3%	0%	-3%

Note: The percentage change is not recorded in the above table for groups with fewer than 10 placed applicants in that cycle or in the 2018 cycle.

J.4 Placed 18 year old applicants from Wales by WIMD2014 quintile: 8 days after A level results day

Placed 18 year old applicants: change relative to 2018 cycle totals





Note: The percentage change is not plotted in the above chart for groups with fewer than 30 placed applicants in any one cycle.

J.5 Placed 18 year old applicants from Wales by WIMD2014 quintile: 8 days after A level results day

Applicant Status WIMD2014		2010	2011	2012	2013	2014	2015	2016	2017	2018	2019
Placed	Quintile 1	930	900	970	950	1,130	1,180	1,280	1,190	1,220	1,210
	Quintile 2	1,470	1,390	1,440	1,470	1,530	1,600	1,680	1,580	1,590	1,510
	Quintile 3	1,980	1,900	1,890	1,850	1,910	1,980	2,040	2,040	1,990	1,830
	Quintile 4	2,270	2,250	2,280	2,240	2,180	2,400	2,360	2,260	2,180	2,210
	Quintile 5	3,020	2,860	3,040	3,030	3,180	3,200	3,140	3,080	3,030	3,000

J.6 Placed 18 year old applicants from Wales by WIMD2014 quintile: 8 days after A level results day

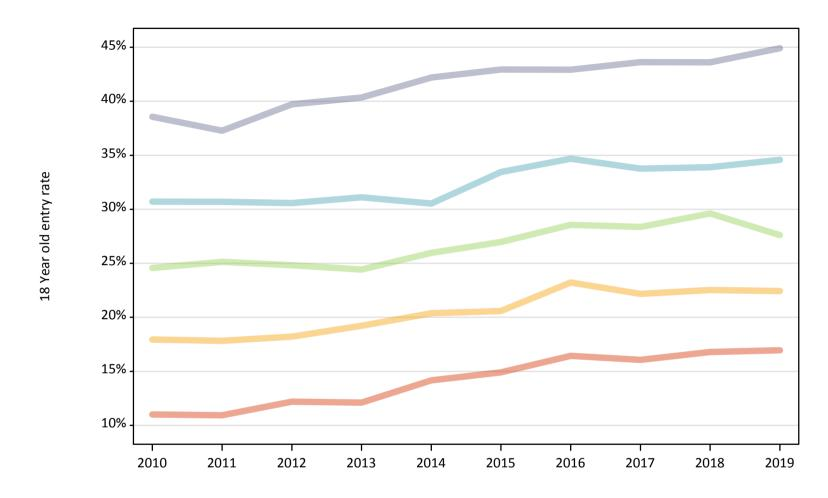
Placed 18 year old applicants: change relative to 2018 cycle totals

A	Applicant Status WIMD2014		2010	2011	2012	2013	2014	2015	2016	2017	2018	2019
P	laced	Quintile 1	-24%	-26%	-20%	-22%	-7%	-3%	6%	-2%	0%	-0%
		Quintile 2	-7%	-12%	-10%	-7%	-4%	1%	6%	-0%	0%	-5%
		Quintile 3	-1%	-5%	-5%	-7%	-4%	-0%	2%	3%	0%	-8%
		Quintile 4	4%	3%	4%	3%	-0%	10%	8%	4%	0%	1%
		Quintile 5	-0%	-6%	1%	0%	5%	6%	4%	2%	0%	-1%

Note: The percentage change is not recorded in the above table for groups with fewer than 10 placed applicants in that cycle or in the 2018 cycle.

Placed 18 year old applicants: entry rate





J.8 Placed 18 year old applicants from Wales by WIMD2014 quintile: 8 days after A level results day

Placed 18 year old applicants: entry rate

Applicant Status WIMD2014		2010	2011	2012	2013	2014	2015	2016	2017	2018	2019
Placed	Quintile 1	11.0%	10.9%	12.2%	12.1%	14.2%	14.9%	16.4%	16.1%	16.8%	16.9%
	Quintile 2	18.0%	17.8%	18.2%	19.2%	20.4%	20.6%	23.2%	22.2%	22.5%	22.4%
	Quintile 3	24.6%	25.1%	24.8%	24.4%	26.0%	27.0%	28.6%	28.4%	29.6%	27.6%
	Quintile 4	30.7%	30.7%	30.6%	31.1%	30.5%	33.5%	34.7%	33.8%	33.9%	34.6%
	Quintile 5	38.6%	37.3%	39.7%	40.3%	42.2%	42.9%	42.9%	43.6%	43.6%	44.9%

J.9 Placed 18 year old applicants from Wales by WIMD2014 quintile: 8 days after A level results day

Placed 18 year old applicants: entry rate (indexed to 100 = Quintile 1)

Applicant Status WIMD2014		2010	2011	2012	2013	2014	2015	2016	2017	2018	2019
Placed	Quintile 1	100	100	100	100	100	100	100	100	100	100
	Quintile 2	163	163	149	159	144	138	141	138	134	132
	Quintile 3	223	230	204	202	183	181	174	177	176	163
	Quintile 4	279	281	251	257	216	224	211	210	202	204
	Quintile 5	350	341	326	333	298	288	261	272	260	265