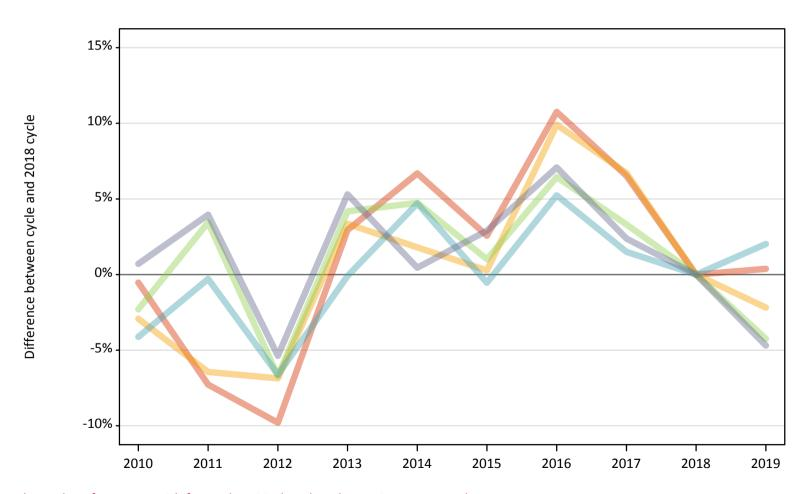
Daily Clearing Analysis: NIMDM2017



Analysis at 00:05 on Tuesday 27 August 2019 (12 days after A level results day)

J.1 Placed applicants from Northern Ireland by NIMDM2017 quintile: 12 days after A level results day Placed applicants: change relative to 2018 cycle totals





Note: The percentage change is not plotted in the above chart for groups with fewer than 30 placed applicants in any one cycle.

J.2 Placed applicants from Northern Ireland by NIMDM2017 quintile: 12 days after A level results day

Applicant Status NIMDM2017		2010	2011	2012	2013	2014	2015	2016	2017	2018	2019
Placed	Quintile 1	1,860	1,730	1,690	1,920	1,990	1,920	2,070	1,990	1,870	1,880
	Quintile 2	2,490	2,400	2,390	2,650	2,610	2,570	2,820	2,740	2,560	2,510
	Quintile 3	2,810	2,970	2,680	2,990	3,010	2,900	3,060	2,970	2,870	2,750
	Quintile 4	3,000	3,120	2,920	3,130	3,280	3,110	3,290	3,180	3,130	3,190
	Quintile 5	3,130	3,230	2,940	3,270	3,120	3,200	3,330	3,180	3,110	2,960

J.3 Placed applicants from Northern Ireland by NIMDM2017 quintile: 12 days after A level results day

Placed applicants: change relative to 2018 cycle totals

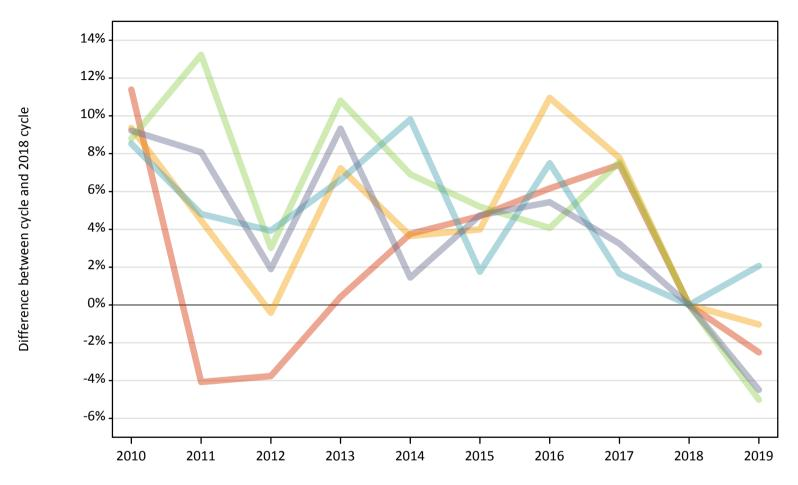
Ар	Applicant Status NIMDM2017		2010	2011	2012	2013	2014	2015	2016	2017	2018	2019
Pla	laced Quintile 1		-1%	-7%	-10%	3%	7%	3%	11%	7%	0%	0%
		Quintile 2	-3%	-6%	-7%	3%	2%	0%	10%	7%	0%	-2%
		Quintile 3	-2%	3%	-7%	4%	5%	1%	6%	3%	0%	-4%
		Quintile 4	-4%	-0%	-7%	-0%	5%	-1%	5%	2%	0%	2%
		Quintile 5	1%	4%	-5%	5%	0%	3%	7%	2%	0%	-5%

Note: The percentage change is not recorded in the above table for groups with fewer than 10 placed applicants in that cycle or in the 2018 cycle.

J.4 Placed 18 year old applicants from Northern Ireland by NIMDM2017 quintile: 12 days after A level results day

Placed 18 year old applicants: change relative to 2018 cycle totals





Note: The percentage change is not plotted in the above chart for groups with fewer than 30 placed applicants in any one cycle.

J.5 Placed 18 year old applicants from Northern Ireland by NIMDM2017 quintile: 12 days after A level results day

Applicant Status NIMDM2017		2010	2011	2012	2013	2014	2015	2016	2017	2018	2019
Placed	Quintile 1	1,070	920	920	960	990	1,000	1,020	1,030	960	930
	Quintile 2	1,590	1,520	1,450	1,560	1,510	1,510	1,610	1,570	1,450	1,440
	Quintile 3	1,840	1,920	1,740	1,880	1,810	1,780	1,760	1,820	1,690	1,610
	Quintile 4	2,100	2,030	2,010	2,060	2,130	1,970	2,080	1,970	1,940	1,980
	Quintile 5	2,190	2,170	2,040	2,190	2,030	2,100	2,110	2,070	2,010	1,920

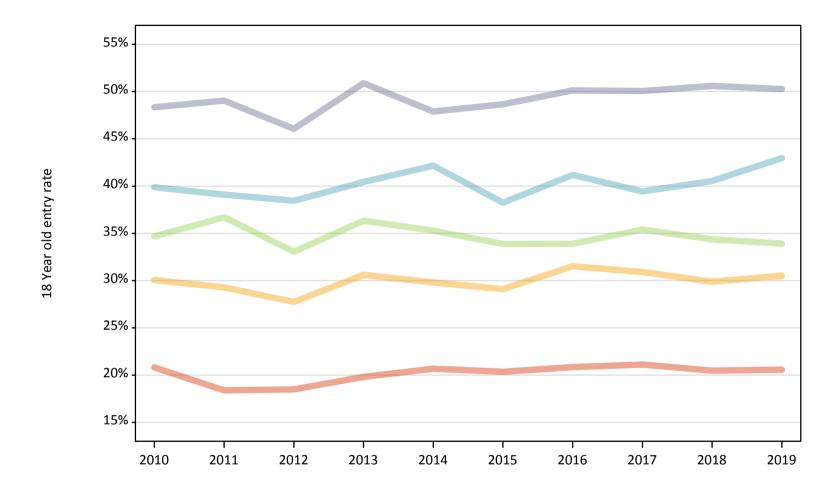
J.6 Placed 18 year old applicants from Northern Ireland by NIMDM2017 quintile: 12 days after A level results day Placed 18 year old applicants: change relative to 2018 cycle totals

Applicant Status NIMDM2017		2010	2011	2012	2013	2014	2015	2016	2017	2018	2019
Placed	Quintile 1	11%	-4%	-4%	0%	4%	5%	6%	7%	0%	-3%
	Quintile 2	9%	4%	-0%	7%	4%	4%	11%	8%	0%	-1%
	Quintile 3	9%	13%	3%	11%	7%	5%	4%	8%	0%	-5%
	Quintile 4	9%	5%	4%	7%	10%	2%	7%	2%	0%	2%
	Quintile 5	9%	8%	2%	9%	1%	5%	5%	3%	0%	-4%

Note: The percentage change is not recorded in the above table for groups with fewer than 10 placed applicants in that cycle or in the 2018 cycle.

Placed 18 year old applicants: entry rate





J.8 Placed 18 year old applicants from Northern Ireland by NIMDM2017 quintile: 12 days after A level results day

Placed 18 year old applicants: entry rate

Applicant Status NIMDM2017		2010	2011	2012	2013	2014	2015	2016	2017	2018	2019
Placed	Quintile 1	20.8%	18.4%	18.5%	19.8%	20.7%	20.4%	20.8%	21.1%	20.5%	20.6%
	Quintile 2	30.1%	29.3%	27.7%	30.6%	29.8%	29.1%	31.5%	30.9%	29.9%	30.5%
	Quintile 3	34.7%	36.7%	33.1%	36.3%	35.3%	33.9%	33.9%	35.4%	34.4%	33.9%
	Quintile 4	39.9%	39.1%	38.4%	40.4%	42.2%	38.2%	41.2%	39.4%	40.5%	43.0%
	Quintile 5	48.3%	49.0%	46.1%	50.9%	47.9%	48.6%	50.1%	50.1%	50.6%	50.3%

J.9 Placed 18 year old applicants from Northern Ireland by NIMDM2017 quintile: 12 days after A level results day

Placed 18 year old applicants: entry rate (indexed to 100 = Quintile 1)

А	Applicant Status NIMDM2017		2010	2011	2012	2013	2014	2015	2016	2017	2018	2019
Р	Placed Quintile 1		100	100	100	100	100	100	100	100	100	100
		Quintile 2	144	159	150	154	144	143	151	146	146	148
		Quintile 3	167	200	179	183	171	166	163	168	168	165
		Quintile 4	192	213	208	204	204	188	198	187	198	209
		Quintile 5	232	267	249	257	232	239	240	237	247	244