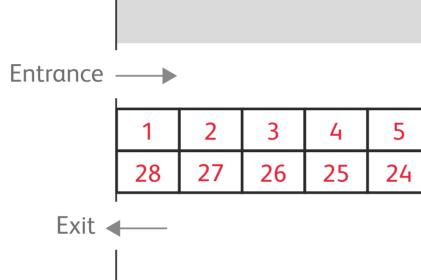
FORTH VALLEY EXHIBITORS 2019

University of Aberdeen	1					
Abertay University	2					
University of Dundee						
University of Edinburgh						
Edinburgh Napier University						
Forth Valley College Making Learning Work	6					
University of Glasgow	7					
Glasgow Caledonian University	8					
The Glasgow School of Art	9					
Heriot-Watt University	10					
University of the Highlands and Islands	11					
Imperial College London	12					
Queen Margaret University	13					
Robert Gordon University						
Royal Conservatoire of Scotland						
Scotland's Rural College (SRUC)	16					
SAE Institute UK						
University of St Andrews	18					
University of Stirling	19					
University of Strathclyde						
Ulster University	21					
University of the West of Scotland	22					
NON HE/FE INSTITUTIONS						
British Army	23					
Royal Air Force	24					
Royal Navy & Royal Marines						
SAAS	26					
Skills Development Scotland	27					
UCAS	28					

FORTH VALLEY FLOOR PLAN



SEMINAR PROGRAMME

Time	
10:00 – 10:30	
10:45 – 11:15	
11:30 – 12:00	
12:15 – 12:45	
13:00 – 13:30	
13:45 – 14:15	

KEEP YOUR TICKET HANDY



1

Tith

If you would like to receive **further** a particular exhibitor, you can **scan your** unique barcode at their stand.

1

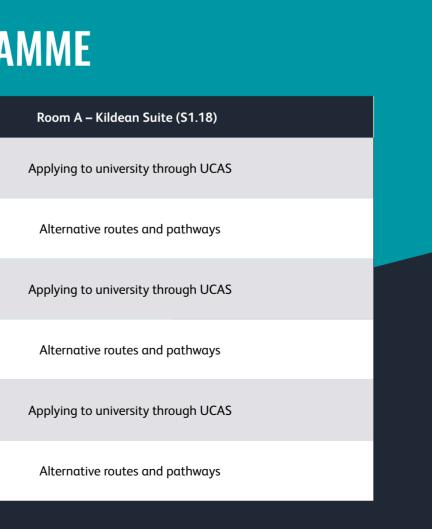
N

UC∧S

*Correct at the time of printing – see posters around the venue for up-to-date information

REFECTORY

6	7	8	9	10	11	12	13	14
23	22	21	20	19	18	17	16	15



FORTH VALLEY **HIGHER EDUCATION EXHIBITION**


FRIDAY 20 SEPTEMBER 2019



14

UC∕\S





DOs AND DON'Ts FOR PERSONAL STATEMENTS

DOs

- **Do** show you know your strengths and can outline your ideas clearly.
- **Do** be enthusiastic if you show you're interested in the course, it may help you get a place.
- **Do** expect to produce several drafts of your personal statement before being totally happy with it.
- Do ask people you trust for their feedback.

DON'Ts

- **Don't** exaggerate if you do, you may get caught out in an interview when asked to elaborate on an interesting achievement.
- **Don't** rely on a spellchecker, as it will not pick up everything proofread your statement as many times as possible.
- Don't leave it to the last minute your statement will seem rushed, and important information could be left out.
- **Don't** let spelling or grammatical errors spoil your statement.

Remember

You can write up to 4,000 characters of text to show why you'd make a great student.


FOR MORE INFORMATION, VISIT WWW.UCAS.COM/PERSONALSTATEMENT



APPRENTICESHIPS EARN WHILE YOU LEARN

Study a degree apprenticeship Start searching now -

ucas.com/apprenticeships-in-scotland



BAG YOURSELF AN IPAD!



Terms and conditions apply www.ucas.com/terms



VISITING TOP TIPS!



Be prepared – make the best use of your time and plan to visit the stands which are of most interest to you.



Study the seminar programme and arrive five minutes before the start.



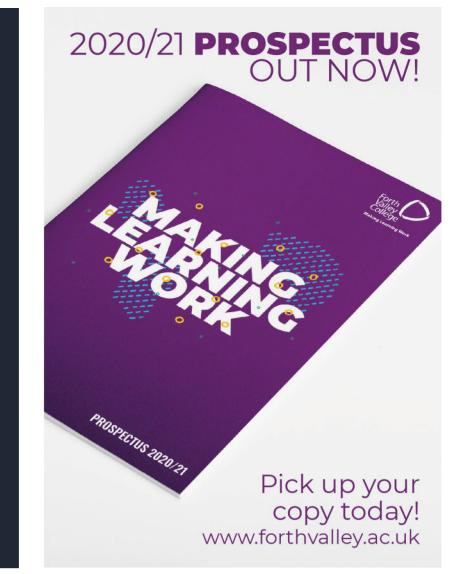
Get all the information about the universities and courses you're interested in - take information home to study at a later date.



Ask questions, lots of questions! The exhibitors are here to help you, make the most of them.



Most importantly **have fun!** There's a lot going on throughout the day, so get involved!



#UCAS2019 @UCAS_ONLINE



UCAS BLOGS

Understand uni life from real students' points of view by checking out our UCAS blogs:

www.ucas.com/connect/blogs

JOURNEY

You'll soon receive updates from UCAS, such as information on:

- > careers, gap years, apprenticeships, studying abroad, and going to uni
- subjects and options
- > how you can meet your career aspirations