Daily Clearing Analysis: WIMD2014

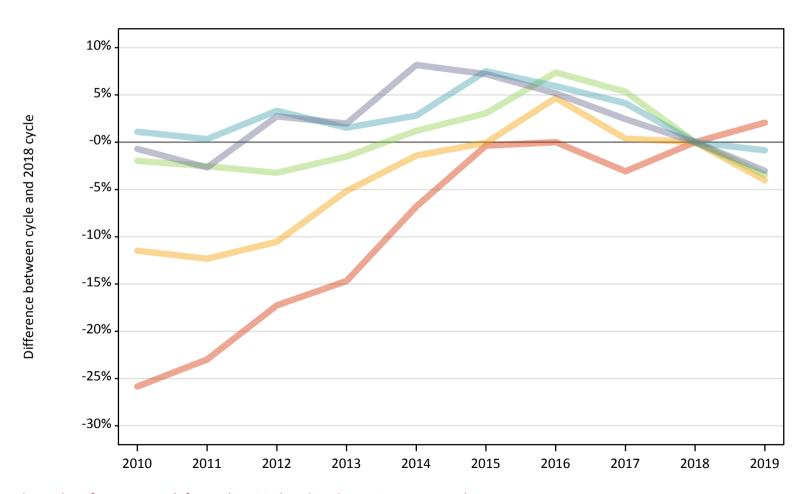


Analysis at 00:05 on Thursday 29 August 2019 (14 days after A level results day)

J.1 Placed applicants from Wales by WIMD2014 quintile: 14 days after A level results day

Placed applicants: change relative to 2018 cycle totals





Note: The percentage change is not plotted in the above chart for groups with fewer than 30 placed applicants in any one cycle.

J.2 Placed applicants from Wales by WIMD2014 quintile: 14 days after A level results day

Applicant Status WIMD2014		2010	2011	2012	2013	2014	2015	2016	2017	2018	2019
Placed	Quintile 1	2,070	2,150	2,310	2,380	2,600	2,780	2,790	2,710	2,790	2,850
	Quintile 2	2,810	2,790	2,840	3,020	3,130	3,180	3,330	3,190	3,180	3,050
	Quintile 3	3,560	3,540	3,520	3,580	3,680	3,740	3,900	3,830	3,630	3,510
	Quintile 4	3,920	3,890	4,000	3,930	3,980	4,160	4,100	4,030	3,870	3,840
	Quintile 5	4,830	4,740	5,000	4,960	5,270	5,220	5,120	4,990	4,870	4,720

J.3 Placed applicants from Wales by WIMD2014 quintile: 14 days after A level results day

Placed applicants: change relative to 2018 cycle totals

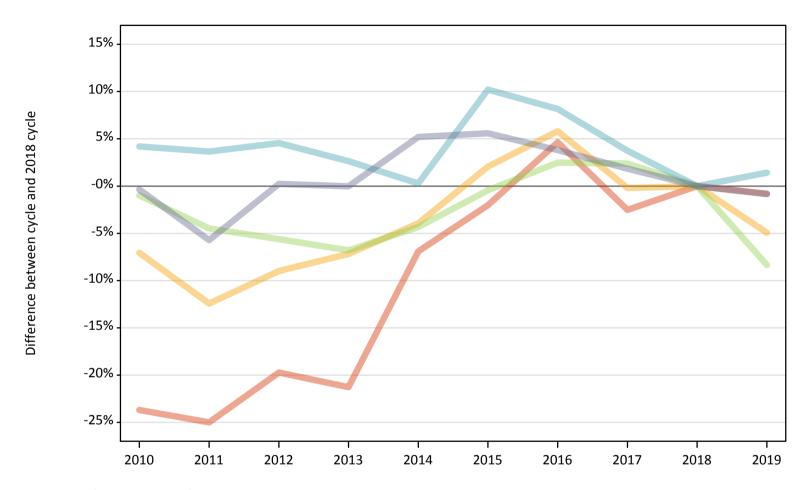
Applicant Status WIMD2014		2010	2011	2012	2013	2014	2015	2016	2017	2018	2019	
F	Placed	Quintile 1	-26%	-23%	-17%	-15%	-7%	-0%	0%	-3%	0%	2%
		Quintile 2	-11%	-12%	-11%	-5%	-1%	-0%	5%	0%	0%	-4%
		Quintile 3	-2%	-3%	-3%	-2%	1%	3%	7%	5%	0%	-3%
		Quintile 4	1%	0%	3%	2%	3%	8%	6%	4%	0%	-1%
		Quintile 5	-1%	-3%	3%	2%	8%	7%	5%	2%	0%	-3%

Note: The percentage change is not recorded in the above table for groups with fewer than 10 placed applicants in that cycle or in the 2018 cycle.

J.4 Placed 18 year old applicants from Wales by WIMD2014 quintile: 14 days after A level results day

Placed 18 year old applicants: change relative to 2018 cycle totals





Note: The percentage change is not plotted in the above chart for groups with fewer than 30 placed applicants in any one cycle.

J.5 Placed 18 year old applicants from Wales by WIMD2014 quintile: 14 days after A level results day

Applicant Status WIMD2014		2010	2011	2012	2013	2014	2015	2016	2017	2018	2019
Placed	Quintile 1	940	920	990	970	1,150	1,210	1,290	1,200	1,230	1,220
	Quintile 2	1,490	1,400	1,460	1,490	1,540	1,640	1,700	1,600	1,600	1,520
	Quintile 3	1,990	1,920	1,900	1,880	1,930	2,000	2,060	2,060	2,010	1,840
	Quintile 4	2,290	2,280	2,300	2,250	2,200	2,420	2,370	2,280	2,200	2,230
	Quintile 5	3,040	2,870	3,050	3,050	3,210	3,220	3,160	3,100	3,050	3,020

J.6 Placed 18 year old applicants from Wales by WIMD2014 quintile: 14 days after A level results day

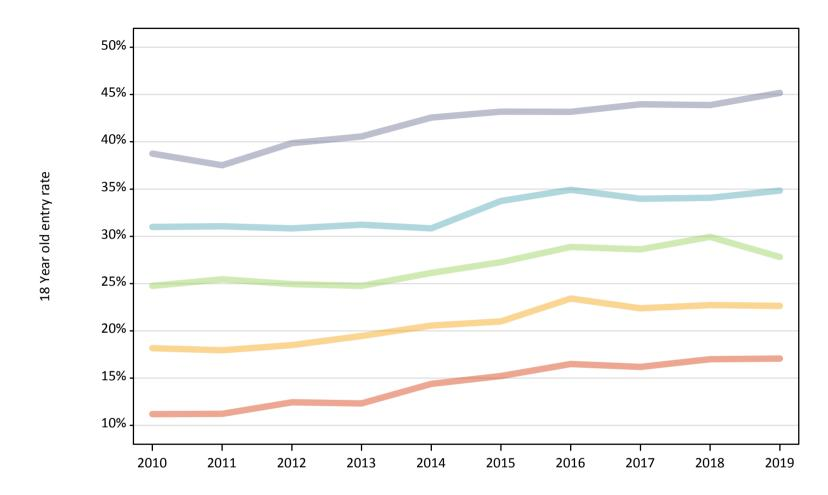
Placed 18 year old applicants: change relative to 2018 cycle totals

A	Applicant Status WIMD2014		2010	2011	2012	2013	2014	2015	2016	2017	2018	2019
F	Placed	Quintile 1	-24%	-25%	-20%	-21%	-7%	-2%	5%	-3%	0%	-1%
		Quintile 2	-7%	-12%	-9%	-7%	-4%	2%	6%	-0%	0%	-5%
		Quintile 3	-1%	-4%	-6%	-7%	-4%	-0%	2%	2%	0%	-8%
		Quintile 4	4%	4%	5%	3%	0%	10%	8%	4%	0%	1%
		Quintile 5	-0%	-6%	0%	-0%	5%	6%	4%	2%	0%	-1%

Note: The percentage change is not recorded in the above table for groups with fewer than 10 placed applicants in that cycle or in the 2018 cycle.

Placed 18 year old applicants: entry rate





J.8 Placed 18 year old applicants from Wales by WIMD2014 quintile: 14 days after A level results day

Placed 18 year old applicants: entry rate

Applicant Status WIMD2014		2010	2011	2012	2013	2014	2015	2016	2017	2018	2019
Placed	Quintile 1	11.2%	11.2%	12.4%	12.3%	14.4%	15.2%	16.5%	16.2%	17.0%	17.1%
	Quintile 2	18.2%	17.9%	18.5%	19.5%	20.5%	21.0%	23.4%	22.4%	22.7%	22.6%
	Quintile 3	24.8%	25.4%	25.0%	24.8%	26.1%	27.3%	28.9%	28.6%	29.9%	27.8%
	Quintile 4	31.0%	31.1%	30.8%	31.2%	30.8%	33.7%	34.9%	34.0%	34.1%	34.8%
	Quintile 5	38.7%	37.5%	39.9%	40.6%	42.6%	43.2%	43.2%	44.0%	43.9%	45.2%

J.9 Placed 18 year old applicants from Wales by WIMD2014 quintile: 14 days after A level results day

Placed 18 year old applicants: entry rate (indexed to 100 = Quintile 1)

Applicant Status WIMD2014		2010	2011	2012	2013	2014	2015	2016	2017	2018	2019
Placed	Quintile 1	100	100	100	100	100	100	100	100	100	100
	Quintile 2	162	160	149	158	143	138	142	138	134	133
	Quintile 3	221	227	201	201	182	179	175	177	176	163
	Quintile 4	277	277	248	253	214	222	212	210	201	204
	Quintile 5	346	335	320	329	296	284	262	272	258	265