Daily Clearing Analysis: WIMD2014

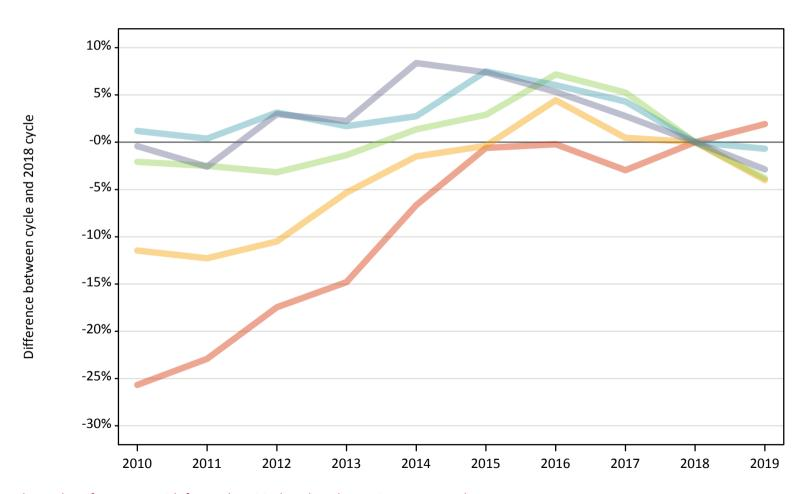


Analysis at 00:05 on Friday 30 August 2019 (15 days after A level results day)

J.1 Placed applicants from Wales by WIMD2014 quintile: 15 days after A level results day

Placed applicants: change relative to 2018 cycle totals





Note: The percentage change is not plotted in the above chart for groups with fewer than 30 placed applicants in any one cycle.

J.2 Placed applicants from Wales by WIMD2014 quintile: 15 days after A level results day

Applicant Status WIMD2014		2010	2011	2012	2013	2014	2015	2016	2017	2018	2019
Placed	Quintile 1	2,090	2,170	2,320	2,400	2,620	2,790	2,810	2,730	2,810	2,870
	Quintile 2	2,830	2,800	2,860	3,020	3,150	3,180	3,340	3,210	3,190	3,070
	Quintile 3	3,570	3,560	3,530	3,600	3,700	3,750	3,910	3,840	3,650	3,510
	Quintile 4	3,930	3,900	4,000	3,950	3,990	4,170	4,110	4,050	3,880	3,850
	Quintile 5	4,850	4,740	5,010	4,980	5,280	5,230	5,130	5,000	4,870	4,730

J.3 Placed applicants from Wales by WIMD2014 quintile: 15 days after A level results day

Placed applicants: change relative to 2018 cycle totals

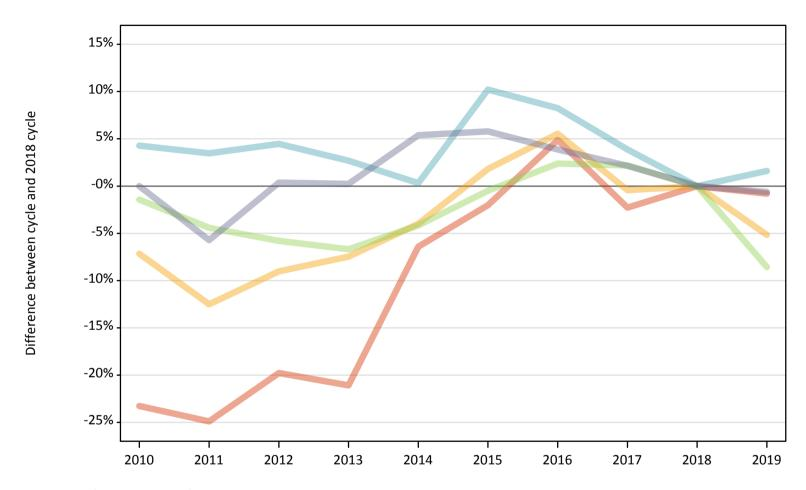
Applicant Status WIMD2014		2010	2011	2012	2013	2014	2015	2016	2017	2018	2019
Placed	Quintile 1	-26%	-23%	-17%	-15%	-7%	-1%	-0%	-3%	0%	2%
	Quintile 2	-11%	-12%	-10%	-5%	-2%	-0%	4%	0%	0%	-4%
	Quintile 3	-2%	-2%	-3%	-1%	1%	3%	7%	5%	0%	-4%
	Quintile 4	1%	0%	3%	2%	3%	7%	6%	4%	0%	-1%
	Quintile 5	-0%	-3%	3%	2%	8%	7%	5%	3%	0%	-3%

Note: The percentage change is not recorded in the above table for groups with fewer than 10 placed applicants in that cycle or in the 2018 cycle.

J.4 Placed 18 year old applicants from Wales by WIMD2014 quintile: 15 days after A level results day

Placed 18 year old applicants: change relative to 2018 cycle totals





Note: The percentage change is not plotted in the above chart for groups with fewer than 30 placed applicants in any one cycle.

J.5 Placed 18 year old applicants from Wales by WIMD2014 quintile: 15 days after A level results day

Applicant Status WIMD2014		2010	2011	2012	2013	2014	2015	2016	2017	2018	2019	
Plac	ced	Quintile 1	950	930	990	970	1,150	1,210	1,290	1,210	1,230	1,220
		Quintile 2	1,490	1,410	1,460	1,490	1,540	1,640	1,700	1,600	1,610	1,520
		Quintile 3	1,990	1,930	1,900	1,880	1,930	2,010	2,070	2,060	2,020	1,850
		Quintile 4	2,290	2,270	2,290	2,260	2,200	2,420	2,380	2,280	2,200	2,230
		Quintile 5	3,040	2,870	3,060	3,050	3,210	3,220	3,160	3,110	3,040	3,030

J.6 Placed 18 year old applicants from Wales by WIMD2014 quintile: 15 days after A level results day

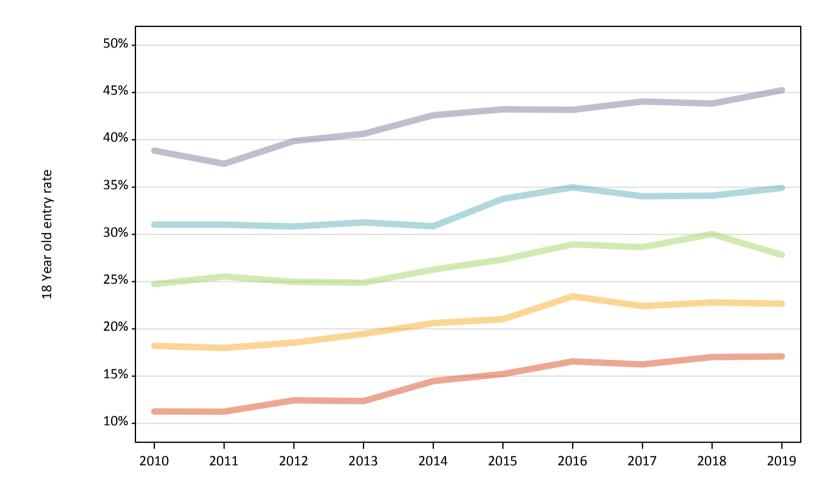
Placed 18 year old applicants: change relative to 2018 cycle totals

	Applicant Status WIMD2014		2010	2011	2012	2013	2014	2015	2016	2017	2018	2019
Placed	Quintile 1	-23%	-25%	-20%	-21%	-6%	-2%	5%	-2%	0%	-1%	
		Quintile 2	-7%	-13%	-9%	-7%	-4%	2%	6%	-0%	0%	-5%
		Quintile 3	-1%	-4%	-6%	-7%	-4%	-0%	2%	2%	0%	-9%
		Quintile 4	4%	3%	4%	3%	0%	10%	8%	4%	0%	2%
		Quintile 5	0%	-6%	0%	0%	5%	6%	4%	2%	0%	-1%

Note: The percentage change is not recorded in the above table for groups with fewer than 10 placed applicants in that cycle or in the 2018 cycle.

Placed 18 year old applicants: entry rate





J.8 Placed 18 year old applicants from Wales by WIMD2014 quintile: 15 days after A level results day

Placed 18 year old applicants: entry rate

Applicant Status WIMD2014		2010	2011	2012	2013	2014	2015	2016	2017	2018	2019
Placed	Quintile 1	11.3%	11.2%	12.4%	12.4%	14.5%	15.2%	16.5%	16.2%	17.0%	17.1%
	Quintile 2	18.2%	18.0%	18.5%	19.5%	20.6%	21.0%	23.4%	22.4%	22.8%	22.7%
	Quintile 3	24.7%	25.5%	25.0%	24.9%	26.3%	27.3%	28.9%	28.6%	30.0%	27.8%
	Quintile 4	31.0%	31.0%	30.8%	31.3%	30.9%	33.8%	35.0%	34.0%	34.1%	34.9%
	Quintile 5	38.8%	37.5%	39.9%	40.6%	42.6%	43.2%	43.2%	44.1%	43.8%	45.2%

J.9 Placed 18 year old applicants from Wales by WIMD2014 quintile: 15 days after A level results day

Placed 18 year old applicants: entry rate (indexed to 100 = Quintile 1)

Applicant Status WIMD2014		2010	2011	2012	2013	2014	2015	2016	2017	2018	2019
Placed	Quintile 1	100	100	100	100	100	100	100	100	100	100
	Quintile 2	162	160	149	157	142	138	142	138	134	133
	Quintile 3	220	227	201	201	181	180	175	176	177	163
	Quintile 4	276	276	248	253	213	222	211	210	200	204
	Quintile 5	345	333	321	329	294	284	261	271	258	265