## FIFE EXHIBITORS 2019

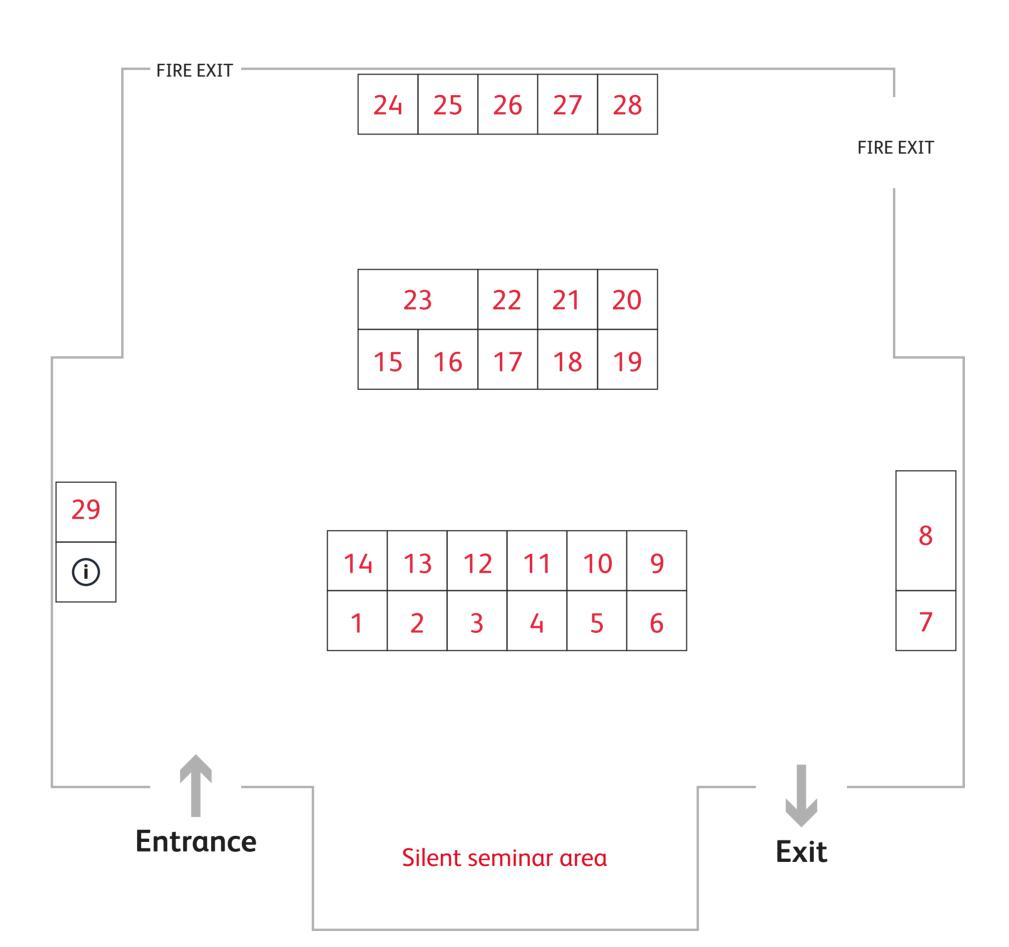
University of Aberdeen	1
Abertay University	2
Academy of Music & Sound	3
ALM College, Dundee	4
City of Glasgow College	5
University of Dundee	6
University of Edinburgh	7
Edinburgh Napier University	9
Edinburgh Napier University  Fife College	8
Fife College	8
Fife College University of Glasgow	8
Fife College University of Glasgow Glasgow Caledonian University	8 10 11
Fife College University of Glasgow Glasgow Caledonian University The Glasgow School of Art	8 10 11 12
Fife College University of Glasgow Glasgow Caledonian University The Glasgow School of Art Heriot-Watt University	8 10 11 12 13

Robert Gordon University	17
Royal Conservatoire of Scotland	18
Scotland's Rural College (SRUC)	19
University of St Andrews	20
University of Stirling	21
University of Strathclyde	22
University of the West of Scotland	23

### NON FE/HE INSTITUTIONS

British Army	24
Royal Air Force	25
Royal Navy & Royal Marines	26
SAAS	27
Skills Development Scotland	28
UCAS	29

### FIFE FLOOR PLAN






### **SEMINAR PROGRAMME**

Time	Silent seminar area
10:30 – 11:00	Applying to university through UCAS
11:00 – 11:30	Which path is right for you?
11:30 – 12:00	Applying to university through UCAS
12:00 – 12:30	Which path is right for you?
13:30 – 14:00	Applying to university through UCAS
14:00 – 14:30	Which path is right for you?
14:30 – 15:00	Applying to university through UCAS

\*Correct at the time of printing – see posters around the venue for up-to-date information







# **VISITING TOP TIPS!**

- Be prepared make the best use of your time and plan to visit the stands which are of most interest to you.
- **Study the seminar programme** and arrive five minutes before the start.
- Get all the information about the universities and courses you're interested in take information home to study at a later date.
- Ask questions, lots of questions! The exhibitors are here to help you, make the most of them.
- Most importantly **have fun!** There's a lot going on throughout the day, so get involved!

# BAG YOURSELF AN IPAD!



How to get involved...

- Take pics or a selfie at the UCAS exhibition.
- 1
- Share them on Twitter or Instagram, using #ucas2019 and tag @ucas\_online.
- +
- Watch and wait
   entries close on
  1 October 2019.

Terms and conditions apply www.ucas.com/terms



You'll soon receive updates from UCAS, such as information on:

- careers, gap years, apprenticeships, studying abroad, and going to uni
- subjects and options
- how you can meet your career aspirations





# APPRENTICESHIPS EARN WHILE YOU LEARN

Study a degree apprenticeship **Start searching now –** 


ucas.com/apprenticeships-in-scotland



# **UCAS BLOGS**

Understand uni life from real students' points of view by checking out our UCAS blogs:

www.ucas.com/connect/blogs



# DOS AND DON'TS FOR PERSONAL STATEMENTS

### DOs

- **Do** show you know your strengths and can outline your ideas clearly.
- ▶ Do be enthusiastic if you show you're interested in the course, it may help you get a place.
- **Do** expect to produce several drafts of your personal statement before being totally happy with it.
- > **Do** ask people you trust for their feedback.

### DON'Ts

- > **Don't** exaggerate if you do, you may get caught out in an interview when asked to elaborate on an interesting achievement.
- > **Don't** rely on a spellchecker, as it will not pick up everything proofread your statement as many times as possible.
- ▶ Don't leave it to the last minute your statement will seem rushed, and important information could be left out.
- **Don't** let spelling or grammatical errors spoil your statement.

#### Remember

You can write up to 4,000 characters of text to show why you'd make a great student.

FOR MORE INFORMATION, VISIT WWW.UCAS.COM/PERSONALSTATEMENT