# **Daily Clearing Analysis: WIMD2014**

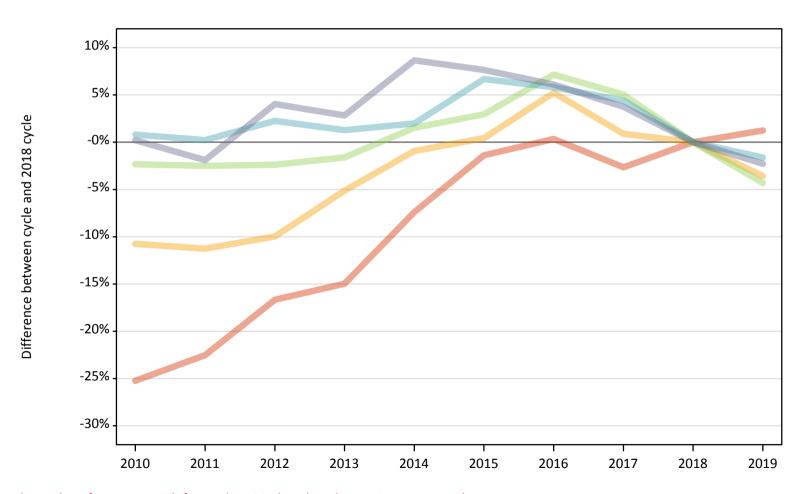


### Analysis at 00:05 on Thursday 12 September 2019 (28 days after A level results day)

J.1 Placed applicants from Wales by WIMD2014 quintile: 28 days after A level results day

Placed applicants: change relative to 2018 cycle totals





Note: The percentage change is not plotted in the above chart for groups with fewer than 30 placed applicants in any one cycle.

#### J.2 Placed applicants from Wales by WIMD2014 quintile: 28 days after A level results day

Applicant Status WIMD2014		2010	2011	2012	2013	2014	2015	2016	2017	2018	2019
Placed	Quintile 1	2,170	2,250	2,420	2,470	2,690	2,860	2,910	2,830	2,900	2,940
	Quintile 2	2,910	2,890	2,930	3,090	3,230	3,270	3,430	3,290	3,260	3,140
	Quintile 3	3,640	3,640	3,640	3,670	3,790	3,840	4,000	3,920	3,730	3,570
	Quintile 4	4,000	3,980	4,060	4,020	4,050	4,240	4,200	4,150	3,970	3,910
	Quintile 5	4,910	4,810	5,100	5,040	5,330	5,280	5,200	5,090	4,900	4,790

#### J.3 Placed applicants from Wales by WIMD2014 quintile: 28 days after A level results day

Placed applicants: change relative to 2018 cycle totals

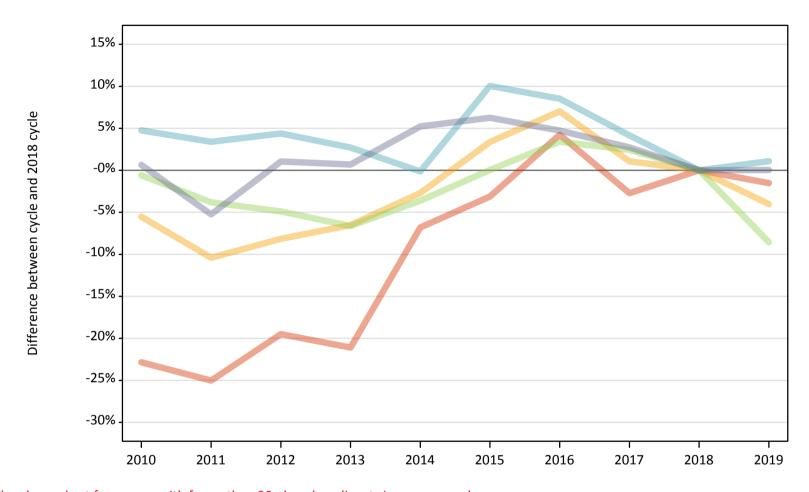
A	Applicant Status WIMD2014		2010	2011	2012	2013	2014	2015	2016	2017	2018	2019
Pl	aced	Quintile 1	-25%	-23%	-17%	-15%	-7%	-1%	0%	-3%	0%	1%
		Quintile 2	-11%	-11%	-10%	-5%	-1%	0%	5%	1%	0%	-4%
		Quintile 3	-2%	-2%	-2%	-2%	2%	3%	7%	5%	0%	-4%
		Quintile 4	1%	0%	2%	1%	2%	7%	6%	4%	0%	-2%
		Quintile 5	0%	-2%	4%	3%	9%	8%	6%	4%	0%	-2%

Note: The percentage change is not recorded in the above table for groups with fewer than 10 placed applicants in that cycle or in the 2018 cycle.

#### J.4 Placed 18 year old applicants from Wales by WIMD2014 quintile: 28 days after A level results day

Placed 18 year old applicants: change relative to 2018 cycle totals





Note: The percentage change is not plotted in the above chart for groups with fewer than 30 placed applicants in any one cycle.

#### J.5 Placed 18 year old applicants from Wales by WIMD2014 quintile: 28 days after A level results day

Applicant Status WIMD2014		2010	2011	2012	2013	2014	2015	2016	2017	2018	2019	
Pla	ced	Quintile 1	970	940	1,010	990	1,170	1,210	1,300	1,220	1,250	1,230
		Quintile 2	1,510	1,430	1,470	1,490	1,550	1,650	1,710	1,610	1,600	1,530
		Quintile 3	2,010	1,940	1,920	1,890	1,950	2,020	2,090	2,070	2,020	1,850
		Quintile 4	2,310	2,280	2,310	2,270	2,210	2,430	2,400	2,300	2,210	2,230
		Quintile 5	3,060	2,880	3,070	3,060	3,200	3,230	3,180	3,120	3,040	3,040

#### J.6 Placed 18 year old applicants from Wales by WIMD2014 quintile: 28 days after A level results day

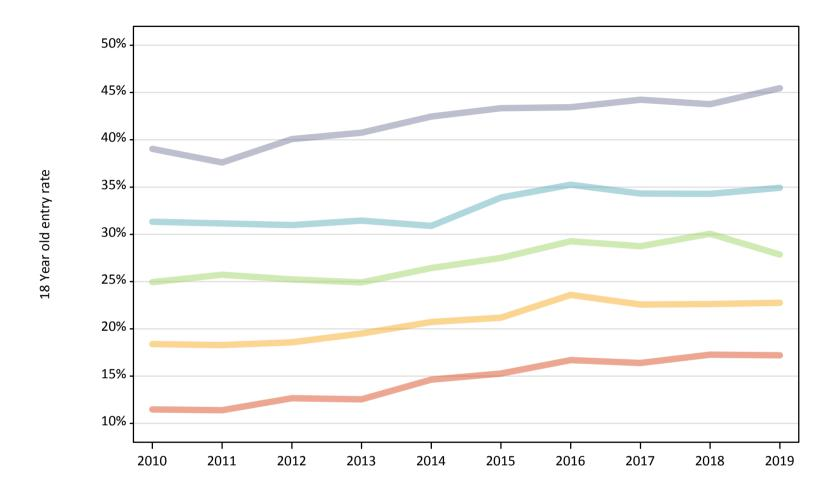
Placed 18 year old applicants: change relative to 2018 cycle totals

	Applicant Status WIMD2014		2010	2011	2012	2013	2014	2015	2016	2017	2018	2019
Placed		Quintile 1	-23%	-25%	-20%	-21%	-7%	-3%	4%	-3%	0%	-2%
		Quintile 2	-6%	-10%	-8%	-7%	-3%	3%	7%	1%	0%	-4%
		Quintile 3	-1%	-4%	-5%	-7%	-4%	0%	3%	2%	0%	-9%
		Quintile 4	5%	3%	4%	3%	-0%	10%	9%	4%	0%	1%
		Quintile 5	1%	-5%	1%	1%	5%	6%	5%	3%	0%	0%

Note: The percentage change is not recorded in the above table for groups with fewer than 10 placed applicants in that cycle or in the 2018 cycle.

Placed 18 year old applicants: entry rate





## J.8 Placed 18 year old applicants from Wales by WIMD2014 quintile: 28 days after A level results day

Placed 18 year old applicants: entry rate

Applicant Status WIMD2014		2010	2011	2012	2013	2014	2015	2016	2017	2018	2019
Placed	Quintile 1	11.5%	11.4%	12.7%	12.5%	14.6%	15.3%	16.7%	16.4%	17.3%	17.2%
	Quintile 2	18.4%	18.3%	18.6%	19.5%	20.7%	21.2%	23.6%	22.6%	22.6%	22.8%
	Quintile 3	25.0%	25.7%	25.2%	24.9%	26.4%	27.5%	29.3%	28.7%	30.1%	27.9%
	Quintile 4	31.3%	31.2%	31.0%	31.4%	30.9%	33.9%	35.3%	34.3%	34.3%	34.9%
	Quintile 5	39.0%	37.6%	40.1%	40.8%	42.5%	43.4%	43.5%	44.2%	43.8%	45.5%

## J.9 Placed 18 year old applicants from Wales by WIMD2014 quintile: 28 days after A level results day

Placed 18 year old applicants: entry rate (indexed to 100 = Quintile 1)

Applicant Status WIMD2014		2010	2011	2012	2013	2014	2015	2016	2017	2018	2019
Placed	Quintile 1	100	100	100	100	100	100	100	100	100	100
	Quintile 2	160	161	147	156	142	139	141	138	131	132
	Quintile 3	217	226	199	199	181	180	175	175	174	162
	Quintile 4	273	274	245	251	211	222	211	209	199	203
	Quintile 5	340	330	316	325	290	284	260	270	254	264